Original Paper

Determinants Influencing the Adoption of Internet Health Care Technology Among Chinese Health Care Professionals: Extension of the Value-Based Adoption Model With Burnout Theory

Dongsheng Bian^{1,2*}, MD; Yuyin Xiao^{1*}, MPH; Keyu Song¹, MPH; Minye Dong¹, PhD; Li Li³, PhD; Ross Millar⁴, PhD; Chenshu Shi⁵, MSc; Guohong Li^{1,3}, PhD

¹School of Public Health, Shanghai Jiao Tong University School of Medicine, Shanghai, China

²Department of Clinical Nutrition, Ruijin Hospital, Shanghai Jiao Tong University School of Medicine, Shanghai, China

³China Hospital Development Institute, Shanghai Jiao Tong University, Shanghai, China

⁴Health Services Management Centre, University of Birmingham, Birmingham, United Kingdom

⁵Center for Health Technology Assessment, China Hospital Development Institute, Shanghai Jiao Tong University, Shanghai, China

*these authors contributed equally

Corresponding Author:

Guohong Li, PhD School of Public Health Shanghai Jiao Tong University School of Medicine 227 South Chong Qing Road Shanghai, 200025 China Phone: 86 21 63846590 Email: guohongli@sjtu.edu.cn

Abstract

Background: The global COVID-19 pandemic has been widely regarded as a catalyst for adopting internet health care technology (IHT) in China. IHT consists of new health care technologies that are shaping health services and medical consultations. Health care professionals play a substantial role in the adoption of any IHT, but the consequences of doing so can often be challenging, particularly when employee burnout is prevalent. Few studies have explored whether employee burnout influences the adoption intention of IHT in health care professionals.

Objective: This study aims to explain the determinants influencing the adoption of IHT from the perspective of health care professionals. To do so, the study extends the value-based adoption model (VAM) with consideration for employee burnout as a determining factor.

Methods: A cross-sectional web-based survey using a sample of 12,031 health care professionals selected through multistage cluster sampling from 3 provinces in mainland China was conducted. The hypotheses of our research model were developed based on the VAM and employee burnout theory. Structural equation modeling was then used to test the research hypotheses.

Results: The results indicate that perceived usefulness, perceived enjoyment, and perceived complexity positively correlate with perceived value (β =.131, P=.01; β =.638, P<.001; β =.198, P<.001, respectively). Perceived value had a positive direct effect on adoption intention (β =.725, P<.001), perceived risk negatively correlated with perceived value (β =-.083, P<.001), and perceived value negatively correlated with employee burnout (β =-.308, P<.001). In addition, employee burnout was negatively related to adoption intention (β =-.170, P<.001) and mediated the relationship between perceived value and adoption intention (β =.052, P<.001).

Conclusions: Perceived value, perceived enjoyment, and employee burnout were the most important determinants of IHT adoption intention by health care professionals. In addition, while employee burnout was negatively related to adoption intention, perceived value inhibited employee burnout. Therefore, this study finds that it is necessary to develop strategies to improve the perceived value and reduce employee burnout, which will benefit the promotion of the adoption intention of IHT in health care professionals. This study supports the use of the VAM and employee burnout in explaining health care professionals' adoption intention regarding IHT.

KEYWORDS

internet health care technology; value-based adoption model; employee burnout; China; health care; health care workers; internet; technology; cross-sectional study; burnout; internet hospitals

Introduction

During the past several years, the Chinese government has been committed to promoting the use of the internet to provide health care services. Internet health care has experienced several major development phases with the help of the "internet plus" national policy in 2015 [1]. The COVID-19 pandemic brought in a second phase by rapidly catapulting telemedicine into the forefront of health care delivery [2]. These measures have been promoted in optimizing the allocation of medical resources, alleviating the high cost of medical treatment, and promoting the independence and well-being of society. Internet hospitals are a new health care service facilitated by technology. Unlike traditional health services, such hospitals rely on the development of emerging technologies, including cloud computing, big data, and artificial intelligence [3]. These hospitals provide web-based diagnosis and treatment, web-based drug purchase, disease management, and other health care services. A raft of research has been undertaken regarding such developments, with patients' attitudes and perceptions of internet health care well documented [4-6]. However, as providers of medical services, health care professionals' understanding and attitudes toward internet technology have been underexplored.

Internet health care technology (IHT) is defined as "a form of new healthcare technologies in terms of professional health services and medical consultations" [7,8]. It represents "noncontact medicine" where instead of meeting in person, health care professionals and patients can exchange information on the internet through text, pictures, voice, and other means. IHT has developed rapidly in recent years with multiple modes of applications, such as telemedicine, teleconsultation, telerehabilitation, internet health care, digital health care, eHealth, and Internet of Medical Things [9-13]. The benefits of IHT include the promotion of resource optimization, the improvement of medical hardware and software, the humanization of medical service models, the proximity of medical costs, and the improvement of the efficiency and accuracy of doctors' diagnoses. Besides, the IHT represents services provided by health care professionals in general, including doctors, nurses, pharmacists, and others [14].

A growing number of Chinese health care professionals are providing internet health care services via internet hospitals; among them, the majority are full-time employees of Chinese public hospitals [15]. It has been documented how the constant switch between online and offline channels has led to problems with increased workload [16]. For health care professionals, IHT requires them to learn and update new and additional technologies and practices. In addition, employee burnout (BUR) is a prevalent issue, with patients of burned-out health care professionals experiencing more errors and having lower satisfaction with their care [17,18]. Attention to such an area has great importance particularly as physician burnout,

https://www.jmir.org/2023/1/e37671

characterized by emotional exhaustion or depersonalization, is such a widespread issue [19]. Wen et al [20] reported that 76.9% of Chinese physicians reported burnout symptoms. The COVID-19 pandemic has added new social and job-related factors that increase the risk of burnout in health care professionals worldwide [21-24]. Otherwise, Shah et al [25] found that although teledermatology has become more prevalent as a result of the pandemic, 37% of physicians reported teledermatology as a contributor to their professional burnout. Gardner et al [26] reported that health information technology-related stress in physicians is common and associated with burnout symptoms. Bambe [27] found that increased use of technology could also lead to BUR. Shanafelt et al [28] reported that physicians who used electronic health records or computerized physician entry had higher rates of burnout. Kroth et al [29] showed that data entry requirements, inefficiently designed user interfaces, and information overload brought on by technology were associated with physician stress.

A variety of factors are associated with the adoption of new technology (see Multimedia Appendix 1 [7,8,14,30-78] for more details about literature review and hypotheses development). Further research is needed to determine if the development of IHT can improve health care services or if it will simply increase workloads and even aggravate burnout. Few studies have explored factors affecting the willingness to use IHT from the perspective of health care professionals, considering the impact of BUR. To achieve this goal, a measurement instrument based on the unified theory of the value-based adoption model (VAM) and BUR was used. The interrelationships between the BUR and adoption intention (AI) are investigated with the view to providing an enhanced understanding of factors that may influence the willingness to accept IHT from the perspective of health care professionals.

Methods

Development of the Study Questionnaire

A survey questionnaire was developed for this study. The questionnaires contained a sociodemographic section (age, sex, education background, and professional title), BUR, and the VAM model (see Multimedia Appendix 1 for more details about literature review and hypotheses development).

VAM Model

A survey questionnaire informed by the VAM was developed. This model seeks to measure the perceived usefulness (PU), perceived enjoyment (PE), perceived complexity (PC), perceived risk (PR), perceived value (PV), and AI of particular innovations. To ensure content validity, all items were adapted from previous research, and the wording was modified to fit internet health care services. All items of the VAM component of the model were covered by 16 questions. The questionnaire items were measured with a 5-point Likert scale ranging from

"strongly disagree" (1) to "strongly agree" (5). Further details of the questionnaire are provided in Textbox 1. The items in the questionnaire were tested for multicollinearity, and the results showed that there was no multicollinearity (Table S1 in Multimedia Appendix 1).

Textbox 1. Measurement items of the constructs.

Perceived usefulness

- I think it is convenient to use the internet health care technology (IHT) anywhere and anytime to help me serve patients.
- I think IHT can support me to serve more patients from other regions.
- I think IHT can support me in obtaining basic information about my patients in advance so that I can better respond to their health requirements.

Perceived enjoyment

- I believe that the use of internet health care is effective in maintaining and improving the well-being of patients.
- I believe that the use of IHT will increase my reputation and satisfaction from patients.

Perceived complexity

- I think it requires cumbersome registration, real name verifications, and login processes to obtain permission to use IHT.
- I think that there are more complex procedures and processes required to provide web-based IHT than traditional offline services.
- I think getting into the interface is a challenge when using IHT.

Perceived risk

- I am worried that the use of IHT without the opportunity to interview patients will increase health care risks and exacerbate doctor-patient disputes.
- I am concerned about the security of my personal information, passwords, consultation records, and other information being stolen when using IHT.
- I am worried that using IHT would consume too much time and increase my workload.

Perceived value

- I think there are more benefits to using IHT than the effort expended on it.
- I think there are more benefits to be gained from using IHT than risks that may be encountered.

Adoption intention

- I will try to use or continue to use IHT.
- I would like to recommend IHT to those who require it.
- In the future, I will use IHT frequently.

Employee Burnout

Burnout among health care professionals was measured by the Maslach Burnout Inventory-General Survey (MBI-GS) [30]. The MBI-GS consists of 15 items over 3 metrics: emotional exhaustion, cynicism, and reduced professional efficacy. The items are scored on a Likert scale from "never" (0) to "every day" (7). The MBI-GS does not compute a total score for burnout to reflect the burnout state. The higher the scores on the 3 metrics, the higher the level of burnout indicated. The Chinese version of the MBI-GS, developed by Li [79], also has good validity and reliability, obtaining a Cronbach α of .920. In addition, the factor loadings of the measured items were higher than 0.72, indicating a reasonable construct validity of the scale.

The preliminary design of the questionnaire was reviewed by experts familiar with the research topic to ensure that the questions successfully captured the topic and did not contain common errors, such as leading, confusing, or double-barreled questions. Prior to the survey, a pilot study was conducted among 20 health care professionals to ensure that there were no problems in reading the frame information and understanding and answering the questions. All participants said that the frames were easy to understand, and the length of the questionnaire was appropriate.

Participants

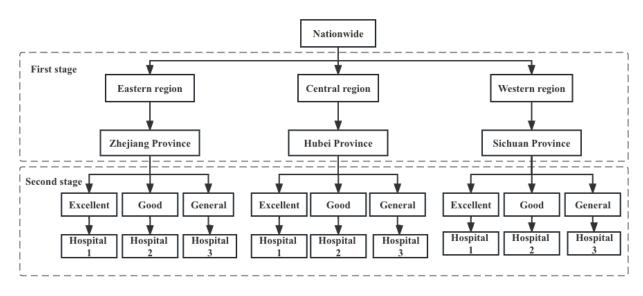
This study was conducted using a multistage sampling method to ensure that the sample was representative. In the first stage, a stratified random sampling method was used to divide the 23 provinces and 5 autonomous regions of China according to geographical region (eastern, central, and western regions) and economic development, with 1 provincial administrative region randomly selected. In the second stage, 1 tertiary public hospital was randomly selected as a sample hospital within each rank of the provincial administrative regions according to the performance appraisal of tertiary public hospitals in 2019 (excellent, good, and general). The 3 representative hospitals were located in each of the provinces. All hospitals' health care

professionals were included, excluding workers not involved in health care, such as administration and logistics workers. The health care professionals were involved in clinician, nursing, public health, medical technology, pharmacy, etc. The sampling method is illustrated in Figure 1.

The questionnaire was accompanied by detailed instructions and informed consent. All questions were required to be

Figure 1. The sampling method of this study.

completed before submission. In addition, the same IP could only be filled once to combat duplicate completion. We also set a time restriction on completing the questionnaire. All questionnaires that were answered in less than 1 minute were also excluded. Moreover, the same questions with the same answers for consecutive questions were excluded. Finally, 12,031 valid questionnaires were obtained.



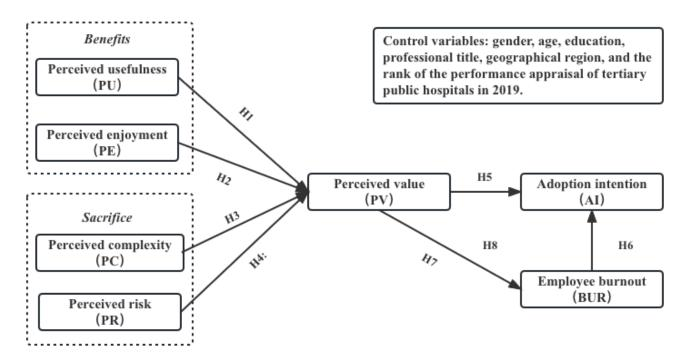
Ethics Approval

This study received ethical approval from the Ethics Committee of the School of Public Health, Shanghai Jiao Tong University School of Medicine, China (SJUPN-202008).

Hypotheses Development and Control Variable

This study proposes 8 research hypotheses based on the VAM model and burnout theory (Figure 2).

Figure 2. Theoretical model: research framework combining value-based adoption model and employee burnout to predict the adoption of internet health care technology from the perspective of health care professionals. H: hypothesis.



- H1: Perceived usefulness is positively related to perceived value.
- H2: Perceived enjoyment is positively related to perceived value.
- H3: Perceived technicality is negatively related to perceived value.
- H4: Perceived risk is negatively related to perceived value.
- H5: Perceived value is positively related to adoption intention.
- H6: Employee burnout is negatively related to adoption intention.
- H7: Perceived value is negatively related to employee burnout.
- H8. Employee burnout mediates the relationship between perceived value and adoption intention (see Multimedia Appendix 1 for more details about literature review and hypotheses development).

Adding control variables will increase the explanatory power of this work [80]. Thus, we include the control variables of gender, age, education, professional title, geographical region, and the rank of the performance appraisal of tertiary public hospitals in 2019.

Statistical Analysis

Descriptive analysis was performed to summarize participants' sociodemographic characteristics after the data were exported

to SPSS (version 23.0; IBM Corp). The extent of relationships among variables were evaluated by structural equation modeling using SPSS Amos version 23. Cronbach α was used to check the reliability and the verification standard was α >.7. Confirmatory factor analysis was used to discuss the structural validity and internal consistency of each construct; the average variance extracted (AVE) values were used to measure the correlation between different structures [81,82]. All hypotheses from the studies were also tested. Assumptions of multivariate normality, multicollinearity, sample size appropriateness, and positive definiteness were then checked.

Results

Demographic Characteristics

In this study, 9453 (78.6%) respondents were female, 2792 were clinicians, 5200 (43.2%) respondents were between the ages of 30-39 years, 8537 (71%) respondents had received a college education, and half of the respondents were from eastern China. Table 1 provides further details. We also found that 6055 (50.3%) health care professionals came from the eastern coastal provinces in this survey. This may be related to the economically developed and abundant health care resources in the eastern part of China.



Table 1. Demographics of respondents.

Characteristic	Respondents, n (%)
Gender	
Male	2578 (21.4)
Female	9453 (78.6)
Age (years)	
<30	4330 (36.0)
30-39	5200 (43.2)
40-49	1717 (14.3)
≥50	784 (6.5)
Professional background	
Clinician	2792 (23.2)
Nurse	7220 (60.0)
Public health	47 (0.4)
Medical technician	1472 (12.2)
Pharmacist	500 (4.2)
Education level	
Doctoral degree	559 (4.6)
Master's degree	1554 (12.9)
Bachelor's degree	8537 (71.0)
High school graduate	1267 (10.5)
Less than high school	114 (0.9)
Location	
West region	2263 (18.8)
Central region	3713 (30.9)
East region	6055 (50.3)
Professional title	
Senior	445 (3.7)
Vice senior	1047 (8.7)
Intermediate	3988 (33.1)
Junior	5666 (47.1)
None	885 (7.4)
Performance	
Excellent	4846 (40.3)
Good	5526 (45.9)
General	1659 (13.8)

Reliability and Validity Test

A confirmatory factor analysis was performed to test the measurement equation, including reliability and validity tests. As presented in Table 2, the reliability and convergent validity of items and constructs are assessed using Cronbach α , composite reliability, and AVE. Constructs with Cronbach α and composite reliability value >0.7 and AVE>0.5 are considered acceptable. Convergent validity is established by evaluating composite reliability and AVE. Accordingly, all

constructs demonstrate an acceptable level of reliability and validity. Item loadings range from 0.716 to 0.916 and are all significant at the .01 level. Composite reliabilities range from 0.838 to 0.925, and AVE ranges from 0.642 to 0.806. Combined, these indices indicate a high degree of convergent validity. Cronbach α coefficients range from 0.843 to 0.926, which suggest a high level of reliability.

The discriminant validity was conducted to evaluate the range to which a provided study latent variable is distinct from others. Hence, when the average variance extracted of an individual

XSL•FO RenderX

latent construct is higher than the multiple squared correlations of that construct with other constructs, the discriminant validity will be at an acceptable level. The discriminant validity was tested using the Fornell-Larcker criterion. The square roots of the corresponding AVE are on the diagonal, where each construct's AVE is higher than its highest correlation with any other construct. The results are shown in Table 3. Fit measures of the structural model are presented in Table 4. The values of goodness-of-fit index, adjusted goodness-of-fit index, comparative fit index, and normed fit index are greater than 0.90. The fit indices of the study models are all higher than the normal average acceptance level, which indicates a good fit of the study models to the collected data.

Table 2. Reliability and validity.

Constructs and items	Standard loading	Cronbach α	Mean (SD)	AVE ^a	CR ^b
PU ^c		.897		0.743	0.897
PU1	0.817		3.799 (0.765)		
PU2	0.879		3.915 (0.703)		
PU3	0.896		3.896 (0.698)		
PE ^d		.876		0.780	0.876
PE1	0.907		3.913 (0.685)		
PE2	0.861		3.849 (0.724)		
PC ^e		.838		0.643	0.843
PC1	0.718		3.449 (0.910)		
PC2	0.858		3.258 (0.933)		
PC3	0.819		3.080 (0.925)		
PR ^f		.842		0.642	0.843
PR1	0.835		3.526 (0.857)		
PR2	0.805		3.521 (0.862)		
PR3	0.767		3.258 (0.930)		
PV ^g		.854		0.746	0.854
PV1	0.851		3.549 (0.768)		
PV2	0.877		3.565 (0.759)		
AI ^h		.925		0.806	0.926
AI1	0.878		3.874 (0.649)		
AI2	0.916		3.933 (0.656)		
AI3	0.900		3.894 (0.686)		

^aAVE: average variance extracted.

^bCR: composite reliability.

^cPU: perceived usefulness.

^dPE: perceived enjoyment.

^ePC: perceived complexity.

^fPR: perceived risk.

^gPV: perceived value.

^hAI: adoption intention.



Table 3. Discriminant validity.

	PU ^a	PE ^b	PC ^c	PR ^d	PV ^e	AI ^f
PU	0.862	N/A ^g	N/A	N/A	N/A	N/A
PE	0.848	0.883	N/A	N/A	N/A	N/A
PC	0.065	0.099	0.802	N/A	N/A	N/A
PR	-0.043	-0.029	0.617	0.801	N/A	N/A
PV	0.569	0.589	0.196	0.049	0.864	N/A
AI	0.692	0.704	0.074	-0.019	0.618	0.898

^aPU: perceived usefulness.

^bPE: perceived enjoyment.

^cPC: perceived complexity.

^dPR: perceived risk.

^ePV: perceived value.

^fAI: adoption intention.

^gN/A: not applicable.

Table 4. Model fit indices.

Index	Model value	Recommended value	Acceptance	
RMSEA ^a	0.065	<0.05 good fit and <0.10 reasonable fit	Reasonable	
GFI ^b	0.928	Above 0.9	Good	
AGFI ^c	0.902	Above 0.9	Good	
TLI ^d	0.922	Above 0.9	Good	
CFI ^e	0.937	Above 0.9	Good	
NFI ^f	0.936	Above 0.9	Good	

^aRMSEA: root mean square error of approximation.

^bGFI: goodness-of-fit index.

^cAGFI: adjusted goodness-of-fit index.

^dTLI: Tucker-Lewis index.

^eCFI: comparative fit index.

^fNFI: normed fit index.

Structural Model Testing

Figure 3 shows that all 7 (H1-H8) research hypotheses are supported. Table 5 indicates the total, direct, and indirect effect of the model variables on attitude toward the AI. PE had the strongest positive relationship with PV (β =.638, P<.001). PU had a moderate positive relationship with PV (β =.131, P=.01). Furthermore, PR had a slightly negative direct relationship with

PV (β =-.083, P<.001). Surprisingly, PC had a moderately positive relationship with PV (β =.198, P<.001). PV had a negative relationship with BUR (β =-.308, P<.001), BUR had a negative effect on AI (β =-.170, P<.001), and PV had a positive direct effect on AI (β =.725, P<.001). In addition, PV had an indirect effect on AI, and the effects were mediated by BUR (β =.052, P<.001).



Figure 3. Results of the final research model. H: hypothesis.

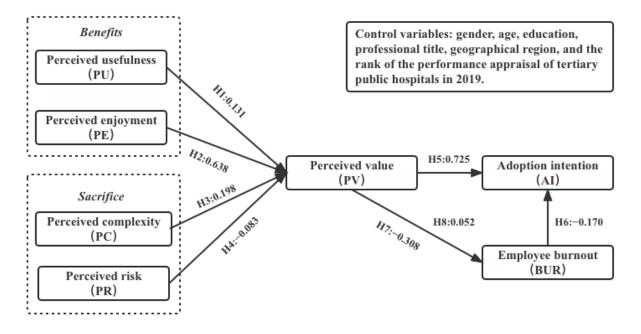


 Table 5. Path decomposition of effects in structural equation modeling.

	Direct effect	P value	Indirect effect	P value	Total effect	P value
PU ^a →PV ^b	0.131	.01	N/A ^c	N/A	0.131	.01
$PE^d \rightarrow PV$	0.638	<.001	N/A	N/A	0.638	<.001
PC ^e →PV	0.198	<.001	N/A	N/A	0.198	<.001
$PR^{f}\!\!\rightarrow\!\!PV$	-0.083	<.001	N/A	N/A	-0.083	<.001
PV→BUR ^g	-0.308	<.001	N/A	N/A	-0.308	<.001
$\text{BUR}{\rightarrow}\text{AI}^h$	-0.170	<.001	N/A	N/A	-0.170	<.001
PV→AI	0.725	<.001	0.052	<.001	0.778	<.001

^aPU: perceived usefulness.

^bPV: perceived value.

^cN/A: not applicable.

^dPE: perceived enjoyment.

^ePC: perceived complexity.

^tPR: perceived risk.

^gBUR: employee burnout

^hAI: adoption intention.

Discussion

Principal Findings

China is now facing an aging population, which has resulted in an expansion of the chronic disease patient population and has substantially increased the demand for health care resources. However, the "siphon effect" of high-quality public hospitals and the inappropriate allocation of health care resources have led to a growing problem of "difficult and expensive access to health care," as well as a serious imbalance between supply and demand for health care services. In this context, the integration

```
https://www.jmir.org/2023/1/e37671
```

RenderX

of information technology and health care has accelerated, and the internet health care service model has emerged to satisfy the public demand for life cycle health care services. In addition, the COVID-19 pandemic has created significant development opportunities for internet hospitals since 2020. Based on the need for pandemic prevention and control in China, the National Health Commission, the National Health Insurance Bureau, and other health departments have established a series of policies to vigorously promote the development of internet hospitals [83-85]. Engaging more health care professionals in internet health care is necessary to realize the healthy and sustainable development of internet hospitals. However, Lo et al [86] found

that the overall prevalence of burnout symptoms among doctors in China ranged from 66.5% to 87.8%, with young doctors and doctors working in tertiary hospitals being more at risk of burnout. The deterioration of the doctor-patient relationship has become a major problem in China's health care system, with one-third of doctors experiencing conflict and thousands being injured [87]. Burnout for health care professionals may influence their engagement in internet health care. This study first integrates VAM and burnout theory to explain the AI toward IHT. The 2 perspectives are then used to propose a research model for exploring the adoption of mobile health care services in a complementary manner. The primary findings are summarized as follows.

First, the results indicate that PU and PE have a strongly positive effect on PV. Moreover, PE has a much greater influence on PV than PU (β =.638 vs .131). PV has a strongly positive direct effect on AI toward IHT, and the findings are consistent with the work of Wu et al [31]. Most prior research focused on the factors of perceived ease of use, PU, and social support value, which could facilitate individuals' IHT adoption [88]. In this study, PE was found to be particularly important in encouraging PV. The reason behind this may be due to health care professionals being more concerned with improving the doctor-patient relationship and increasing satisfaction and reputation among patients than facilitating service to patients [80]. This further reflects the tension between doctors and patients in China. Therefore, it would be useful for IHT providers to offer more practical benefits in order to attract more health care professionals and retain existing ones, including "reputation rewards," "answer rating," and other incentives, to help health care professionals build their reputation and customer satisfaction, which also contributes to enhancing the reputation of internet hospitals [32,80,89].

Second, according to our findings, PR can inhibit health care professionals' AI. The PRs in this study included privacy risks concerning personal information, passwords, consultation records, and other information used in IHT. Other studies showed that privacy risk is an important factor in the decline of willingness to use IHT, and Guo et al [90] and Zhang et al [91] concluded that privacy risk could affect AI toward IHT. Although prior research has examined the factors that can inhibit individuals' IHT adoption, most research focuses on the factors of privacy risk, performance risk, and legal concerns [33,90,91], ignoring workload and doctor-patient dispute problems. This study extends the results of prior studies by demonstrating that workload and doctor-patient disputes are significant inhibitors of IHT AIs. Hence, IHT providers should improve the overall quality and use security protection mechanisms to ensure the security of users' private information [33]. Meanwhile, an appointment model can be adopted to reduce the workload and improve the adoption enthusiasm of health care professionals.

To our surprise, we found that PC positively affects PV (β =.198). In general, PC has a negative influence on PV. Currently, the recent health care environment is involved in a major shift in internet technology updates, with increasing technological complexity and the management of more patients with fewer resources, thus health care practitioners are faced with higher requirements [92]. Within the technological context,

https://www.jmir.org/2023/1/e37671

complexity explains how the new technology is perceived in terms of its use and comprehension by the users. In Malaysia, Ahmadi et al [93] surveyed the experts' adoption of a hospital information system within public hospitals. They found that PC of hospital information system innovation leads to resistance due to the lack of skills and knowledge. However, we found that PC positively affects PV. In Saudi Arabia, Alamri [94] investigated students' adoption of massive open online courses (MOOC) during the COVID-19 pandemic. They found PC was positively connected with perceived ease of use and PU. They thought that if the MOOC systems were able to satisfy students' research needs, notwithstanding the PC, they will also consider the MOOC system to be helpful during the COVID-19 pandemic. Complicated operations in health care work are designed to provide greater protection for the privacy of doctors and patients and safeguard the security of their accounts, such as registration, name verification, and log-in processes. In addition, individuals are often more technologically literate than their peers 10 years ago and can easily adapt to modern mobile health services [34]. Moreover, 9530 (79.2%) health care professionals in this study were younger than 40 years, which is similar to the percentage reported in the China Health Statistics Yearbook 2020. These health care professionals are more likely to adopt IHT. The younger generations of health care professionals are more accepting of the newest internet technologies. This also may be due to health care professionals considering the value gained from internet health care as greater than the effort expended. Even so, IHT providers should improve service quality and simplify processes for health care professionals to enhance adoption.

Third, this study confirmed that BUR is negatively related to AI (β =-.170), the result is consistent with the findings of other studies. Gardner et al [26] reported that 70% of clinicians experienced health information technology-related stress. Physicians reporting moderately high or excessive time spent on electronic health records at home were 1.9 times more likely to experience burnout [90]. A qualitative study found that electronic consultations shifted some burden of specialty work to primary care clinicians. Electronic consultations can contribute to burnout through increased administrative burden and changing workflow for providers, especially in the immediate term [26,95]. In addition, we found that the PV inhibits BUR (β =-.308). PV also has indirect effects on AI, and the effects are mediated by BUR (β =.052). Hartzband et al [96] reported that autonomy, competence, and relatedness supported the restoration of intrinsic motivation and the reversal of burnout in health care professionals. Moreover, they deemed that doctors wanted to give patients the time and support they needed and wanted the system to value and recognize their efforts to provide this kind of health care. This perspective is consistent with the findings of our study. Furthermore, the tense doctor-patient relationship in China has resulted in low patient respect for health care professionals, resulting in burnout [97]. Nevertheless, the original motive that drives a doctor to endure hardship is to relieve the suffering of patients. Hence, the potential strategies for managing burnout in Chinese health care professionals should consider promoting the medical humanities and restoring moral respect for doctors [86]. IHT providers must also undertake measures to increase the PV of health care

XSL•FO RenderX

professionals so that they feel that the benefits of engagement in internet health care outweigh their efforts.

Limitations

This study has several limitations. First, the data we collected were obtained from the health care professionals of tertiary public hospitals in China. From a perspective of data integrity, data from health care professionals in primary hospitals should also be included. Second, this study focused on the facilitators and the inhibitors of AI in health care professionals. There are other potential factors that may influence AI that should be explored in future research. Third, we did not analyze the internet technology, such as application scenarios and the functionality of use, only the AI to use the technology. Fourth, the ratio of doctors-nurses among the health care professionals surveyed in this research was 1:2.59, which may deviate from the actual situation. Therefore, the ratio of doctors to nurses to medical technicians should be fully considered in future studies. Fifth, it was found that burnout has a negative effect on the AI of IHT. It is hoped that further research will reveal the mechanisms to explain the negative relationship between burnout and AI of IHT.

Conclusions

This research aimed to determine the key factors influencing the AI of IHT among health care professionals based on the VAM and BUR theory. The results indicated that PU, PC, and PE positively correlated with AI via PV. In contrast, PR negatively correlated with PV, and PV negatively correlated with BUR. BUR mediated the relationship between PV and AI. These findings provide valuable information to internet health care service system designers, governments, investors, and hospital administrators to promote the use of this technology by health care professionals.

Acknowledgments

The authors thank all respondents for voluntarily participating in the survey. This study was supported by National Natural Science Foundation of China (72293585, 72074147).

Conflicts of Interest

None declared.

Multimedia Appendix 1

Literature review and hypotheses development. [DOCX File , 36 KB-Multimedia Appendix 1]

References

- 1. Opinion on actively pushing forward the development of "Internet Plus" action. The State Council of the People's Republic of China. 2015. URL: <u>http://www.gov.cn/zhengce/content/2015-07/04/content_10002.htm</u> [accessed 2023-01-25]
- Strengthening the consultation service of Internet diagnosis and treatment in epidemic prevention and control. National Health Commission of the People's Republic of China. 2020. URL: <u>http://www.nhc.gov.cn/xcs/fkdt/202002/</u> <u>32c3e98988894fa18280e4543d2710c7.shtml</u> [accessed 2023-01-25]
- 3. Zhi L, Yin P, Ren J, Wei G, Zhou J, Wu J, et al. Running an internet hospital in China: perspective based on a case study. J Med Internet Res 2021 Sep 16;23(9):e18307 [FREE Full text] [doi: 10.2196/18307] [Medline: 34342267]
- Yousef CC, Salgado TM, Farooq A, Burnett K, McClelland LE, Abu Esba LC, et al. Health care providers' acceptance of a personal health record: cross-sectional study. J Med Internet Res 2021 Oct 21;23(10):e31582 [FREE Full text] [doi: 10.2196/31582] [Medline: <u>34569943</u>]
- Su YY, Huang ST, Wu YH, Chen CM. Factors affecting patients' acceptance of and satisfaction with cloud-based telehealth for chronic disease management: a case study in the workplace. Appl Clin Inform 2020 Mar;11(2):286-294 [FREE Full text] [doi: 10.1055/s-0040-1708838] [Medline: 32294772]
- Abdool S, Abdallah S, Akhlaq S, Razzak HA. User acceptance level of and attitudes towards telemedicine in the United Arab Emirates: a quantitative study. Sultan Qaboos Univ Med J 2021;21(2):e203-e209 [FREE Full text] [doi: 10.18295/squmj.2021.21.02.008] [Medline: 34221467]
- Xu X, Cai Y, Wu S, Guo J, Yang L, Lan J, et al. Assessment of internet hospitals in China during the COVID-19 pandemic: national cross-sectional data analysis study. J Med Internet Res 2021;23(1):e21825 [FREE Full text] [doi: 10.2196/21825] [Medline: 33417586]
- 8. Xie X, Zhou W, Lin L, Fan S, Lin F, Wang L, et al. Internet hospitals in China: cross-sectional survey. J Med Internet Res 2017;19(7):e239 [FREE Full text] [doi: 10.2196/jmir.7854] [Medline: 28676472]
- Han Y, Lie RK, Guo R. The internet hospital as a telehealth model in China: systematic search and content analysis. J Med Internet Res 2020;22(7):e17995 [FREE Full text] [doi: 10.2196/17995] [Medline: 32723721]
- 10. Tuckson RV, Edmunds M, Hodgkins ML. Telehealth. N Engl J Med 2017;377(16):1585-1592. [doi: 10.1056/nejmsr1503323]
- Cabrera IA, Pike TC, McKittrick JM, Meyers MA, Rao RR, Lin AY. Digital healthcare technologies: modern tools to transform prosthetic care. Expert Rev Med Devices 2021;18(suppl 1):129-144. [doi: <u>10.1080/17434440.2021.1991309</u>] [Medline: <u>34644232</u>]

- 12. Wetzlmair LC, O'Carroll V, O'Malley AS, Murray S. Teleconsultation in health and social care professions education: a systematic review. Clin Teach 2022;19(5):e13519 [FREE Full text] [doi: 10.1111/tct.13519] [Medline: 35898157]
- Seron P, Oliveros MJ, Gutierrez-Arias R, Fuentes-Aspe R, Torres-Castro RC, Merino-Osorio C, et al. Effectiveness of telerehabilitation in physical therapy: a rapid overview. Phys Ther 2021;101(6):pzab053 [FREE Full text] [doi: 10.1093/ptj/pzab053] [Medline: 33561280]
- 14. Garavand A, Aslani N, Nadri H, Abedini S, Dehghan S. Acceptance of telemedicine technology among physicians: a systematic review. Inform Med Unlocked 2022;30:100943. [doi: 10.1016/j.imu.2022.100943]
- 15. Xu D, Zhan J, Cheng T, Fu H, Yip W. Understanding online dual practice of public hospital doctors in China: a mixed-methods study. Health Policy Plan 2022;37(4):440-451. [doi: <u>10.1093/heapol/czac017</u>] [Medline: <u>35266518</u>]
- Baines R, Tredinnick-Rowe J, Jones R, Chatterjee A. Barriers and enablers in implementing electronic consultations in primary care: scoping review. J Med Internet Res 2020;22(11):e19375 [FREE Full text] [doi: 10.2196/19375] [Medline: 33035177]
- 17. Wu DTY, Xu C, Kim A, Bindhu S, Mah KE, Eckman MH. A scoping review of health information technology in clinician burnout. Appl Clin Inform 2021;12(3):597-620. [doi: 10.1055/s-0041-1731399] [Medline: 34233369]
- 18. Rothenberger DA. Physician burnout and well-being: a systematic review and framework for action. Dis Colon Rectum 2017;60(6):567-576. [doi: 10.1097/DCR.0000000000844] [Medline: 28481850]
- West CP, Dyrbye LN, Sinsky C, Trockel M, Tutty M, Nedelec L, et al. Resilience and burnout among physicians and the general US working population. JAMA Netw Open 2020 Jul 01;3(7):e209385 [FREE Full text] [doi: 10.1001/jamanetworkopen.2020.9385] [Medline: 32614425]
- 20. Wen J, Cheng Y, Hu X, Yuan P, Hao T, Shi Y. Workload, burnout, and medical mistakes among physicians in China: a cross-sectional study. Biosci Trends 2016;10(1):27-33 [FREE Full text] [doi: 10.5582/bst.2015.01175] [Medline: 26961213]
- Leo CG, Sabina S, Tumolo MR, Bodini A, Ponzini G, Sabato E, et al. Burnout among healthcare workers in the COVID 19 era: a review of the existing literature. Front Public Health 2021;9:750529 [FREE Full text] [doi: 10.3389/fpubh.2021.750529] [Medline: 34778184]
- Nishimura Y, Miyoshi T, Hagiya H, Kosaki Y, Otsuka F. Burnout of healthcare workers amid the COVID-19 pandemic: a Japanese cross-sectional survey. Int J Environ Res Public Health 2021;18(5):2434 [FREE Full text] [doi: 10.3390/ijerph18052434] [Medline: 33801349]
- Nishimura Y, Miyoshi T, Sato A, Hasegawa K, Hagiya H, Kosaki Y, et al. Burnout of healthcare workers amid the COVID-19 pandemic: a follow-up study. Int J Environ Res Public Health 2021;18(21):11581 [FREE Full text] [doi: 10.3390/ijerph182111581] [Medline: 34770095]
- 24. Jang Y, You M, Lee H, Lee M, Lee Y, Han JO, et al. Burnout and peritraumatic distress of healthcare workers in the COVID-19 pandemic. BMC Public Health 2021;21(1):2075 [FREE Full text] [doi: 10.1186/s12889-021-11978-0] [Medline: 34772383]
- 25. Shah P, Dorrell DN, Feldman SR, Huang WW. The impact of teledermatology during the COVID-19 pandemic. Dermatol Online J 2021;27(10):4. [doi: <u>10.5070/D3271055615</u>] [Medline: <u>35130381</u>]
- 26. Gardner RL, Cooper E, Haskell J, Harris DA, Poplau S, Kroth PJ, et al. Physician stress and burnout: the impact of health information technology. J Am Med Inform Assoc 2019;26(2):106-114. [doi: 10.1093/jamia/ocy145] [Medline: 30517663]
- 27. Bambe DI. Technology use, technology acceptance, and degree of employee burnout [Dissertation].: Trident University International; 2019. URL: <u>https://www.proquest.com/dissertations-theses/</u> technology-use-acceptance-degree-employee-burnout/docview/2385766180/se-2 [accessed 2023-02-01]
- 28. Shanafelt TD, Dyrbye LN, Sinsky C, Hasan O, Satele D, Sloan J, et al. Relationship between clerical burden and characteristics of the electronic environment with physician burnout and professional satisfaction. Mayo Clin Proc 2016;91(7):836-848. [doi: 10.1016/j.mayocp.2016.05.007] [Medline: 27313121]
- 29. Kroth PJ, Morioka-Douglas N, Veres S, Pollock K, Babbott S, Poplau S, et al. The electronic elephant in the room: physicians and the electronic health record. JAMIA Open 2018;1(1):49-56 [FREE Full text] [doi: 10.1093/jamiaopen/ooy016] [Medline: 31093606]
- 30. Maslach C, Jackson SE. The measurement of experienced burnout. J Organ Behav 1981;2(2):99-113. [doi: 10.1002/job.4030020205]
- 31. Wu IL, Li JY, Fu CY. The adoption of mobile healthcare by hospital's professionals: an integrative perspective. Decis Support Syst 2011;51(3):587-596 [FREE Full text] [doi: 10.1016/j.dss.2011.03.003]
- 32. Wang Y, Wu H, Lei X, Shen J, Feng Z. The influence of doctors' online reputation on the sharing of outpatient experiences: empirical study. J Med Internet Res 2020;22(12):e16691 [FREE Full text] [doi: 10.2196/16691] [Medline: 33306028]
- Deng Z, Hong Z, Ren C, Zhang W, Xiang F. What predicts patients' adoption intention toward mHealth services in China: empirical study. JMIR Mhealth Uhealth 2018 Aug 29;6(8):e172 [FREE Full text] [doi: 10.2196/mhealth.9316] [Medline: 30158101]
- 34. Seyal AH, Ibrahim H, Rahman MNA. A study of Bruneian corporate customer's uses of mobile services: an application of value-based adoption model. J Commun Computer 2014;11:255-265.
- 35. Anthony Jnr B. Use of telemedicine and virtual care for remote treatment in response to COVID-19 pandemic. J Med Syst 2020 Jun 15;44(7):132 [FREE Full text] [doi: 10.1007/s10916-020-01596-5] [Medline: 32542571]

- El Naamani K, Abbas R, Mukhtar S, El Fadel O, Sathe A, Kazan AS, et al. Telemedicine during and post-COVID 19: the insights of neurosurgery patients and physicians. J Clin Neurosci 2022 May;99:204-211 [FREE Full text] [doi: 10.1016/j.jocn.2022.03.006] [Medline: 35286972]
- 37. He D, Gu Y, Shi Y, Wang M, Lou Z, Jin C. COVID-19 in China: the role and activities of Internet-based healthcare platforms. Glob Health Med 2020 Apr 30;2(2):89-95 [FREE Full text] [doi: 10.35772/ghm.2020.01017] [Medline: 33330783]
- Almojaibel AA, Munk N, Goodfellow LT, Fisher TF, Miller KK, Comer AR, et al. Health care practitioners' determinants of telerehabilitation acceptance. Int J Telerehabil 2020 Jun 30;12(1):43-50 [FREE Full text] [doi: 10.5195/ijt.2020.6308] [Medline: 32983367]
- Klingberg A, Sawe HR, Hammar U, Wallis LA, Hasselberg M. m-Health for burn injury consultations in a low-resource setting: an acceptability study among health care providers. Telemed J E Health 2020 Apr;26(4):395-405 [FREE Full text] [doi: 10.1089/tmj.2019.0048] [Medline: 31161967]
- 40. Saigi-Rubió F, Jiménez-Zarco A, Torrent-Sellens J. Determinants of the intention to use telemedicine: evidence from primary care physicians. Int J Technol Assess Health Care 2016 Jan;32(1-2):29-36. [doi: 10.1017/S0266462316000015] [Medline: 27472158]
- 41. Zhou M, Zhao L, Kong N, Campy KS, Qu S, Wang S. Factors influencing behavior intentions to telehealth by Chinese elderly: an extended TAM model. Int J Med Inform 2019 Jun;126:118-127. [doi: <u>10.1016/j.ijmedinf.2019.04.001</u>] [Medline: <u>31029253</u>]
- 42. Alharbi F. The use of digital healthcare platforms during the COVID-19 pandemic: the consumer perspective. Acta Inform Med 2021 Mar;29(1):51-58 [FREE Full text] [doi: 10.5455/aim.2021.29.51-58] [Medline: 34012214]
- 43. Kim H, Chan HC, Gupta S. Value-based adoption of mobile internet: an empirical investigation. Decision Support Syst 2007 Feb;43(1):111-126. [doi: 10.1016/j.dss.2005.05.009]
- 44. Roostika R. Mobile internet acceptance among university students: a value-based adoption model. Int J Res Manage Technol 2012;2:21-28.
- 45. Kim Y, Park Y, Choi J. A study on the adoption of IoT smart home service: using Value-based Adoption Model. Total Quality Manage Business Excellence 2017 Apr 12;28(9-10):1149-1165. [doi: <u>10.1080/14783363.2017.1310708</u>]
- 46. Turja T, Aaltonen I, Taipale S, Oksanen A. Robot acceptance model for care (RAM-care): a principled approach to the intention to use care robots. Inf Manage 2020 Jul;57(5):103220. [doi: <u>10.1016/j.im.2019.103220</u>]
- 47. Cheng Y. Investigating medical professionals' continuance intention of the cloud-based e-learning system: an extension of expectation–confirmation model with flow theory. J Enterprise Inf Manage 2020 Aug 26;34(4):1169-1202. [doi: 10.1108/JEIM-12-2019-0401]
- 48. Lin T, Wu S, Hsu J, Chou Y. The integration of value-based adoption and expectation–confirmation models: an example of IPTV continuance intention. Decision Support Syst 2012 Dec;54(1):63-75. [doi: <u>10.1016/j.dss.2012.04.004</u>]
- 49. Holden RJ, Karsh BT. The technology acceptance model: its past and its future in health care. J Biomed Inform 2010 Feb;43(1):159-172 [FREE Full text] [doi: 10.1016/j.jbi.2009.07.002] [Medline: 19615467]
- 50. Hennemann S, Beutel ME, Zwerenz R. Ready for eHealth? Health professionals' acceptance and adoption of eHealth interventions in inpatient routine care. J Health Commun 2017 Mar;22(3):274-284. [doi: 10.1080/10810730.2017.1284286] [Medline: 28248626]
- Chen X, Zhang Y, Deng G, Chen Y, Zhang Z, Xu F, et al. Development, reliability and validity of a questionnaire on doctors' intention towards using the internet-based healthcare delivery model. Chin Gen Pract 2019;22(33):4116-4122. [doi: 10.12114/j.issn.1007-9572.2019.00.517]
- Jiang X, Xie H, Tang R, Du Y, Li T, Gao J, et al. Characteristics of online health care services from China's largest online medical platform: cross-sectional survey study. J Med Internet Res 2021 Apr 15;23(4):e25817 [FREE Full text] [doi: 10.2196/25817] [Medline: <u>33729985</u>]
- Kissi J, Dai B, Dogbe CS, Banahene J, Ernest O. Predictive factors of physicians' satisfaction with telemedicine services acceptance. Health Informatics J 2020 Sep;26(3):1866-1880 [FREE Full text] [doi: 10.1177/1460458219892162] [Medline: 31854222]
- 54. Hsu C, Lin JC. Acceptance of blog usage: the roles of technology acceptance, social influence and knowledge sharing motivation. Inf Manage 2008 Jan;45(1):65-74. [doi: 10.1016/j.im.2007.11.001]
- 55. Davis FD, Bagozzi RP, Warshaw PR. Extrinsic and intrinsic motivation to use computers in the workplace. J Appl Soc Pyschol 1992 Jul;22(14):1111-1132. [doi: 10.1111/j.1559-1816.1992.tb00945.x]
- 56. McLure Wasko M, Faraj S. "It is what one does": why people participate and help others in electronic communities of practice. J Strategic Inf Syst 2000 Sep;9(2-3):155-173. [doi: <u>10.1016/S0963-8687(00)00045-7</u>]
- 57. Sweeney JC, Soutar GN. Consumer perceived value: the development of a multiple item scale. J Retailing 2001 Jun;77(2):203-220. [doi: 10.1016/S0022-4359(01)00041-0]
- 58. Teo TS, Lim VK, Lai RY. Intrinsic and extrinsic motivation in Internet usage. Omega 1999 Feb;27(1):25-37. [doi: 10.1016/S0305-0483(98)00028-0]
- 59. Moghavvemi S, Sharabati M, Paramanathan T, Rahin NM. The impact of perceived enjoyment, perceived reciprocal benefits and knowledge power on students' knowledge sharing through Facebook. Int J Manage Education 2017 Mar;15(1):1-12. [doi: <u>10.1016/j.ijme.2016.11.002</u>]

- 60. Alalwan AA, Baabdullah AM, Rana NP, Tamilmani K, Dwivedi YK. Examining adoption of mobile internet in Saudi Arabia: extending TAM with perceived enjoyment, innovativeness and trust. Technol Soc 2018 Nov;55:100-110. [doi: 10.1016/j.techsoc.2018.06.007]
- 61. Greenhalgh T, Wherton J, Papoutsi C, Lynch J, Hughes G, A'Court C, et al. Analysing the role of complexity in explaining the fortunes of technology programmes: empirical application of the NASSS framework. BMC Med 2018 May 14;16(1):66 [FREE Full text] [doi: 10.1186/s12916-018-1050-6] [Medline: 29754584]
- 62. Pokhrel P, Karmacharya R, Taylor Salisbury T, Carswell K, Kohrt BA, Jordans MJD, et al. Perception of healthcare workers on mobile app-based clinical guideline for the detection and treatment of mental health problems in primary care: a qualitative study in Nepal. BMC Med Inform Decis Mak 2021 Jan 19;21(1):21 [FREE Full text] [doi: 10.1186/s12911-021-01386-0] [Medline: 33468120]
- 63. Ayyagari R, Grover V, Purvis R. Technostress: technological antecedents and implications. MIS Q 2011;35(4):831. [doi: 10.2307/41409963]
- 64. Sullivan YW, Koh CE. Social media enablers and inhibitors: understanding their relationships in a social networking site context. Int J Inf Manage 2019 Dec;49:170-189. [doi: <u>10.1016/j.ijinfomgt.2019.03.014</u>]
- 65. Luo X, Li H, Zhang J, Shim J. Examining multi-dimensional trust and multi-faceted risk in initial acceptance of emerging technologies: an empirical study of mobile banking services. Decision Support Syst 2010 May;49(2):222-234. [doi: 10.1016/j.dss.2010.02.008]
- 66. Polatoglu VN, Ekin S. An empirical investigation of the Turkish consumers' acceptance of Internet banking services. Int J Bank Marketing 2001;19(4):156-165. [doi: 10.1108/02652320110392527]
- 67. Lee E, Kwon K, Schumann DW. Segmenting the non adopter category in the diffusion of internet banking. Int J Bank Marketing 2005;23(5):414-437. [doi: 10.1108/02652320510612483]
- 68. Featherman MS, Pavlou PA. Predicting e-services adoption: a perceived risk facets perspective. Int J Hum Computer Stud 2003;59:451-474. [doi: <u>10.1016/S1071-5819(03)00111-3</u>]
- 69. Hong Z, Li N, Li D, Li J, Li B, Xiong W, et al. Telemedicine during the COVID-19 pandemic: experiences from Western China. J Med Internet Res 2020 May 08;22(5):e19577 [FREE Full text] [doi: 10.2196/19577] [Medline: 32349962]
- 70. Vayena E, Blasimme A, Cohen IG. Machine learning in medicine: addressing ethical challenges. PLoS Med 2018 Nov;15(11):e1002689 [FREE Full text] [doi: 10.1371/journal.pmed.1002689] [Medline: 30399149]
- 71. Zhu X, Bao Z. Why people use social networking sites passively. Aslib J Inf Manage 2018 Apr 26;70(2):158-175. [doi: 10.1108/AJIM-12-2017-0270]
- 72. Woodruff RB. Customer value: the next source for competitive advantage. J Acad Marketing Sci 1997 Mar;25(2):139-153. [doi: 10.1007/BF02894350]
- 73. Turel O, Serenko A, Bontis N. User acceptance of hedonic digital artifacts: a theory of consumption values perspective. Inf Manage 2010 Jan;47(1):53-59. [doi: 10.1016/j.im.2009.10.002]
- 74. Aaker DA, Joachimsthaler E. The brand relationship spectrum: the key to the brand architecture challenge. California Manage Rev 2018 Apr 24;42(4):8-23. [doi: 10.1177/00081256000420040]
- 75. Venkatesh V, Morris MG, Davis GB, Davis FD. User acceptance of information technology: toward a unified view. MIS Q 2003;27(3):425-478. [doi: 10.2307/30036540]
- 76. Wu G. The mediating role of perceived interactivity in the effect of actual interactivity on attitude toward the website. J Interactive Advertising 2005 Mar;5(2):29-39. [doi: 10.1080/15252019.2005.10722099]
- Shanafelt TD, Balch CM, Bechamps G, Russell T, Dyrbye L, Satele D, et al. Burnout and medical errors among American surgeons. Ann Surg 2010 Jun;251(6):995-1000. [doi: <u>10.1097/SLA.0b013e3181bfdab3</u>] [Medline: <u>19934755</u>]
- West CP, Dyrbye LN, Shanafelt TD. Physician burnout: contributors, consequences and solutions. J Intern Med 2018 Jun;283(6):516-529 [FREE Full text] [doi: 10.1111/joim.12752] [Medline: 29505159]
- 79. Li C. The influence of distributive justice and procedural justice on job burnout. Acta Psychol Sin 2003;35(5):677-684.
- Xiao L, Mou J, Huang L. Factors influencing Chinese online health service use: a valence framework perspective. J Glob Inf Manag 2021;29(5):138-160 [FREE Full text] [doi: 10.4018/jgim.20210901.oa8]
- Zhang Y, Liu C, Luo S, Xie Y, Liu F, Li X, et al. Factors influencing patients' intentions to use diabetes management apps based on an extended Unified Theory of Acceptance and Use of Technology Model: web-based survey. J Med Internet Res 2019 Aug 13;21(8):e15023 [FREE Full text] [doi: 10.2196/15023] [Medline: 31411146]
- Li D, Hu Y, Pfaff H, Wang L, Deng L, Lu C, et al. Determinants of patients' intention to use the online inquiry services provided by internet hospitals: empirical evidence from China. J Med Internet Res 2020;22(10):e22716 [FREE Full text] [doi: 10.2196/22716] [Medline: 33006941]
- Notice on accomplishing online consultation services in the epidemic prevention and control. National Health Commission of the People's Republic of China. 2020. URL: <u>http://www.nhc.gov.cn/yzygj/s7653p/202002/</u> ec5e345814e744398c2adef17b657fb8.shtml [accessed 2023-01-25]
- 84. Promotion of the "Five-One" service action of "Internet + Medical Health". National Health Commission of the People's Republic of China. 2020. URL: <u>http://www.nhc.gov.cn/guihuaxxs/s7788/202012/15029c3f5e3f4dc78d6a7596567367c6.</u> <u>shtml</u> [accessed 2023-01-25]

- 85. Notice on further promoting the development and standardized management of internet medical services. National Health Commission of the People's Republic of China. 2020. URL: <u>http://www.nhc.gov.cn/yzygj/s3594q/202005/fddc84a0c623460c89091d92c57385fe.shtml</u> [accessed 2023-01-25]
- 86. Lo D, Wu F, Chan M, Chu R, Li D. A systematic review of burnout among doctors in China: a cultural perspective. Asia Pac Fam Med 2018;17:3. [doi: 10.1186/s12930-018-0040-3]
- 87. The Lancet. Violence against doctors: Why China? Why now? What next? Lancet 2014 Mar 22;383(9922):1013. [doi: 10.1016/S0140-6736(14)60501-8] [Medline: 24656183]
- 88. Zhang X, Liu S, Deng Z, Chen X. Knowledge sharing motivations in online health communities: a comparative study of health professionals and normal users. Comput Hum Behav 2017;75:797-810. [doi: 10.1016/j.chb.2017.06.028]
- Ren D, Ma B. Effectiveness of interactive tools in online health care communities: social exchange theory perspective. J Med Internet Res 2021 Mar 12;23(3):e21892 [FREE Full text] [doi: 10.2196/21892] [Medline: 33709940]
- 90. Guo X, Zhang X, Sun Y. The privacy–personalization paradox in mHealth services acceptance of different age groups. Electron Commer Res Appl 2016;16:55-65. [doi: 10.1016/j.elerap.2015.11.001]
- 91. Zhang X, Han X, Dang Y, Meng F, Guo X, Lin J. User acceptance of mobile health services from users' perspectives: the role of self-efficacy and response-efficacy in technology acceptance. Inform Health Soc Care 2017 Mar;42(2):194-206. [doi: 10.1080/17538157.2016.1200053] [Medline: 27564428]
- 92. Hajdukiewicz JR, Vicente KJ, Doyle DJ, Milgram P, Burns CM. Modeling a medical environment: an ontology for integrated medical informatics design. Int J Med Inform 2001 Jun;62(1):79-99. [doi: 10.1016/s1386-5056(01)00128-9] [Medline: 11340007]
- 93. Ahmadi H, Nilashi M, Ibrahim O. Organizational decision to adopt hospital information system: an empirical investigation in the case of Malaysian public hospitals. Int J Med Inform 2015;84(3):166-188. [doi: <u>10.1016/j.ijmedinf.2014.12.004</u>] [Medline: <u>25612792</u>]
- 94. Alamri MM. Investigating students' adoption of MOOCs during COVID-19 pandemic: students' academic self-efficacy, learning engagement, and learning persistence. Sustainability 2022;14(2):714 [FREE Full text] [doi: 10.3390/su14020714]
- 95. Lee MS, Nambudiri VE. Electronic consultations and clinician burnout: an antidote to our emotional pandemic? J Am Med Inform Assoc 2021 Apr 23;28(5):1038-1041 [FREE Full text] [doi: 10.1093/jamia/ocaa300] [Medline: 33313867]
- 96. Hartzband P, Groopman J. Physician burnout, interrupted. N Engl J Med 2020;382(26):2485-2487. [doi: 10.1056/nejmp2003149]
- 97. Cheng Y, Wang F, Zhang L, Zhang P, Ye B, Sun Y, et al. Effects of organisational and patient factors on doctors' burnout: a national survey in China. BMJ Open 2019 Jul 01;9(7):e024531 [FREE Full text] [doi: 10.1136/bmjopen-2018-024531] [Medline: 31266834]

Abbreviations

AI: adoption intention
AVE: average variance extracted
BUR: employee burnout
IHT: internet health care technology
MBI-GS: Maslach Burnout Inventory-General Survey
PC: perceived complexity
PE: perceived enjoyment
PR: perceived risk
PU: perceived usefulness
PV: perceived value
VAM: value-based adoption model

Edited by R Kukafka, G Eysenbach; submitted 02.03.22; peer-reviewed by H Fu, L Zhao, A Ren, D Hilty, B Wiesenfeld; comments to author 05.05.22; revised version received 15.06.22; accepted 15.01.23; published 10.03.23

Please cite as:

Bian D, Xiao Y, Song K, Dong M, Li L, Millar R, Shi C, Li G Determinants Influencing the Adoption of Internet Health Care Technology Among Chinese Health Care Professionals: Extension of the Value-Based Adoption Model With Burnout Theory J Med Internet Res 2023;25:e37671 URL: https://www.jmir.org/2023/1/e37671 doi: 10.2196/37671 PMID:



©Dongsheng Bian, Yuyin Xiao, Keyu Song, Minye Dong, Li Li, Ross Millar, Chenshu Shi, Guohong Li. Originally published in the Journal of Medical Internet Research (https://www.jmir.org), 10.03.2023. This is an open-access article distributed under the terms of the Creative Commons Attribution License (https://creativecommons.org/licenses/by/4.0/), which permits unrestricted use, distribution, and reproduction in any medium, provided the original work, first published in the Journal of Medical Internet Research, is properly cited. The complete bibliographic information, a link to the original publication on https://www.jmir.org/, as well as this copyright and license information must be included.