# Original Paper

# Improvements in Patient Monitoring in the Intensive Care Unit: Survey Study

Akira-Sebastian Poncette<sup>1,2</sup>, MD; Lina Mosch<sup>1</sup>; Claudia Spies<sup>1</sup>, MD; Malte Schmieding<sup>1,2</sup>, MD; Fridtjof Schiefenhövel<sup>1,2</sup>, MD; Henning Krampe<sup>1</sup>, PhD; Felix Balzer<sup>1,2</sup>, MD, MSc, PhD

#### **Corresponding Author:**

Felix Balzer, MD, MSc, PhD

Department of Anesthesiology and Intensive Care Medicine

Charité – Universitätsmedizin Berlin, Corporate Member of Freie Universität Berlin, Humboldt-Universität zu Berlin, and Berlin Institute of Health

Charitéplatz 1

Berlin Germany

Phone: 49 30 450 651166 Email: felix.balzer@charite.de

# **Abstract**

**Background:** Due to demographic change and, more recently, coronavirus disease (COVID-19), the importance of modern intensive care units (ICU) is becoming apparent. One of the key components of an ICU is the continuous monitoring of patients' vital parameters. However, existing advances in informatics, signal processing, or engineering that could alleviate the burden on ICUs have not yet been applied. This could be due to the lack of user involvement in research and development.

**Objective:** This study focused on the satisfaction of ICU staff with current patient monitoring and their suggestions for future improvements. We aimed to identify aspects of monitoring that interrupt patient care, display devices for remote monitoring, use cases for artificial intelligence (AI), and whether ICU staff members are willing to improve their digital literacy or contribute to the improvement of patient monitoring. We further aimed to identify differences in the responses of different professional groups.

**Methods:** This survey study was performed with ICU staff from 4 ICUs of a German university hospital between November 2019 and January 2020. We developed a web-based 36-item survey questionnaire, by analyzing a preceding qualitative interview study with ICU staff, about the clinical requirements of future patient monitoring. Statistical analyses of questionnaire results included median values with their bootstrapped 95% confidence intervals, and chi-square tests to compare the distributions of item responses of the professional groups.

**Results:** In total, 86 of the 270 ICU physicians and nurses completed the survey questionnaire. The majority stated they felt confident using the patient monitoring equipment, but that high rates of false-positive alarms and the many sensor cables interrupted patient care. Regarding future improvements, respondents asked for wireless sensors, a reduction in the number of false-positive alarms, and hospital standard operating procedures for alarm management. Responses to the display devices proposed for remote patient monitoring were divided. Most respondents indicated it would be useful for earlier alerting or when they were responsible for multiple wards. AI for ICUs would be useful for early detection of complications and an increased risk of mortality; in addition, the AI could propose guidelines for therapy and diagnostics. Transparency, interoperability, usability, and staff training were essential to promote the use of AI. The majority wanted to learn more about new technologies for the ICU and required more time for learning. Physicians had fewer reservations than nurses about AI-based intelligent alarm management and using mobile phones for remote monitoring.

**Conclusions:** This survey study of ICU staff revealed key improvements for patient monitoring in intensive care medicine. Hospital providers and medical device manufacturers should focus on reducing false alarms, implementing hospital alarm standard operating procedures, introducing wireless sensors, preparing for the use of AI, and enhancing the digital literacy of ICU staff. Our results may contribute to the user-centered transfer of digital technologies into practice to alleviate challenges in intensive care medicine.



<sup>&</sup>lt;sup>1</sup>Department of Anesthesiology and Intensive Care Medicine, Charité – Universitätsmedizin Berlin, Corporate Member of Freie Universität Berlin, Humboldt-Universität zu Berlin, and Berlin Institute of Health, Berlin, Germany

<sup>&</sup>lt;sup>2</sup>Einstein Center Digital Future, Berlin, Germany

Trial Registration: ClinicalTrials.gov NCT03514173; https://clinicaltrials.gov/ct2/show/NCT03514173

(J Med Internet Res 2020;22(6):e19091) doi: 10.2196/19091

#### **KEYWORDS**

digital health; patient monitoring; monitoring; intensive care medicine; intensive care unit; technological innovation; user-centered; usability; online survey; transdisciplinary; REDCap; email

#### Introduction

#### **Background**

In the near future, continuous monitoring of patients' vital signs will play an increasingly important role in alleviating the burden on the health care system caused by demographic change and, more recently, coronavirus disease (COVID-19) [1]. Both lead to an increased number of critically ill patients requiring intensive medical care, including mechanical ventilation and patient monitoring. However, existing advances in informatics, signal processing, or engineering have not yet been applied to patient monitoring [2], making it primarily an alarm system notifying health care providers whenever a patient's parameter deviates from preset values that are considered safe. To accelerate technology transfer into clinical routine, it may be beneficial to include users' pain points and suggestions for research and development.

Patient monitoring can be applied across almost all health sectors, which underlines its importance and the potential offered by digitalization. First, patients can monitor themselves preventively (eg, for atrial fibrillation), even with a consumer product such as the Apple Watch [3]. Second, remote monitoring of patients over long distances is a crucial component of telemedicine, which is becoming increasingly widespread in most areas of medicine [4]. Third, patient monitoring might soon be mandatory in general wards due to a shift in inpatient clientele toward the more critically ill [5,6]. Finally, patient monitoring produces high-frequency data that are a valid and essential source for clinical decision support systems (CDSS) based on artificial intelligence (AI), opening up many possibilities for precision medicine [7].

In the intensive care unit (ICU), as one of the most technologically enhanced medical areas, staff have used monitoring technologies over decades. In a previous qualitative study from our research group, ICU staff demanded wireless, noninvasive, and interoperable monitoring sensors and improved alarm management for a future patient monitoring system [8]. Mobile phones were desired as displays for remote patient monitoring, and CDSS based on AI was considered useful. To validate these inclinations in a larger cohort, we designed this survey study of ICU staff.

#### Aim

This survey study focuses on ICU staff members' satisfaction with the current patient monitoring system and their suggestions for future technological improvements. In particular, we aimed to identify the aspects of patient monitoring that disturb patient care, the display devices most appropriate for the ICU for remote patient monitoring on the hospital premises, the use cases for AI in the ICU, and whether ICU staff is willing to improve their

digital literacy or contribute to product improvement. With regard to the multiprofessional structure of ICU teams, we further desired to uncover differences in perspectives between different health professions in the ICU.

# Methods

# **Ethics Approval and Consent to Participate**

The ethical approval for this study was granted by the Ethics Commission of the Charité – Universitätsmedizin Berlin (EA1/031/18). Participation in the survey was voluntary. Prior to the study, all participants provided their written consent.

# **Setting**

This survey study was performed with ICU staff from 4 ICUs of a German university hospital, between November 2019 and January 2020 as a substudy for the implementation of the virtual patient monitoring platform Vital Sync 2.4 (Medtronic plc). This new system was implemented between May 2018 and June 2019 in one of the 4 ICUs as a secondary patient monitoring system to remotely monitor patients via tablet computers. As the primary patient monitoring system, the Philips IntelliVue patient monitoring system (Koninklijke Philips NV; MX800 software version M.00.03; MMS X2 software version H.15.41-M.00.04) was used in all 4 ICUs at the time of the study. COPRA 6 (COPRA System GmbH) was used as the patient data management system (PDMS).

#### **Study Design**

We chose a cross-sectional survey design, and developed a web-based questionnaire [9,10]. Survey item generation was initiated through the analysis of a preceding qualitative interview study with ICU staff about clinical requirements of future patient monitoring, and was saturated in focus group sessions within the research team [8]. Items were then grouped into topics, and 5 to 6 items per topic were anticipated. We chose a 5-point Likert-type scale as an ordinal response format, with the options "Strongly (score=1), "Disagree" disagree" (score=2), "Undecided" (score=3), "Agree" (score=4), and "Strongly agree" (score=5). In pretests with associated research colleagues, redundant items were eliminated without removing whole topics. Pilot testing was conducted face-to-face with experts from intensive care medicine, with a focus on the clarity, relevance, and arrangement of the items into topics as well as the usability of the web-based questionnaire. Experts also assessed content validity (ie, whether all aspects of the topic were accurately covered by the questionnaire) and clinical validity (ie, whether the questionnaire measured the intended research topic). The final questionnaire (Multimedia Appendix 1) contained 36 items grouped into 8 topics:



- ICU staff experience with the current patient monitoring system
- Aspects of patient monitoring that disturb patient care
- Improvements for future patient monitoring
- Suggestions for remote patient monitoring display devices
- · Use cases for remote patient monitoring
- Use cases for CDSS based on AI
- Aspects that promote the usage of CDSS based on AI
- Attitude of ICU staff toward novel digital technology

Additionally, respondents indicated their age group, profession, and technical affinity. For the latter, we used the Affinity for Technology Interaction Short (ATI-S) scale [11] and reduced the options from a 6-point scale to a 5-point Likert-type scale due to usability issues. Other items in the questionnaire focused on alarm management, which was the subject of another study and is not reported here.

#### **Data Collection**

Data collection took place over a period of 2 months (November 2019 to January 2020) on an invitation basis. The sampling frame was defined as the 270 nurses and physicians working in the 4 ICUs the day before data collection began; in total, there were 177 nurses and 93 physicians. An email containing a detailed description of the study and the web address of the survey was sent to them. Study data were collected and managed using REDCap electronic data capture tools hosted at Charité – Universitätsmedizin Berlin [12,13].

To increase the survey response rate, participants were offered the opportunity to take part in a raffle to win a  $\iff$  0 (US \$56.04) voucher for a train ticket after survey participation. Additionally, 2 reminder emails were sent to all participants 2 and 5 weeks after the initial email was sent. Finally, small handouts with a brief description of the study, the URL for the questionnaire, and a QR (quick response) code were given to ICU staff on site.

#### **Data Analysis**

We cleaned and analyzed the data with R (R Foundation for Statistical Computing) in combination with the packages tidyverse, psych, and sjPlots [14-17]. Inferential calculations

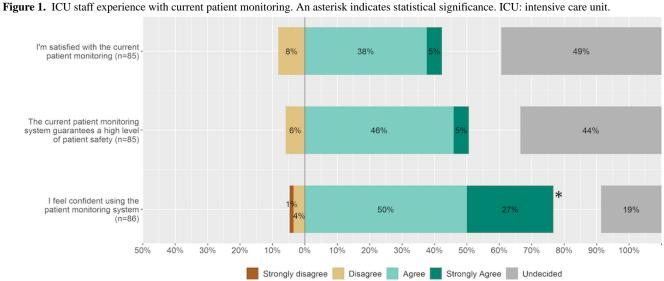
were performed with the infer package [18]. For each of the 36 five-point items, we calculated the medians and their 95% bootstrap CIs by deploying a bootstrap resampling procedure as previously described [19,20]. For the bootstrap sampling distribution, we created 15,000 bootstrap samples per item. An item median was considered statistically significant when the 95% bootstrap confidence intervals of the median did not include 3, which indicates the response "Undecided." To compare the distributions of item responses of physicians and nurses, we used chi-square tests. Here, a two-tailed *P* value <.05 was considered statistically significant.

# Results

#### Overview

This survey study is based on a questionnaire with 36 items regarding patient monitoring in the ICU, addressed to ICU staff. The actual response rate was 39.6% (107/270); however, only 86 responses from 62 nurses and 24 physicians were analyzable due to missing data. The ratio of male to female respondents was almost equal (42 men, 41 women, 3 not specified). The largest age categories were represented by participants aged 25 to 34 years (n=32, 37%) and those aged 35 to 44 years (n=28, 33%). Self-reported technical affinity (ATI-S) was rated with a mean of 3.4 (SD 0.88) and a median of 3.5 (range 2.9-4.1) on the 5-point Likert-type scale, with a Cronbach of 0.83 (95% CI 0.76-0.89).

The questionnaire results are presented as grouped Likert plots (Figures 1-8) [16], where one group represents one topic. An item median was considered statistically significant (items marked with an asterisk) when the 95% bootstrap CI of the median did not include 3, which indicates the response "Undecided" (Multimedia Appendix 2 shows item medians and bootstrap CIs). To improve readability, and in contrast to the questionnaire, the answer option "Undecided" is presented on the far right. Multimedia Appendix 3 contains the raw data, and Multimedia Appendix 4 shows the distribution of item responses of physicians and nurses.



The design of the state of the



# **Current Patient Monitoring**

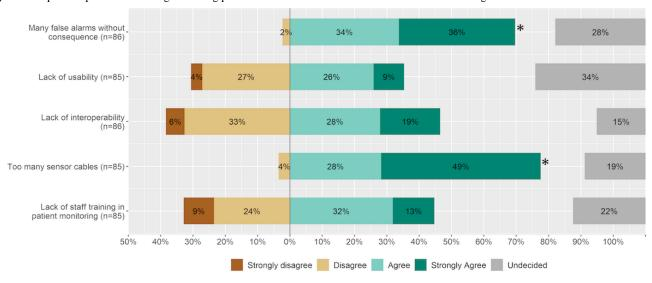
# ICU Staff Experience

Most of the ICU staff who took part in the online survey were satisfied with the current patient monitoring system and felt that it ensured high patient safety, even though the median responses did not differ significantly from the option "Undecided" (Figure 1). The majority stated feeling confident in using the patient monitoring system (n=66, 77% chose "Strongly agree" or "Agree").

#### Aspects Disturbing Patient Care

The majority of respondents indicated that the patient monitoring system's high rate of false-positive alarms (n=60, 70% chose "Strongly agree" or "Agree") and high number of sensor cables (n=66, 77% indicated "Strongly agree" or "Agree") interrupted patient care. The opinions about detrimental effects elicited by a lack of interoperability, lack of staff training, and low usability of the patient monitoring system were split (Figure 2).

Figure 2. Aspects of patient monitoring disturbing patient care in the ICU. An asterisk indicates statistical significance. ICU: intensive care unit.



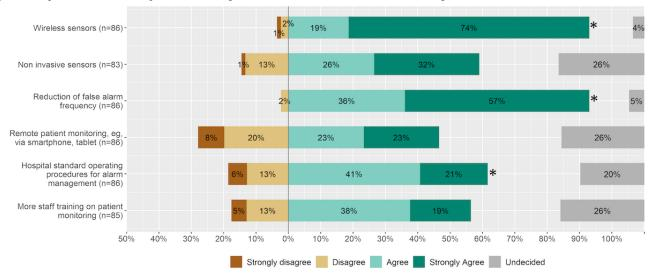
#### **Suggestions for Future Patient Monitoring**

#### Improvements for Future Patient Monitoring

For future patient monitoring, almost all of the ICU staff surveyed requested wireless sensors (n=80, 93% chose "Strongly agree" or "Agree") and a reduction in false-positive alarms (n=80, 93% chose "Strongly agree" or "Agree"). False-positive

alarms may occur due to measurement errors, artifacts, or incorrect settings (Figure 3). Furthermore, respondents wanted a hospital standard operating procedure (SOP) for alarm management (n=53, 62% chose "Strongly agree" or "Agree"). The median responses for the items "Noninvasive sensors," "Remote patient monitoring," and "More staff training on patient monitoring" did not significantly differ from the option "Undecided."

Figure 3. Improvements for future patient monitoring in the ICU. An asterisk indicates statistical significance. ICU: intensive care unit.



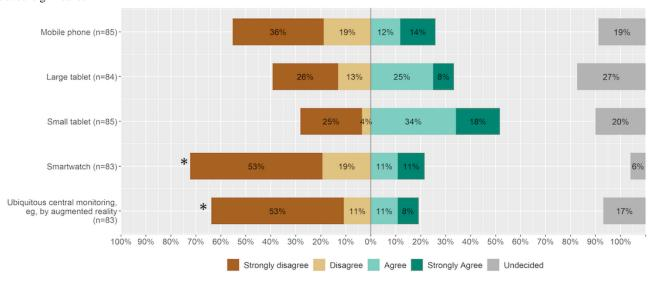


# Display Devices and Use Cases for Remote Patient Monitoring

According to the survey results, none of the proposed display devices were desired by ICU staff (Figure 4). The use of smartwatches or augmented reality (AR) glasses in the ICU was

rejected by 72% (n=60) and 64% (n=53) of respondents, respectively (those who chose "Strongly disagree" or "Disagree"). With regard to the use of mobile phones for remote patient monitoring, nurses strongly rejected it, while physicians had a neutral attitude toward it.

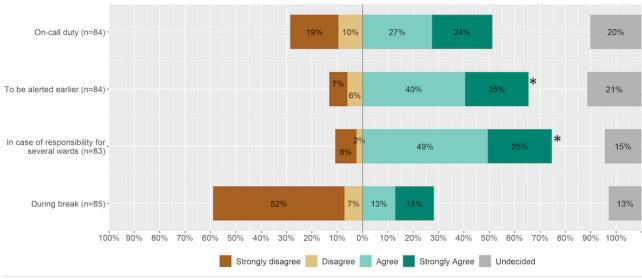
Figure 4. Suggestions for remote patient monitoring display devices in intensive care medicine for usage on hospital premises. An asterisk indicates statistical significance.



The majority of respondents would appreciate a remote patient monitoring system in an intensive care setting in case they wanted to be alerted earlier (n=55, 65% indicated "Strongly agree" or "Agree") or were responsible for multiple wards

(n=62, 74% chose "Strongly agree" or "Agree"; Figure 5). Although not statistically significant, most respondents preferred a remote patient monitoring device for on-call duty, but did not find it useful while taking breaks.

Figure 5. Use cases for remote patient monitoring on hospital premises for intensive care medicine. An asterisk indicates statistical significance.



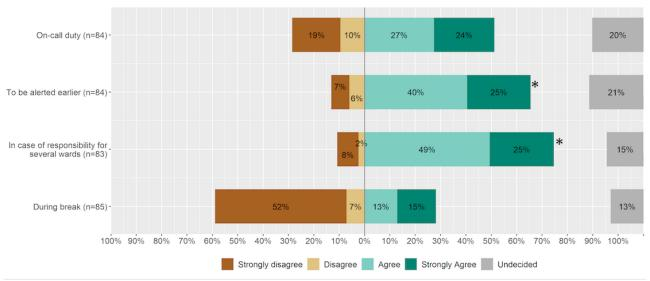
# **CDSS**

In the future, survey respondents would use a CDSS in the ICU that predicts complications (n=67, 79% chose "Strongly agree" or "Agree") or the risk of mortality of patients (n=60, 71% indicated "Strongly agree" or "Agree") as that intelligently

proposes guidelines for therapy and diagnostics (n=66, 78% chose "Strongly agree" or "Agree"; Figure 6). Respondents were inclined to use it for alarm management. Physicians had fewer reservations in using a CDSS with intelligent alarm management than nurses.



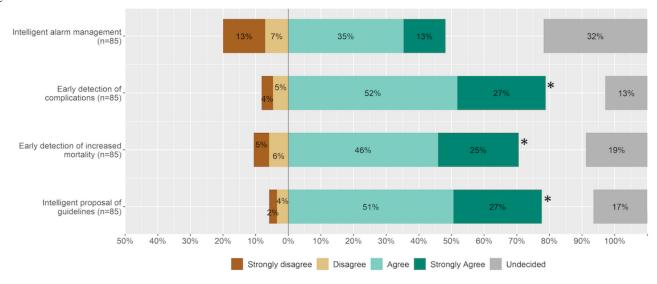
Figure 6. Use cases for clinical decision support systems based on artificial intelligence in the ICU. An asterisk indicates statistical significance. ICU: intensive care unit.



Among the factors that users found essential for the use of CDSS, high interoperability (n=79, 93% chose "Strongly agree" or "Agree") and high usability (n=78, 93% indicated "Strongly agree" or "Agree") were deemed most essential. These were followed by the offer of regular staff training with the technology (n=75, 90% chose "Strongly agree" or "Agree")

and high transparency of the system (n=66, 78% indicated "Strongly agree" or "Agree"; Figure 7). Most physicians and nurses agreed that regular support (eg, training and workshops) promotes the use of CDSS; more physicians chose "Strongly agree," while more nurses chose "Agree."

Figure 7. Aspects that promote the usage of clinical decision support systems based on artificial intelligence in the ICU. An asterisk indicates statistical significance. ICU: intensive care unit.



# Attitude Toward Novel Technology

Overall, survey respondents were open-minded toward novel technology; among the respondents, 81% (n=70) wanted to know more and 65% (n=55) needed more time to learn about

it ("Strongly agree" or "Agree"; Figure 8). The majority (n=59, 69%) disagreed or strongly disagreed on the item "I do not trust new digital technology." Although not statistically significant, 50 respondents (59%) wanted to be involved in the product development of novel digital technologies.



I would like to learn more about new digital technologies for ICU (n=86) 44% 14% I want to be involved in the development of new digital technologies for ICU (n=86) 33% 21% I would like more time in day-to-day life to learn about 33% 27% new digital technologie I do not trust new digital 36% 28% technologies (n=86) The introduction of new 35% digital technologies to ICU reduces clinical skills (n=86) 100% 90% 80% 70% 40% 30% 20% 10% 10% 20% 30% 40% 60% 50% 50% 60% 90% 100% 0%

Strongly disagree Disagree Agree Strongly Agree Undecided

Figure 8. Attitude of ICU staff towards novel digital technology. An asterisk indicates statistical significance. ICU: intensive care unit.

# Discussion

# **Principal Findings**

This survey study of ICU staff provides a substantial understanding of the needs and expectations of patient monitoring systems in intensive care medicine from the user's perspective (Textbox 1). Although respondents were confident in using the current patient monitoring system, the high rate of false alarms and the numerous sensor cables were found to potentially interrupt patient care. ICU staff demanded wireless sensors, fewer false alarms, and a hospital SOP for alarm

management. Notably, the median replies on display devices for remote patient monitoring did not differ significantly from the option "Undecided," except for the items "Smartwatch" and "Ubiquitous monitoring, eg, through AR," which were both declined. Remote patient monitoring was classified useful for earlier alerts or when responsible for several ICUs. Respondents would use a CDSS based on AI to predict complications, detect increased risk of mortality, and propose guidelines. High transparency, high interoperability, high usability, and regular staff training were all aspects that would promote its usage. Regarding digital literacy, ICU staff was eager to learn more about digital technology and spend more time with it.

Textbox 1. The five most anticipated improvements for patient monitoring by intensive care unit staff.

- · Reduction of false alarms
- Implementation of hospital alarm standard operating procedures
- Introduction of wireless sensors
- Introduction of a clinical decision support system based on artificial intelligence
- Enhancement of staff members' digital literacy

# **Lessons Learned From Today's Patient Monitoring**

Notably, we have not observed a proactive call to pioneer new technologies and integrate their respective digital gadgets (eg, smartwatch and AR) into clinical care. Rather, ICU staff looked forward to improvements in the functionality of existing technologies. In line with previous publications, respondents reported that the high rate of false alarms interrupted patient care and demanded a hospital SOP for alarm management [21]. In several studies, implementation of such an alarm management SOP reduced the alarm rate significantly [21,22]. Further temporal analysis of the alarm frequencies per sensor as previously described [23] may find causes for the high rate of false alarms.

It has been reported that cable entanglement is a problem in not only ICUs, but also other places where patients are monitored, such as in operating rooms [24]. Wireless sensors for monitoring vital signs have been tested and implemented several times on

stepdown units [6,25]. In many cases, technical requirement analysis (eg, Bluetooth connectivity and interference with other medical devices) was conducted more than a decade ago [26,27]. However, implementation into intensive care routines is still in its infancy [28]. Reasons for this may be the costs associated with developing novel wireless sensors for a high-reliability environment such as the ICU, and technical challenges associated with the need to recharge sensors regularly. In the meantime, cord wraps may facilitate patient transfer with patient monitoring [29].

#### **Remote Patient Monitoring in Intensive Care Medicine**

Remote patient monitoring enables clinicians to collect health data via vital sign sensors from patients at location A and electronically transfer this information to location B, where specialists access the data and give health care providers at location A recommendations for managing their patients [4]. Although this is well established in the outpatient sector between



the patient's home and the physician [30], the question remains whether this can be supportive to working conditions and patient care in the ICU without a telemedicine context.

Contrary to our preceding qualitative study results, opinions regarding the need for remote patient monitoring in the ICU were divided [8]. There are several industry providers that allow ICU patients to be monitored remotely from anywhere on the premises of the hospital [31-33]. However, scientific evidence of the utility of these devices (eg, for increasing patient safety) seems to be missing. For now, we can summarize that the advantages of on-premise remote patient monitoring for intensive care medicine have to be further quantified by measures such as the reduction of alarms, and improved patient outcomes such as a reduction in patient length of stay.

#### **CDSS** in Intensive Care Medicine

As the amount of data as well as the complexity of diseases and treatment of ICU patients are increasing, it seems reasonable to augment the abilities of ICU staff by implementing CDSS based on AI in the ICU. Our results indicate that most of the topics proposed (eg, prediction of mortality, prediction of complications, or proposal of guidelines) were seen as potential use cases for CDSS by ICU staff. For these and several other instances, algorithms already exist that could be adjusted for real-time data [34].

On the path toward implementing CDSS based on AI in intensive care medicine, several barriers have to be overcome [35]. With the introduction of the electronic health record and PDMS in the ICU, the first step has been taken to establish the technical infrastructure, but these systems need to be optimized in interoperability and data quality to act as the basis for complex machine learning processes. To utilize the power of AI as soon as possible, hospital providers should focus on developing data science departments, and introduce standards in implementing novel CDSS tools to rapidly address technical, legal, ethical, and privacy issues.

# **Transdisciplinary Research and Development**

Clinical teams in ICUs are used to working closely together in multidisciplinary teams. This could be advantageous when adding further professions to the team for transdisciplinary research and the development of medical devices for intensive care medicine [36]. Our survey results show that ICU staff members are open to learning more about technology and are even willing to support product development in some cases. Thus, a clinical data scientist with formal medical training could be part of the ICU team as well as the product development team alongside engineers from a medical manufacturer [22,37]. This transdisciplinary approach should be piloted in further studies, to assess the effects on mutual exchange and innovation potential.

As much as the transdisciplinary approach is supported, blunt confidence in user feedback will mainly improve existing devices, as our study prominently indicates, which does not necessarily foster the discovery of disruptive technologies [38], such as avatar-based patient monitoring [39,40] or smart glasses [41]. More than cooperation, transdisciplinarity refers to the development of common theories, mutual observation, and search for challenges and needs [42]. Hackathons (weekend innovation events) are an excellent playground for transdisciplinary work, and participation should be encouraged and remunerated by medical manufacturers and hospital providers [43].

#### Limitations

With this survey study among ICU staff, we identified the most anticipated improvements for patient monitoring in the ICU from the user perspective. However, several limitations apply to this study. It is important to note that the developed questionnaire did not include questions of established reliability or validity; the data were collected at a single hospital in Germany; the number of participating physicians was small, making statements about group comparisons susceptible to coincidence; and the response rate was moderate. Due to the online collection of data, the participation of ICU staff with less technical affinity may have been reduced. Further studies including a sample size calculation and randomized sample collection would reduce the risk of bias.

Whether the findings (eg, introducing wireless patient monitoring sensors) actually lead to an improvement in working conditions and patients' quality of life or quality of care in the ICU can only be ascertained by further studies. Finally, a bias due to the deployment of the Vital Sync virtual patient monitoring platform in 1 of the 4 ICUs cannot be ruled out with certainty.

#### **Conclusion**

This survey study among ICU staff revealed anticipated key improvements for patient monitoring in intensive care medicine from the user perspective. We did not observe a proactive call to pioneer new technologies and integrate their respective digital gadgets (eg, smartwatch and AR) into clinical routine. Instead, ICU staff looked forward to improvements in the functionality of existing technologies. Particularly, hospital providers and medical device manufacturers should focus on reducing false alarms, implementing hospital alarm SOPs, introducing wireless sensors, preparing for CDSS based on AI, and enhancing the digital literacy of ICU staff. In the medium term, our results may contribute to the user-centered transfer of digital technologies into practice to alleviate challenges in intensive care medicine, such as those recently caused by COVID-19.

# Acknowledgments

We express our gratitude to the ICU staff for their participation in this study. We would further like to thank the German Research Foundation (DFG), the Open Access Publication Funds of the Charité – Universitätsmedizin Berlin, and the Einstein Center Digital Future as well as the Medtronic for providing the aforementioned devices free of charge.



#### **Authors' Contributions**

CS had the idea for shared decision allocation and initiated the implementation of remote patient monitoring in the intensive care unit. The study was conceived by ASP, CS, and FB. ASP conducted data acquisition, supported by LM and FS. ASP and MS analyzed the data, supported by HK, who provided expertise in statistics. ASP wrote the manuscript, supported by LM, MS, and FS. HK contributed to the study's design and interpretation of results from a psychologist's point of view. FB supervised all parts of the study. All authors critically reviewed and approved the manuscript.

#### **Conflicts of Interest**

CS and FB report funding from Medtronic. The other authors do not have conflicts to declare.

# Multimedia Appendix 1

Final questionnaire.

[XLSX File (Microsoft Excel File), 55 KB-Multimedia Appendix 1]

# Multimedia Appendix 2

Survey item medians and bootstrap CIs.

[XLSX File (Microsoft Excel File), 11 KB-Multimedia Appendix 2]

# Multimedia Appendix 3

Survey raw data.

[XLSX File (Microsoft Excel File), 22 KB-Multimedia Appendix 3]

# Multimedia Appendix 4

Distribution of item responses of physicians and nurses.

[PNG File, 3159 KB-Multimedia Appendix 4]

#### References

- 1. World Health Organization. URL: <a href="https://www.who.int/emergencies/diseases/novel-coronavirus-2019">https://www.who.int/emergencies/diseases/novel-coronavirus-2019</a> [accessed 2020-06-05]
- 2. De Georgia M, Loparo K. Neurocritical Care Informatics: Translating Raw Data into Bedside Action Internet. Berlin, Heidelberg: Springer Berlin Heidelberg; 2020.
- 3. Perez MV, Mahaffey KW, Hedlin H, Rumsfeld JS, Garcia A, Ferris T, et al. Large-Scale Assessment of a Smartwatch to Identify Atrial Fibrillation. N Engl J Med 2019 Nov 14;381(20):1909-1917. [doi: 10.1056/nejmoa1901183]
- 4. Koenig M. Telemedicine in the ICU. Basel, Switzerland: Springer International Publishing; 2019.
- 5. Michard F, Bellomo R, Taenzer A. The rise of ward monitoring: opportunities and challenges for critical care specialists. Intensive Care Med 2019 May 27;45(5):671-673. [doi: 10.1007/s00134-018-5384-5] [Medline: 30259073]
- 6. Weenk M, Koeneman M, van de Belt TH, Engelen LJ, van Goor H, Bredie SJ. Wireless and continuous monitoring of vital signs in patients at the general ward. Resuscitation 2019 Mar;136:47-53. [doi: 10.1016/j.resuscitation.2019.01.017] [Medline: 30685546]
- 7. De Georgia MA, Kaffashi F, Jacono FJ, Loparo KA. Information technology in critical care: review of monitoring and data acquisition systems for patient care and research. The Scientific World Journal 2015;2015:727694-727699 [FREE Full text] [doi: 10.1155/2015/727694] [Medline: 25734185]
- 8. Poncette A, Spies C, Mosch L, Schieler M, Weber-Carstens S, Krampe H, et al. Clinical Requirements of Future Patient Monitoring in the Intensive Care Unit: Qualitative Study. JMIR Med Inform 2019 Apr 30;7(2):e13064 [FREE Full text] [doi: 10.2196/13064] [Medline: 31038467]
- 9. Burns KEA, Duffett M, Kho ME, Meade MO, Adhikari NKJ, Sinuff T, et al. A guide for the design and conduct of self-administered surveys of clinicians. CMAJ 2008 Jul 29;179(3):245-252 [FREE Full text] [doi: 10.1503/cmaj.080372] [Medline: 18663204]
- 10. Eysenbach G. Improving the quality of Web surveys: the Checklist for Reporting Results of Internet E-Surveys (CHERRIES). J Med Internet Res 2004 Sep 29;6(3):e34 [FREE Full text] [doi: 10.2196/jmir.6.3.e34] [Medline: 15471760]
- 11. Wessel D, Attig C, Franke T. ATI-S An Ultra-Short Scale for Assessing Affinity for Technology Interaction in User Studies. 2019 Presented at: MuC'19: Proceedings of Mensch und Computer 2019; 2019; Hamburg, Germany. [doi: 10.1145/3340764.3340766]
- 12. Harris PA, Taylor R, Minor BL, Elliott V, Fernandez M, O'Neal L, REDCap Consortium. The REDCap consortium: Building an international community of software platform partners. J Biomed Inform 2019 Jul;95:103208. [doi: 10.1016/j.jbi.2019.103208] [Medline: 31078660]



- 13. Harris PA, Taylor R, Thielke R, Payne J, Gonzalez N, Conde JG. Research electronic data capture (REDCap)--a metadata-driven methodology and workflow process for providing translational research informatics support. J Biomed Inform 2009 Apr;42(2):377-381 [FREE Full text] [doi: 10.1016/j.jbi.2008.08.010] [Medline: 18929686]
- 14. R Core Team. R Foundation for Statistical Computing. Vienna, Austria: A language and environment for statistical computing; 2018. URL: <a href="https://www.R-project.org/">https://www.R-project.org/</a> [accessed 2020-06-05]
- 15. Wickham H. tidyverse: Easily Install and Load the Tidyverse. URL: <a href="https://CRAN.R-project.org/package=tidyverse">https://CRAN.R-project.org/package=tidyverse</a> [accessed 2020-03-09]
- 16. Lüdecke D, Bartel A, Schwemmer C, Powell C, Djalovski A. sjPlot: Data Visualization for Statistics in Social Science. URL: <a href="https://CRAN.R-project.org/package=sjPlot">https://CRAN.R-project.org/package=sjPlot</a> [accessed 2020-03-10]
- 17. Revelle W. 2020. psych: Procedures for Psychological, Psychometric, and Personality Research URL: <a href="https://CRAN.R-project.org/package=psych">https://CRAN.R-project.org/package=psych</a> [accessed 2020-03-26]
- 18. Bray A, Ismay C, Chasnovski E, Baumer B, Cetinkaya-Rundel M, Laderas T, et al. infer: Tidy Statistical Inference Internet. 2019. URL: <a href="https://CRAN.R-project.org/package=infer">https://CRAN.R-project.org/package=infer</a> [accessed 2020-03-10]
- 19. Duhm J, Fleischmann R, Schmidt S, Hupperts H, Brandt SA. Mobile Electronic Medical Records Promote Workflow: Physicians' Perspective From a Survey. JMIR mHealth uHealth 2016 Jun 06;4(2):e70 [FREE Full text] [doi: 10.2196/mhealth.5464] [Medline: 27268720]
- 20. Haukoos JS, Lewis RJ. Advanced statistics: bootstrapping confidence intervals for statistics with "difficult" distributions. Acad Emerg Med 2005 Apr 01;12(4):360-365 [FREE Full text] [doi: 10.1197/j.aem.2004.11.018] [Medline: 15805329]
- 21. Bach TA, Berglund L, Turk E. Managing alarm systems for quality and safety in the hospital setting. BMJ Open Qual 2018 Jul 25;7(3):e000202 [FREE Full text] [doi: 10.1136/bmjoq-2017-000202] [Medline: 30094341]
- 22. Pater CM, Sosa TK, Boyer J, Cable R, Egan M, Knilans TK, et al. Time series evaluation of improvement interventions to reduce alarm notifications in a paediatric hospital. BMJ Qual Saf 2020 Jan 20:2019. [doi: 10.1136/bmjqs-2019-010368] [Medline: 31959714]
- 23. Wilken M, Hüske-Kraus D, Röhrig R. Alarm Fatigue: Using Alarm Data from a Patient Data Monitoring System on an Intensive Care Unit to Improve the Alarm Management. Studies in Health Technology and Informatics 2019;273:281. [doi: 10.29007/5vpj]
- 24. Tscholl D, Handschin L, Rössler J, Weiss M, Spahn D, Nöthiger C. It's not you, it's the design common problems with patient monitoring reported by anesthesiologists: a mixed qualitative and quantitative study. BMC Anesthesiology 2019;19(1):a. [doi: 10.21203/rs.2.238/v2]
- 25. Glasin J, Henricson J, Lindberg L, Wilhelms D. Wireless vitals-Proof of concept for wireless patient monitoring in an emergency department setting. J Biophotonics 2019 Apr 13;12(4):e201800275. [doi: 10.1002/jbio.201800275] [Medline: 30306737]
- 26. Wallin MKEB, Wajntraub S. Evaluation of Bluetooth as a replacement for cables in intensive care and surgery. Anesth Analg 2004 Mar;98(3):763-767. [doi: 10.1213/01.ane.0000097186.99167.ba] [Medline: 14980934]
- 27. Paksuniemi M, Sorvoja H, Alasaarela E, Myllyla R. Wireless sensor and data transmission needs and technologies for patient monitoring in the operating room and intensive care unit. 2005 Presented at: 27th Annual International Conference of the IEEE Engineering in Medicine and Biology Society; 2005; Shanghai, China p. 5182. [doi: 10.1109/iembs.2005.1615645]
- 28. Chung HU, Rwei AY, Hourlier-Fargette A, Xu S, Lee K, Dunne EC, et al. Skin-interfaced biosensors for advanced wireless physiological monitoring in neonatal and pediatric intensive-care units. Nat Med 2020 Mar 11;26(3):418-429. [doi: 10.1038/s41591-020-0792-9] [Medline: 32161411]
- 29. Lambert DH. Cord Wraps Facilitate Patient Transfer. Anesthesia & Analgesia 2016;123(1):257. [doi: 10.1213/ane.00000000001376]
- 30. Koehler F, Koehler K, Deckwart O, Prescher S, Wegscheider K, Kirwan B, et al. Efficacy of telemedical interventional management in patients with heart failure (TIM-HF2): a randomised, controlled, parallel-group, unmasked trial. The Lancet 2018 Sep;392(10152):1047-1057. [doi: 10.1016/s0140-6736(18)31880-4]
- 31. Medtronic Vital Sync Virtual Patient Monitoring Platform. URL: <a href="https://www.medtronic.com/covidien/en-us/products/health-informatics-and-monitoring/vital-sync-virtual-patient-monitoring-platform-2-6.html">https://www.medtronic.com/covidien/en-us/products/health-informatics-and-monitoring/vital-sync-virtual-patient-monitoring-platform-2-6.html</a> [accessed 2019-01-15]
- 32. Philips. IntelliVue Mobile Caregiver. URL: <a href="https://www.usa.philips.com/healthcare/product/HCNOCTN197/">https://www.usa.philips.com/healthcare/product/HCNOCTN197/</a> intellivue-mobile-caregiver-mobile-app-for-patient-monitoring-data [accessed 2020-03-17]
- 33. Draeger. Mobile Patient Watch. URL: <a href="https://www.draeger.com/en\_sea/Hospital/Products/Medical-Systems-Solutions/Clinical-Applications/Mobile-Patient-Watch">https://www.draeger.com/en\_sea/Hospital/Products/Medical-Systems-Solutions/Clinical-Applications/Mobile-Patient-Watch</a> [accessed 2020-03-17]
- 34. Mlodzinski E, Stone DJ, Celi LA. Machine Learning for Pulmonary and Critical Care Medicine: A Narrative Review. Pulm Ther 2020 Jun 5;6(1):67-77 [FREE Full text] [doi: 10.1007/s41030-020-00110-z] [Medline: 32048244]
- 35. Komorowski M. Artificial intelligence in intensive care: are we there yet? Intensive Care Med 2019 Sep 24;45(9):1298-1300. [doi: 10.1007/s00134-019-05662-6] [Medline: 31236638]
- 36. Özcan E, Birdja D, Simonse L, Struijs A. Alarm in the ICU! Envisioning Patient MonitoringAlarm Management in Future Intensive Care Units. Basel, Switzerland: Springer International Publishing; 2019.



- 37. Hüske-Kraus D, Wilken M, Röhrig R. Measuring Alarm System Quality in Intensive Care Units. Zukunft der Pflege Tagungsband der 1. Clusterkonferenz 2018 2018:89-93. [doi: 10.29007/5vpj]
- 38. Cohen AB, Martin SS. Innovation without integration. NPJ Digit Med 2020 Feb 3;3(1):15 [FREE Full text] [doi: 10.1038/s41746-020-0220-z] [Medline: 32025575]
- 39. Garot O, Rössler J, Pfarr J, Ganter MT, Spahn DR, Nöthiger CB, et al. Avatar-based versus conventional vital sign display in a central monitor for monitoring multiple patients: a multicenter computer-based laboratory study. BMC Med Inform Decis Mak 2020 Feb 10;20(1):26 [FREE Full text] [doi: 10.1186/s12911-020-1032-4] [Medline: 32041584]
- 40. Tscholl DW, Rössler J, Handschin L, Seifert B, Spahn DR, Nöthiger CB. The Mechanisms Responsible for Improved Information Transfer in Avatar-Based Patient Monitoring: Multicenter Comparative Eye-Tracking Study. J Med Internet Res 2020 Mar 16;22(3):e15070 [FREE Full text] [doi: 10.2196/15070] [Medline: 32175913]
- 41. Romare C, Skär L. Smart Glasses for Caring Situations in Complex Care Environments: Scoping Review. JMIR mHealth uHealth 2020 Apr 20;8(4):e16055 [FREE Full text] [doi: 10.2196/16055] [Medline: 32310144]
- 42. Méndez F. Transdiscipline and research in health: science, society and decision making. Colomb Med (Cali) 2015 Sep 30;46(3):128-134 [FREE Full text] [Medline: 26600628]
- 43. Poncette A, Rojas P, Hofferbert J, Valera Sosa A, Balzer F, Braune K. Hackathons as Stepping Stones in Health Care Innovation: Case Study With Systematic Recommendations. J Med Internet Res 2020 Mar 24;22(3):e17004 [FREE Full text] [doi: 10.2196/17004] [Medline: 32207691]

#### **Abbreviations**

**AI:** artificial intelligence **AR:** augmented reality

ATI: Affinity for Technological Interaction CDSS: clinical decision support system COVID-19: coronavirus disease

ICU: intensive care unit

**PDMS:** patient data management system

QR: quick response

**SOP:** standard operating procedure

Edited by G Eysenbach; submitted 13.04.20; peer-reviewed by MA Bahrami, J Rössler; comments to author 30.04.20; revised version received 05.05.20; accepted 13.05.20; published 19.06.20

Please cite as:

Poncette AS, Mosch L, Spies C, Schmieding M, Schiefenhövel F, Krampe H, Balzer F Improvements in Patient Monitoring in the Intensive Care Unit: Survey Study

J Med Internet Res 2020;22(6):e19091 URL: http://www.jmir.org/2020/6/e19091/

doi: <u>10.2196/19091</u> PMID: <u>32459655</u>

©Akira-Sebastian Poncette, Lina Mosch, Claudia Spies, Malte Schmieding, Fridtjof Schiefenhövel, Henning Krampe, Felix Balzer. Originally published in the Journal of Medical Internet Research (http://www.jmir.org), 19.06.2020. This is an open-access article distributed under the terms of the Creative Commons Attribution License (https://creativecommons.org/licenses/by/4.0/), which permits unrestricted use, distribution, and reproduction in any medium, provided the original work, first published in the Journal of Medical Internet Research, is properly cited. The complete bibliographic information, a link to the original publication on http://www.jmir.org/, as well as this copyright and license information must be included.

