Original Paper

Web-Based Video-Coaching to Assist an Automated Computer-Tailored Physical Activity Intervention for Inactive Adults: A Randomized Controlled Trial

Stephanie Alley¹, PhD; Cally Jennings², PhD; Ronald C Plotnikoff³, PhD; Corneel Vandelanotte¹, PhD

Corresponding Author:

Stephanie Alley, PhD
Physical Activity Research Group
School of Human, Health and Social Sciences
Central Queensland University
Building 77
Bruce Highway
Rockhampton, 4701
Australia

Phone: 61 749232263 Fax: 61 749232265 Email: s.alley@cqu.edu.au

Abstract

Background: Web-based physical activity interventions that apply computer tailoring have shown to improve engagement and behavioral outcomes but provide limited accountability and social support for participants. It is unknown how video calls with a behavioral expert in a Web-based intervention will be received and whether they improve the effectiveness of computer-tailored advice.

Objective: The purpose of this study was to determine the feasibility and effectiveness of brief video-based coaching in addition to fully automated computer-tailored advice in a Web-based physical activity intervention for inactive adults.

Methods: Participants were assigned to one of the three groups: (1) tailoring + video-coaching where participants received an 8-week computer-tailored Web-based physical activity intervention ("My Activity Coach") including 4 10-minute coaching sessions with a behavioral expert using a Web-based video-calling program (eg, Skype; n=52); (2) tailoring-only where participants received the same intervention without the coaching sessions (n=54); and (3) a waitlist control group (n=45). Demographics were measured at baseline, intervention satisfaction at week 9, and physical activity at baseline, week 9, and 6 months by Web-based self-report surveys. Feasibility was analyzed by comparing intervention groups on retention, adherence, engagement, and satisfaction using *t* tests and chi-square tests. Effectiveness was assessed using linear mixed models to compare physical activity changes between groups.

Results: A total of 23 tailoring + video-coaching participants, 30 tailoring-only participants, and 30 control participants completed the postintervention survey (83/151, 55.0% retention). A low percentage of tailoring + video-coaching completers participated in the coaching calls (11/23, 48%). However, the majority of those who participated in the video calls were satisfied with them (5/8, 71%) and had improved intervention adherence (9/11, 82% completed 3 or 4 modules vs 18/42, 43%, P=.01) and engagement (110 minutes spent on the website vs 78 minutes, P=.02) compared with other participants. There were no overall retention, adherence, engagement, and satisfaction differences between tailoring + video-coaching and tailoring-only participants. At 9 weeks, physical activity increased from baseline to postintervention in all groups (tailoring + video-coaching: +150 minutes/week; tailoring only: +123 minutes/week; waitlist control: +34 minutes/week). The increase was significantly higher in the tailoring + video-coaching group compared with the control group (P=.01). No significant difference was found between intervention groups and no significant between-group differences were found for physical activity change at 6 months.

Conclusions: Only small improvements were observed when video-coaching was added to computer-tailored advice in a Web-based physical activity intervention. However, combined Web-based video-coaching and computer-tailored advice was



¹Physical Activity Research Group, School of Human, Health and Social Sciences, Central Queensland University, Rockhampton, Australia

²Alberta Center for Active Living, Faculty of Physical Education and Recreation, University of Alberta, Edmonton, AB, Canada

³Priority Research Centre for Physical Activity and Nutrition, Faculty of Health and Medicine, University of Newcastle, Callaghan, Australia

effective in comparison with a control group. More research is needed to determine whether Web-based coaching is more effective than stand-alone computer-tailored advice.

Trial Registration: Australian New Zealand Clinical Trials Registry (ACTRN): 12614000339651; http://www.anzctr.org.au/TrialSearch.aspx?searchTxt=ACTRN12614000339651+&isBasic=True (Archived by WebCite at http://www.webcitation.org/6jTnOv0Ld)

(J Med Internet Res 2016;18(8):e223) doi: 10.2196/jmir.5664

KEYWORDS

motor activity; health promotion; chronic disease; e-counseling; Internet

Introduction

Physical activity improves physical and mental health and significantly lowers the risk of noncommunicable disease, including cardiovascular disease, diabetes, and cancer [1]. Australian guidelines recommend 150-300 minutes of moderate-intensity activity each week, over 5 days, to receive health benefits and reduce the risk of noncommunicable disease [2]. Despite this, less than 50% of Australians meet these recommendations [3]. As such, there is a need for effective and affordable physical activity interventions with a broad reach.

Health behavior change interventions delivered via the Web have the potential to reach a large audience at low cost, due to the majority of Australians (92%) having access to the Web [4]. Furthermore, they are convenient for participants and enable the content to be delivered in a nonconfrontational manner [5-7]. Many studies have found Web-based physical activity interventions to be effective in the short term. For example, reviews of Web-based physical activity interventions have found more than half of controlled trials to report positive physical activity outcomes [8,9]. However, problems with low engagement and high dropout rates lead to small and short-term behavior changes [8,10]. Furthermore, many interventions struggle to reach those most in need of increasing their physical activity [8,10-12]. Personalized health advice through coaching sessions or computer-tailored feedback engages participants and improves the effectiveness of Web-based health behavior interventions [13-15]. Both Web-based coaching sessions and computer-tailored advice provide support similar to traditional face-to-face coaching sessions, at a lower cost with fewer geographical restrictions [13,16].

Coaching is defined as facilitating health behavior change through interactions between a health professional (coach) and a client [17]. Web-based coaching sessions are most similar to traditional face-to-face coaching as they provide personal interaction. Coaching in Web-based physical activity interventions improves participants' perceptions of their social support, which is associated with greater levels of behavior change [18,19]. The Social Cognitive Theory stipulates that the acquisition of a new behavior is influenced by the individuals' cognitive factors (eg, attitude), behavioral factors (eg, skills), and contextual factors including reinforcement, instructions, and social norms [20]. Including coaching in a Web-based intervention addresses the otherwise overlooked social contextual factors that play an important role in behavior change [20].

Advances in Internet technology and broadband capacity now allow the option of delivering coaching sessions via free Web-based video-calling programs, which allow participants to view the coach and engage in a verbal discussion. The popular video-calling programs Skype, Google Hangouts, and FaceTime are encrypted, which ensures privacy of participant information [21]. Video-coaching facilitates higher engagement, feelings of accountability, and social support, and reduces the risk of misunderstandings compared with emails and instant messaging [22,23]. Video-coaching has been found to be effective in producing changes in parenting behavior [24], to have a high feasibility for smoking cessation [25], and a high feasibility for supporting in-home rehabilitation in the elderly [26]. However, no studies have used video-coaching as part of a Web-based physical activity program. Despite the potential of Web-based video-coaching, its reliance on the time of a behavior change expert leads to higher implementation costs compared with fully automated computer-tailored advice.

Computer tailoring can deliver personalized advice at a low cost by using a computer-based expert system to automatically deliver feedback to participants' responses to a Web-based questionnaire [13]. Computer-tailored physical activity advice is preferred by participants, leads to greater attention [27], and improved health behavior outcomes compared with generic health advice [14]. Although the effectiveness of computer tailoring is well established and it has the benefit of providing personalized advice to large numbers at low cost, it is unknown whether it could be more effective with an element of human support.

To our knowledge, no health behavior interventions have computer-tailored advice with Web-based video-coaching. This approach may improve intervention outcomes by utilizing the benefits of both methods. Providing computer-tailored advice can limit the time required from a video-coach, therefore limiting costs, as well as reducing reliance on the knowledge and expertise of the coach. A brief coaching session can add an element of social support, as well as further explanation, personalization, and interpretation of theory-based computer-tailored advice received by participants at an earlier time. It is unknown whether brief video-coaching sessions to reiterate computer-tailored physical activity advice are feasible in terms of retention, adherence, engagement, and satisfaction. It is also unknown whether they lead to improved physical activity and quality of life compared with stand-alone computer-tailored advice. Therefore, this study explores the feasibility and effectiveness of a brief Web-based coaching



session in addition to computer-tailored advice for inactive adults.

The first aim of the study was to determine the feasibility of brief video-coaching, when used to discuss previously received computer-tailored physical activity advice, in a stand-alone Web-based intervention for inactive adults. Feasibility was determined by adherence and satisfaction of the coaching sessions and comparing intervention retention, adherence, website engagement, and satisfaction of the tailoring + video-coaching and tailoring-only groups. The second aim was to test the effectiveness of the video-coaching sessions in terms of physical activity and quality of life outcomes. It was hypothesized that computer tailoring in combination with video-coaching would result in greater retention, adherence, engagement, and satisfaction with the intervention, compared with a computer-tailored-only group and a waitlist control group. It was also hypothesized that computer tailoring and video-coaching would result in greater improvements in quality with life and physical activity compared computer-tailored-only group and a waitlist control group.

Methods

Research Procedure

A detailed account of the methods can be found in the protocol paper [28] and a consort eHealth checklist for the paper can be found here (Multimedia Appendix 1) [29]. The recruitment methods, participant eligibility, protocol, intervention description, measures, and data analysis are summarized below.

Recruitment

Print advertising and Web advertising were used to recruit participants from a number of Australian metropolitan and regional cities (Sydney, Melbourne, Perth, Brisbane, Rockhampton, Bundaberg, Mackay, and Townsville). Print advertising included newspaper advertisements and articles, posters and leaflets displayed in health clinics, and leaflets distributed to peoples' homes. The Web advertising included links displayed on community websites and paid advertisements on Google and Facebook. Ethics approval was received from the Central Queensland University Human Research Ethics Committee (H13/04-044), before recruitment took place from March 2014 to January 2015. This study is registered with the Zealand Clinical Australian New Trials Registry (ACTRN12614000339651).

Participants

People were eligible to participate if they were English-speaking Australian adults (older than 18 years). Participants were excluded if they were pregnant, at risk of injury or ill health from their increasing physical activity (as assessed by the Physical Activity Readiness Questionnaire), or if they were already meeting the physical activity recommendations (as assessed via a single item asking if participants participated in 30 minutes of physical activity on most days). It is likely that the intervention attracted participants with a high Internet literacy.



Central Queensland University, was available on the landing page of the intervention website (Multimedia Appendices 2 and 3). To assess individuals' eligibility, how they heard about the program, and collect contact details, a screening questionnaire was delivered through the intervention website. Eligible participants were randomly assigned based on a sequence (not concealed) of random numbers between 1 and 3 to one of three study arms: tailoring + video-coaching, tailoring-only, or waitlist control. This was done in blocks of 15 participants. SA generated the random allocation sequence and assigned participants to groups. Participants remained blinded to their condition until after completing all baseline measures. Participants began the intervention on the Monday following their recruitment. The consent form and then baseline questionnaire were administered through the intervention website for all groups. Upon completing the baseline questionnaire, the intervention groups received module 1 of their personalized advice, whereas the control group received nothing. The intervention "My Activity Coach" delivered 1 module of computer-tailored advice every 2 weeks over 8 weeks (4 modules in total). During the weeks where no new modules were received, participants in the tailoring + video-coaching group received a brief coaching session through a Web-based video-calling program (eg, Skype) to reiterate the advice received in their previous module. Participants in the tailoring-only group received an email reminding them of the tailored advice they received in the previous module to ensure both intervention groups received the same number of contacts. Participants in the waitlist control group were given the opportunity to participate in the intervention without coaching after they completed the final questionnaire. Questionnaires were administered through the intervention website immediately after the end of the intervention (week 9) and 6 months after the end of the intervention. Participants had to log in to complete each survey, which ensured they were only completed once. The week 9 questionnaires were collected from June 2014 to March 2015. It was not possible to blind researchers to participants' group assignment after they had completed the baseline questionnaire. Participants were blinded to their group assignment only when completing their baseline questionnaire. The consent sheet explained the 2 interventions and therefore it is possible that participants worked out whether they were in the intervention of interest or comparator. Participants who completed all surveys went in the draw to win 1 of 30 pedometers, 6 Fitbits, and 3 heart rate monitors. Because many individuals began but failed to complete the screening questionnaire, we tested conducting the screening questionnaire by phone (after receiving an ethics amendment from the Central Queensland University's Human Research Ethics Committee). This was done for 15 prospective participants and discontinued because of failure to increase screening completions. The Web-based booking system for coaching participants was changed halfway through the trial as the first booking system was discontinued. No other changes to the protocol were carried out during the trial.

Information about the study, including the affiliation with



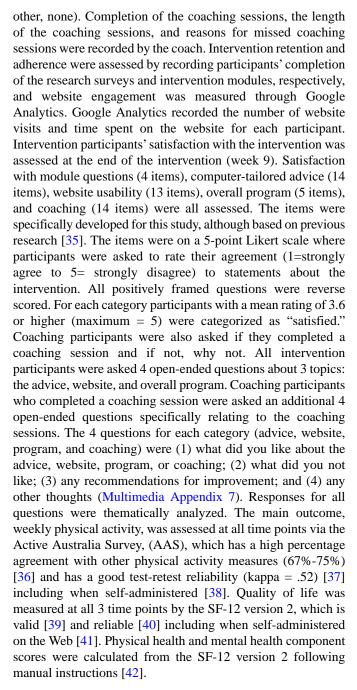
Intervention

The 8-week "My Activity Coach" Web-based intervention delivered a new module of tailored advice to participants every 2 weeks [30]. Each module required participants to complete a brief Web-based questionnaire about their physical activity and psychosocial correlates of physical activity. Feedback was then provided based on their responses to the questionnaire (Multimedia Appendices 4 and 5). Participants received up to 4 reminder emails and a reminder phone call when they did not complete the survey required for each module. The tailored advice was based on behavior change theory (Theory of Planned Behavior [31]) and communication theory (Elaboration Likelihood Model [32]). Each module began with a graph including bars to represent participants' current physical activity, their physical activity during the previous modules, as well as the minimum and optimal physical activity recommendations. Module 1, titled "Are you active enough," explained the physical activity recommendations and health benefits of physical activity tailored to their body mass index (BMI), age, and level of physical activity. The module ended with a suggested goal (based on their current activity level) to work toward until the next module. Module 2, titled "Let's set some goals," provided participants with information on goal setting and action planning. Module 3, titled "Physical activity and your environment," delivered tailored information on using participants' social and physical environments to increase their physical activity. Module 4, titled "Staying active," addressed relapse prevention. Participants also received tailored advice on their perceived benefits and barriers to being active and self-efficacy to become more active throughout the modules. The modules and intervention website were adapted from an earlier 2-module Web-based intervention with computer-tailored advice for inactive adults [33]. Focus groups were conducted to inform development of this prior intervention [34]. Updates were conducted by a website developer who also created the original intervention website.

An action-planning tool became available to participants after module 2. The tool allowed participants to create an action plan for up to 4 activities (specifying where, when, for how long, and with whom they will be active over the following 2 weeks). Participants could print a calendar-based overview of their action plan (Multimedia Appendix 6). The coaching group's 10- to 15-minute biweekly video-coaching sessions were conducted through a Web-based video-calling program of participants' choice (eg, Skype, Google Hangouts, Yahoo Messenger, and FaceTime). During the session the activity coach commented on the tailored advice participants received in the module from the previous week, answered any questions participants had, and provided encouragement, support, and accountability.

Measures

Participants' demographics including sex, age, BMI, household income (less than AUD \$31,200, AUD \$31,200-\$77,999, more than AUD \$78,000), education (less than secondary, secondary, further education), and employment (full time, part time or casual, and not in paid employment) were assessed in the baseline survey. Participants were also asked if they used a video-calling program (Skype, Google Hangouts, FaceTime,



Data Analysis

Baseline demographics for participants in each trial arm (tailoring + video-coaching, tailoring-only, and control) are presented (Table 1). The demographics of completers versus dropouts, as well as coaching participants who did versus did not complete a coaching session, were compared using chi-square and *t* tests. To test feasibility of the coaching sessions, completion of the coaching sessions, the length of the coaching sessions, and reasons for missed coaching sessions were presented. Next, the 2 intervention groups, as well as coaching participants who did versus did not complete a coaching session, were compared on retention (dropouts vs completers) and adherence (completed 1-2 modules vs 3-4 modules) using a chi-square test, number of website visits and time spent on the website using *t* tests, and satisfaction scores (satisfied vs neutral or not satisfied) using a chi-square test. To test effectiveness,



longitudinal data were analyzed using intention-to-treat principles. Physical activity, mental health score, and physical health score were each modeled using linear mixed models with time (baseline, week 9, and 6 months) as a repeated factor, fixed effects of time and group (control, tailoring-only, tailoring + video-coaching), and a time by group interaction (Table 2). Significance level was set to P<.05.

Sample Size

Sample size calculations demonstrated that a sample size of 300, or 100 in each study arm, was required to detect between-group differences in physical activity from baseline to postintervention using linear mixed models [43]. This calculation was based on the alpha level of \leq .05 (80% power) and a small effect size (0.43) and 25% attrition, which are common in similar interventions [10].

Results

Flow of Participants

Of the 239 randomly assigned participants, 154 completed the baseline questionnaire and at least one of the intervention modules. Of these, 84 participants completed the postintervention survey at week 9 (55% retention). A total of 59 participants completed the 6-month follow-up questionnaire (38% retention). There were no demographic differences between those who completed the week 9 survey and those who did not. The majority of participants were recruited through Facebook (63%), and small percentages were recruited through Google (8%), a newspaper article (6%), letterbox drops (5%), family or friend (5%), leaflets (5%), posters (4%), community websites (3%), and newspaper advertisements (1%). Figure 1 presents the flow of participants through the trial.



Table 1. Baseline characteristics, physical activity, and quality of life by group assignment

Variables		Tailoring + video coaching	Tailoring only	Control	
Sex n=154, n (%)					
	Male	16 (30)	14 (25)	7 (16)	
	Female	37 (67)	42 (75)	38 (84)	
Employment n=151 ^a , n (%))				
	Full time	19 (37)	21 (38)	18 (40)	
	Part time or casual	10 (19)	10 (19)	9 (20)	
	Not in paid employment	23 (44)	23 (43)	18 (40)	
Education n=151 ^a , n (%)					
	Less than secondary	2 (4)	0 (0)	0 (0)	
	Secondary	8 (15)	10 (19)	6 (13)	
	Further education	42 (81)	44 (81)	39 (87)	
Income n=112 ^b , n (%)					
	More than AUD \$78,000	21 (55)	14 (36)	21 (60)	
	AUD \$31,200-\$77,999	11 (29)	17 (44)	6 (17)	
	Less than AUD \$31,199	6 (16)	8 (20)	8 (23)	
Uses Web-based video-calli	ng n=151 ^a , n (%)				
	Yes	51 (63)	53 (68)	63 (79)	
	No	30 (37)	25 (32)	17 (21)	
Age (years), n=154		55.26 (10.93)	52.18 (11.53)	55.18 (13.45)	
BMI ^c , n=150 ^d , M(SD)		32.08 (7.43)	31.58 (7.43)	29.97 (6.75)	
Baseline total physical activity (minutes/week), n=151, M(SD)		189.52 (214.30)	152.87 (174.33)	160.44 (191.23)	
Week 9 total physical activity (minutes/week), n=83, M(SD)		387.83 (264.89)	315.17 (264.39)	211.00 (164.16)	
6-month total physical activity (minutes/week), n=59, M(SD)		419.52 (77.109)	319.71 (164.77)	305.00 (315.86)	
Baseline mental health score, n=148, M(SD)		46.10 (1.30)	41.36 (12.27)	42.74 (1.78)	
Week 9 mental health score, n=82, M(SD)		48.97 (10.27)	30.03 (6.12)	45.19 (10.50)	
6-month mental health score, n=59, M(SD)		48.16 (12.11)	43.90 (10.34)	44.94 (11.84)	
Baseline physical health score, n=146, M(SD)		46.90 (10.17)	51.92 (8.28)	48.62 (8.98)	
Week 9 physical health score, n=78, M(SD)		46.88 (12.05)	51.48 (6.95)	47.32 (9.37)	
6-month physical health score, n=59, M(SD)		46.60 (10.22)	52.38 (5.47)	48.18 (10.46)	

^aBaseline data (employment, education, video calling use and BMI) were lost for 3 participants.

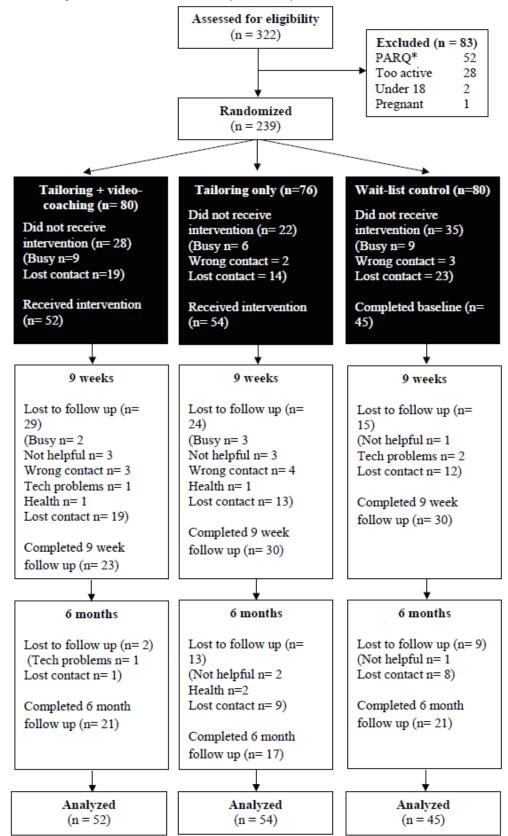


^bA total of 39 respondents chose not to disclose their income.

^cBMI: body mass index.

^d BMI was lost for four participants.

Figure 1. Participant flow through the intervention trial. *PARQ: Physical Activity Readiness Questionnaire.



Sample Characteristics

The majority of participants were female (117/154, 76.0%) and were on average 54 years of age. Just under half (64/151, 43%) were not in paid employment and the majority (125/151, 82.8%)

had completed a higher education course. Less than half (n=60/151, 39.7%) of participants were physically active and on average participated in 168 minutes of physical activity. The average BMI was 31, which is in the obese range. The majority (n=106/151, 70.2%) used a video-calling program.



Coaching Adherence and Satisfaction

Coaching participants had low adherence to the coaching sessions. Just under half of coaching group completers (11/23, 48%) and less than a quarter of all coaching participants (11/52, 21%) completed 1 coaching session. There were no demographic differences between those who participated in a coaching session and those who did not. Of the coaching participants who did not do a coaching session, 8 wanted a second chance to do a session but did not book or show up the second time, 7 refused to do one, 4 were too busy, 7 had technical difficulties, 2 had injuries, and contact was lost with 13. Of those who participated in at least 1 coaching session, an average of 2.4 sessions were completed, the average coaching session length was 10.4 minutes, and 15% of the coaching calls were interrupted with technical difficulties. A total of 8 coaching participants (8/52, 15%) completed the coaching satisfaction questions. The majority were satisfied with the coaching sessions (n=5/8, 71.4%). In response to open-ended coaching questions, participants said the sessions held them accountable (n=3), appreciated the support (n=1), appreciated the information (n=1), liked the structure (n=1), and liked talking about exercise that suits them (n=1). However, some had technical problems (n=2) and would have preferred to use a phone (n=1).

Intervention Adherence and Retention

Retention did not differ between intervention groups (χ^2_1 = 4.7, P=.11). Participants who completed at least 1 coaching session had a higher percentage of week 9 survey completers (n=8/11, 73%), compared with other intervention participants (n=50/95, 53%), but this difference was not significant (χ^2_1 = 1.6, P=.21). Just under half (n=50/106, 47%) of participants completed at least 3 of the 4 intervention modules. Intervention adherence was similar for the tailoring + video-coaching group and the tailoring-only group (χ^2_1 = 2.1, P=.15); however, significantly more participants who participated in the coaching sessions completed at least 3 of the 4 intervention modules (n=9/11, 82%) compared with other intervention participants (n=41/95, 43%; χ^2_1 = 6.0, P=.01).

Website Engagement

The average website visits and minutes spent on the website for the intervention groups were 7.53 (SD 7.14) and 87.07 (SD 77.33) minutes, respectively. The average number of website visits was similar for the tailoring + video-coaching group and the tailoring-only group ($t_{1,103}$ = 0.05, P=.96). Average minutes spent on the website was higher for the tailoring + video-coaching group (mean 99.58 minutes, SD 95.71) than the tailoring-only group (mean 75.25 minutes, SD 52.90), but this was not significantly different (t_{1103} = 1.60, P=.11). Participants

who completed the coaching sessions spent a significantly longer time (t_{1103} = 2.73, P=.02) on the intervention website (mean 174.64 minutes, SD 110.11) compared with other intervention participants (mean 77.84 minutes, SD 67.48). Participants who completed the coaching sessions also visited the website more frequently (mean 10.20, SD 3.85) compared with other intervention participants (mean 7.25, SD= 7.36), but this difference was not significant (t_{1103} = 1.24, P=.22).

Satisfaction

More than two-thirds of the participants were satisfied with the overall program (n=36/53, 68%), while the majority of participants were satisfied with the website usability (n=40/53, 77%), the computer-tailored advice (n=38/53, 76%), and the module questions (n=48/53, 91%). There was no difference between intervention groups on program satisfaction scores (χ^2_1 = 0.14, P=.71). A higher percentage of those who participated in the coaching sessions (n=7/8, 88%) were satisfied with the program compared with other participants (n=29/45, 64%); however, this difference was not statistically significant (χ^2 = 1.66, P=.20).

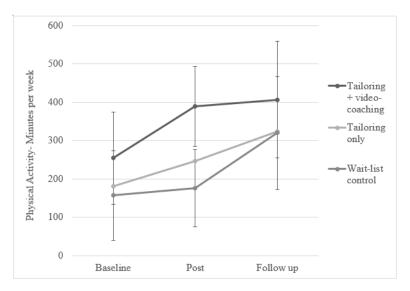
In response to open-ended questions on the overall program, participants mentioned that they liked the convenience (n=4), ease of use (n=4), the information (n=5), emails (n=2), found it motivating (n=5), and liked the accountability (n=2). Participants also mentioned that they would like more contact with a real person (n=7) and thought there were too many questions (n=2). In response to the questions on the advice, participants mentioned that it was easy to understand (n=12), was concise (n=4), laid out well (n=4), was nonjudgmental (n=2), and liked the personalization (n=2). However, some participants thought it was not personalized enough (n=11), did not like the Web-based format (n=4), and learned nothing new (n=2). In response to open-ended questions on the website, some participants mentioned that the website was easy to use (n=14), whereas others thought it was hard to use (n=5). Lastly, some participants thought the website could use more visuals and interesting links (n=6).

Physical Activity

Physical activity (minutes/week) improved from baseline to postintervention (week 9) and from baseline to follow-up (6 months) in all groups (Table 2,Figure 2). According to the linear mixed models analysis, the increase in physical activity from baseline to postintervention in the tailoring + video-coaching group in comparison with the control group was significant (Table 2). No significant difference was found between the intervention groups (Table 2). No significant differences were found between groups on physical activity changes from baseline to follow-up at 6 months.



Figure 2. Mean physical activity at baseline, week 9 (post intervention), and 6 months (follow-up), unadjusted. Baseline n=151, postintervention n=83, and follow-up n=59. Note: 95% confidence intervals presented for the coaching and control groups only.



Quality of Life

Physical health scores remained relatively constant across each time point (Table 2). Mental health scores remained relatively constant in the control and tailoring + video-coaching group;

however, mental health scores dropped in the tailoring-only participants at postintervention (Table 2).

As such, the linear mixed models analysis indicated a significant difference in mental health between both intervention groups from baseline to postintervention (Table 2).

Table 2. Physical activity, mental health, and physical health changes by group: results of intention-to-treat analysis using linear mixed models

•				, ,			
Outcome variables	Baseline to postintervention			Baseline to follow-up			
	Estimate ^a	P value	Cohen's d	Estimate ^a	P value	Cohen's d	
Physical activity (n=151)						-	
Tailoring + video-coaching versus control	140.94 (-254.01 to -27.87)	.01	0.55	66.16 (-244.55 to 112.24)	.46	0.19	
Tailoring + video-coaching versus tailoring-only	35.39 (-148.50 to 77.71)	.54	0.11	-25.16 (-211.74 to 161.43)	.79	0.18	
Mental health (n=148)							
Tailoring + video-coaching versus control	0.04 (-5.87 to 5.94)	.99	0.22	0.36 (-5.65 to6.38)	.90	0.22	
Tailoring + video-coaching versus tailoring-only	-13.18 (-19.10 to -7.26)	.00	0.91	1.43 (-4.91 to 7.77)	.65	0.34	
Physical health (n=146)							
Tailoring + video-coaching versus control	-2.97 (-7.16 to 1.22)	.16	0.41	-2.07 (-6.34 to 2.20)	.34	0.43	
Tailoring + video-coaching versus tailoring-only	-2.58 (-7.00 to 1.83)	.25	0.33	0.16 (-4.32 to 4.65)	.94	0.03	

^aEstimate of tailoring and video-coaching group's change in the dependent variable in comparison with control and tailoring-only. Higher scores represent greater improvements than the comparison group.

Discussion

Feasibility

The first aim of this study was to determine the feasibility of Web-based video-coaching sessions. The low participation and high satisfaction with the coaching sessions suggests that the majority of people participating in Web-based physical activity

interventions are reluctant to talk to a coach using a video-calling program, but those who do find it worthwhile. The low participation in the coaching sessions could be explained by the high percentage of coaching participants (37%) who do not use video-calling software. This may be due to the older age of the participants who are less comfortable with technology [4]. Phone calls may have also been received better in this sample. The lower intervention adherence in the



video-coaching + tailoring group also suggests that increasing participant burden through an additional video-coaching component may reduce feasibility. The high satisfaction of the video-coaching sessions adds to past research findings of high satisfaction of coaching sessions conducted over the phone [44]. An important reason for the high satisfaction could be the accountability provided through the coaching sessions, as this was the most frequently given positive feedback for the sessions.

The two most common negative comments about the overall program were the lack of personal contact and that it was not personalized enough. Therefore, it is not surprising that those participants who participated in coaching sessions reported higher levels of program satisfaction. Participant satisfaction leads to improved engagement, which is important for intervention effectiveness [45]. In support of this, the participants who completed the coaching sessions were not only more satisfied with the program, but had significantly higher retention, higher adherence, and spent a significantly longer time on the website. This is in line with past research, demonstrating that personal contact in a Web-based intervention improves engagement [46,47]. However, it is possible that the coaching sessions are only effective in some people, and that the coaching sessions in this study may have retained a subsample of participants who were frequent Web users and therefore familiar with video-calling software or were more motivated to begin with. Due to the low participation in the coaching sessions, there were no significant differences in overall retention, adherence, engagement, and satisfaction between the 2 intervention groups. Web-based interventions with computer-tailored advice and coaching sessions may increase retention, adherence, engagement, and satisfaction, but only if they can convince participants to participate in the coaching sessions.

Effectiveness

The second aim of this study was to assess the effectiveness of the coaching sessions, by comparing physical activity and quality of life changes of the tailoring + video-coaching group with the tailoring-only and control groups. After the 8-week intervention period there was a significant treatment effect of the tailoring + video-coaching physical activity intervention on physical activity compared with no intervention. The improvement in physical activity compared with the control group (116 minutes per week, unadjusted) resulted in a moderate effect size and is considered clinically significant because of the large health effects seen from doing even small amounts of physical activity [48]. This finding is in line with findings that activity counseling over the phone [49], via email [50], and computer-tailored advice [13] improve participants' physical activity in comparison with a control group. Few studies have specifically tested the effectiveness of counseling through video calls in physical activity interventions. Pilutti et al [51] found that video-coaching to promote physical activity in patients with multiple sclerosis was effective. However, the coaching group's significant improvement in physical activity compared with the control group, in our study, could be due to the computer-tailored advice.

The tailoring + video-coaching group participants improved their physical activity 27 minutes per week (unadjusted) more in comparison with the tailoring-only group; however, no significant between-group differences were found. The availability of human support may have improved the overall physical activity of the tailoring + video-coaching group. Participants who needed to discuss their computer-tailored advice were able to. Limited studies have compared the effectiveness of coaching in addition to computer-tailored advice. Van Hoye et al [52] compared physical activity self-monitoring with and without additional face-to-face coaching sessions. They found that the coaching group had significantly greater physical activity improvements than the self-monitoring only group. An earlier study tested the effectiveness of email coaching in addition to a basic Web-based weight loss intervention [53]. The email-coaching group had significantly greater weight loss outcomes than the Web-based intervention only group. However, the effectiveness of coaching found in these studies may be due to the minimal nature of the comparison interventions (generic physical activity information + self-monitoring). The physical activity advice given in our study was highly tailored to participants' physical activity behavior, demographics, and psychosocial correlates of physical activity. This feedback might be enough to optimize physical activity outcomes (as demonstrated by a 172 minutes/week increase in physical activity in this group). The lack of significant differences between the intervention groups could also be due to low adherence to the coaching sessions, which may have reduced the effectiveness of the intervention in the tailoring + video-coaching group. The detailed computer-tailored advice may have discouraged participants to adhere to their coaching sessions as they were satisfied with the computer-tailored advice. Core intervention content may need to be delivered in the coaching sessions to promote higher adherence. Therefore, more research is needed to determine whether Web-based coaching is more effective than stand-alone computer-tailored advice.

The physical activity levels in the tailoring + video-coaching and tailoring-only groups were maintained at 6 months. There were, however, no significant between-group differences in physical activity changes from baseline to 6 months. This was due to the control group participants increasing their activity from 9 weeks to 6 months after the intervention. The absence of between-group physical activity changes at 6 months after the intervention is not uncommon in physical activity interventions; however, it is usually due to the intervention group's decline in physical activity rather than a physical activity increase in the control group [54].

There were no differences the physical health component of quality of life over time for any of the groups. This may be due to the sample not being large enough to detect subtle improvements or the overall high level of physical activity and physical health in the sample at baseline. Although previous studies have established a positive association between physical activity and quality of life [55], the effect of increased physical activity on quality of life is mainly seen in clinical samples that have a lower quality of life at baseline [56]. The significant reduction in quality of life in relation to mental health in the



tailoring-only group from baseline to postintervention in comparison was unexpected, as this group's participants did increase their physical activity at a clinically significant level and previous studies have associated this with an increase in quality of life [55].

Limitations

Limitations of the research include self-reported physical activity, which may be subject to social desirability bias. Participants and researchers were not blinded to group assignment, which may have biased results. The sample was predominantly female, white, and educated. Therefore, the results may not be generalizable to males, other cultures, and low socioeconomic groups. A high percentage of the sample was not in paid employment when compared with the Australian population data (43% vs 33%) [57]. This may be due to the high percentage of females and the older age of the participants. It could also be due to the people not in paid employment having more time to participate. Therefore, the results may not be generalizable to people in paid employment.

Furthermore, 40% of the participants were physically active at baseline despite the target group being inactive adults. This is not uncommon in physical activity studies [58], although results may not be generalizable to physically inactive Australians who are most in need of increasing their activity. The sample may have a high level of computer and Internet literacy as the majority of participants were reached through Facebook. Therefore, the findings may not be fully generalizable to people with a lower computer and Internet literacy. The additional

phone calls the coaching participants received encouraging them to complete the coaching calls may have affected their physical activity levels. However, this is expected to be minimal due to the phone discussion being focused on scheduling the coaching call rather than their physical activity. Objective measurement of physical activity (eg, accelerometry) is needed to confirm the findings of this study. Although we were able to detect a difference in physical activity changes between the tailoring + video-coaching and tailoring-only groups, the analysis was underpowered to detect other differences between the groups as the required sample size of 100 per group was not met. The low retention is also a significant limitation. Low retention is common in Web-based programs, potentially due to the minimal face-to-face contact through either recruitment or the intervention. Similar retention rates have been observed in other Web-based health behavior interventions [59,60]. Retention is likely to be even lower outside of a randomized controlled trial setting that included reminder calls from researchers.

Conclusions

Combined Web-based video-coaching and computer-tailored advice was effective in comparison with a control group; however, only small nonsignificant improvements were seen when video-coaching was included in addition to computer-tailored advice in a Web-based physical activity intervention. Only a small percentage of participants adhered to Web-based video-coaching sessions, but those who participated were highly satisfied and more engaged in the intervention. Further research should investigate how adherence to Web-based coaching sessions can be improved.

Acknowledgments

Project and personal support for SA was provided by the National Health and Medical Research Council of Australia (ID 1055804). RCP is supported by a Salary Award from the National Health and Medical Research Council of Australia. CV (ID 100427) is supported by a Future Leader Fellowship from the National Heart Foundation of Australia.

Conflicts of Interest

None declared.

Multimedia Appendix 1

CONSORT-EHEALTH checklist V1.6.2 [29].

[PDF File (Adobe PDF File), 721KB-Multimedia Appendix 1]

Multimedia Appendix 2

Intervention landing page.

[PNG File, 158KB-Multimedia Appendix 2]

Multimedia Appendix 3

Participant information sheet.

[PDF File (Adobe PDF File), 34KB-Multimedia Appendix 3]

Multimedia Appendix 4

Tailored advice with graph.



[PNG File, 541KB-Multimedia Appendix 4]

Multimedia Appendix 5

Text-only tailored advice.

[PNG File, 76KB-Multimedia Appendix 5]

Multimedia Appendix 6

Action plan output.

[PNG File, 125KB-Multimedia Appendix 6]

Multimedia Appendix 7

Satisfaction survey.

[PDF File (Adobe PDF File), 103KB-Multimedia Appendix 7]

References

- 1. Lee I, Shiroma EJ, Lobelo F, Puska P, Blair SN, Katzmarzyk PT, Lancet Physical Activity Series Working Group. Effect of physical inactivity on major non-communicable diseases worldwide: an analysis of burden of disease and life expectancy. Lancet 2012 Jul 21;380(9838):219-229 [FREE Full text] [doi: 10.1016/S0140-6736(12)61031-9] [Medline: 22818936]
- 2. Department of Health, Australian Government. Canberra; 2014. Australia's Physical Activity & Sedentary Behaviour Guidelines for Adults (18-64 years) URL: http://www.health.gov.au/internet/main/publishing.nsf/content/health-publith-strateg-phys-act-guidelines [accessed 2016-08-02] [WebCite Cache ID 6jTXNw9Zl]
- 3. Australian Bureau of Statistics. Canberra: ABS; 2013. Australian Health Survey: First Results, 2011-12 URL: http://www.abs.gov.au/ausstats/abs@.nsf/Lookup/4364.0.55.001main+features12011-12 [accessed 2016-08-02] [WebCite Cache ID 6iTYteRKi]
- 4. Australian Communications and Media Authority. Canberra: ACMA; 2015. Australians embrace a digital life URL: http://www.acma.gov.au/theACMA/engage-blogs/engage-blogs/researchacma/Australians-embrace-a-digital-life [accessed 2016-08-02] [WebCite Cache ID 6jTZRtMmj]
- 5. Christopherson KM. The positive and negative implications of anonymity in Internet social interactions: "On the Internet, Nobody Knows You're a Dog". Computers in Human Behavior 2007 Nov;23(6):3038-3056. [doi: 10.1016/j.chb.2006.09.001]
- 6. McConnon A, Kirk SF, Cockroft JE, Harvey EL, Greenwood DC, Thomas JD, et al. The Internet for weight control in an obese sample: results of a randomised controlled trial. BMC Health Serv Res 2007;7:206 [FREE Full text] [doi: 10.1186/1472-6963-7-206] [Medline: 18093289]
- 7. Tate DF, Finkelstein EA, Khavjou O, Gustafson A. Cost effectiveness of internet interventions: review and recommendations. Ann Behav Med 2009 Aug;38(1):40-45 [FREE Full text] [doi: 10.1007/s12160-009-9131-6] [Medline: 19834778]
- 8. Vandelanotte C, Spathonis KM, Eakin EG, Owen N. Website-delivered physical activity interventions a review of the literature. Am J Prev Med 2007 Jul;33(1):54-64. [doi: 10.1016/j.amepre.2007.02.041] [Medline: 17572313]
- 9. Joseph RP, Durant NH, Benitez TJ, Pekmezi DW. Internet-Based Physical Activity Interventions. Am J Lifestyle Med 2014;8(1):42-68. [doi: 10.1177/1559827613498059]
- 10. Davies CA, Spence JC, Vandelanotte C, Caperchione CM, Mummery WK. Meta-analysis of internet-delivered interventions to increase physical activity levels. Int J Behav Nutr Phys Act 2012;9(1):52 [FREE Full text] [doi: 10.1186/1479-5868-9-52] [Medline: 22546283]
- 11. Lewis B, Williams D, Dunsiger S, Sciamanna C, Whiteley J, Napolitano M, et al. User attitudes towards physical activity websites in a randomized controlled trial. Prev Med 2008 Nov;47(5):508-513 [FREE Full text] [doi: 10.1016/j.ypmed.2008.07.020] [Medline: 18773915]
- 12. Short CE, Vandelanotte C, Dixon MW, Rosenkranz R, Caperchione C, Hooker C, et al. Examining participant engagement in an information technology-based physical activity and nutrition intervention for men: the manup randomized controlled trial. JMIR Res Protoc 2014;3(1):e2 [FREE Full text] [doi: 10.2196/resprot.2776] [Medline: 24389361]
- 13. Lustria ML, Cortese J, Noar SM, Glueckauf RL. Computer-tailored health interventions delivered over the Web: review and analysis of key components. Patient Educ Couns 2009 Feb;74(2):156-173. [doi: 10.1016/j.pec.2008.08.023] [Medline: 18947966]
- 14. Brouwer W, Kroeze W, Crutzen R, de Nooijer NJ, de Vries N, Brug J, et al. Which intervention characteristics are related to more exposure to internet-delivered healthy lifestyle promotion interventions? A systematic review. J Med Internet Res 2011;13(1):e2 [FREE Full text] [doi: 10.2196/jmir.1639] [Medline: 21212045]



- 15. Broekhuizen K, Kroeze W, van Poppel M, Oenema A, Brug J. A systematic review of randomized controlled trials on the effectiveness of computer-tailored physical activity and dietary behavior promotion programs: an update. Ann Behav Med 2012 Oct;44(2):259-286 [FREE Full text] [doi: 10.1007/s12160-012-9384-3] [Medline: 22767052]
- 16. Noar SM, Benac CN, Harris MS. Does tailoring matter? Meta-analytic review of tailored print health behavior change interventions. Psychol Bull 2007 Jul;133(4):673-693. [doi: 10.1037/0033-2909.133.4.673] [Medline: 17592961]
- 17. Olsen JM. Health coaching: a concept analysis. Nurs Forum 2014 Jul;49(1):18-29. [doi: 10.1111/nuf.12042] [Medline: 24456550]
- 18. Barrera M, Toobert DJ, Angell KL, Glasgow RE, Mackinnon DP. Social support and social-ecological resources as mediators of lifestyle intervention effects for type 2 diabetes. J Health Psychol 2006 May;11(3):483-495. [doi: 10.1177/1359105306063321] [Medline: 16774900]
- 19. Winett RA, Anderson ES, Wojcik JR, Winett SG, Bowden T. Guide to health: nutrition and physical activity outcomes of a group-randomized trial of an Internet-based intervention in churches. Ann Behav Med 2007 Jun;33(3):251-261. [doi: 10.1080/08836610701358045] [Medline: 17600452]
- 20. Bandura A. Social foundations of thought and action: a social cognitive theory. Englewood Cliffs, NJ: Prentice-Hall; 1986.
- 21. Skype. Does Skype use encryption? Security and blocked accounts URL: https://support.skype.com/en/faq/fa31/does-skype-use-encryption [accessed 2016-08-02] [WebCite Cache ID 6jTZwtap4]
- 22. Abbott JM, Klein B, Ciechomski L. Best Practices in Online Therapy. Journal of Technology in Human Services 2008 Jul 03;26(2-4):360-375. [doi: 10.1080/15228830802097257]
- 23. Fantus S, Mishna F. The Ethical and Clinical Implications of Utilizing Cybercommunication in Face-to-Face Therapy. Smith College Studies in Social Work 2013 Oct;83(4):466-480. [doi: 10.1080/00377317.2013.833049]
- 24. Wade SL, Oberjohn K, Burkhardt A, Greenberg I. Feasibility and preliminary efficacy of a web-based parenting skills program for young children with traumatic brain injury. J Head Trauma Rehabil 2009;24(4):239-247. [doi: 10.1097/HTR.0b013e3181ad6680] [Medline: 19625863]
- 25. Whittaker R, Dorey E, Bramley D, Bullen C, Denny S, Elley CR, et al. A theory-based video messaging mobile phone intervention for smoking cessation: randomized controlled trial. J Med Internet Res 2011;13(1):e10 [FREE Full text] [doi: 10.2196/jmir.1553] [Medline: 21371991]
- 26. Taylor A, Morris G, Pech J, Rechter S, Carati C, Kidd MR. Home Telehealth Video Conferencing: Perceptions and Performance. JMIR Mhealth Uhealth 2015;3(3):e90 [FREE Full text] [doi: 10.2196/mhealth.4666] [Medline: 26381104]
- 27. Brug J, Oenema A, Campbell M. Past, present, and future of computer-tailored nutrition education. Am J Clin Nutr 2003 Apr;77(4 Suppl):1028S-1034S [FREE Full text] [Medline: 12663313]
- 28. Alley S, Jennings C, Plotnikoff RC, Vandelanotte C. My Activity Coach using video-coaching to assist a web-based computer-tailored physical activity intervention: a randomised controlled trial protocol. BMC Public Health 2014;14:738 [FREE Full text] [doi: 10.1186/1471-2458-14-738] [Medline: 25047900]
- 29. Eysenbach G, Consort-EHEALTHGroup. CONSORT-EHEALTH: improving and standardizing evaluation reports of Web-based and mobile health interventions. J Med Internet Res 2011;13(4):e126 [FREE Full text] [doi: 10.2196/jmir.1923] [Medline: 22209829]
- 30. Alley S. My Activity Coach 2014. URL: http://www.myactivitycoach.org.au/eng/pages/23 [accessed 2016-02-17] [WebCite Cache ID 6fLvJMzJI]
- 31. Ajzen I. Attitudes, personality, and behaviour. Illinois: The Dorsey Press; 1988.
- 32. Cacioppo J, Petty RE. The elaboration likelihood model of persuasion. Advanced Consumer Research 1984;19:123.
- 33. Vandelanotte C, Duncan MJ, Plotnikoff RC, Mummery WK. Do participants' preferences for mode of delivery (text, video, or both) influence the effectiveness of a Web-based physical activity intervention? J Med Internet Res 2012;14(1):e37 [FREE Full text] [doi: 10.2196/jmir.1998] [Medline: 22377834]
- 34. Vandelanotte C, Mummery WK. Qualitative and quantitative research into the development and feasibility of a video-tailored physical activity intervention. Int J Behav Nutr Phys Act 2011;8(1):70 [FREE Full text] [doi: 10.1186/1479-5868-8-70] [Medline: 21718546]
- 35. Yip MP, Chang AM, Chan J, MacKenzie AE. Development of the Telemedicine Satisfaction Questionnaire to evaluate patient satisfaction with telemedicine: a preliminary study. J Telemed Telecare 2003;9(1):46-50. [Medline: 12641893]
- 36. Brown W, Bauman A, Chey T, Trost S, Mummery K. Comparison of surveys used to measure physical activity. Aust N Z J Public Health 2004 Apr;28(2):128-134. [Medline: 15233351]
- 37. Brown WJ, Trost SG, Bauman A, Mummery K, Owen N. Test-retest reliability of four physical activity measures used in population surveys. J Sci Med Sport 2004 Jun;7(2):205-215. [Medline: <u>15362316</u>]
- 38. Brown WJ, Burton NW, Marshall AL, Miller YD. Reliability and validity of a modified self-administered version of the Active Australia physical activity survey in a sample of mid-age women. Aust N Z J Public Health 2008 Dec;32(6):535-541. [doi: 10.1111/j.1753-6405.2008.00305.x] [Medline: 19076744]
- 39. Burdine JN, Felix MR, Abel AL, Wiltraut CJ, Musselman YJ. The SF-12 as a population health measure: an exploratory examination of potential for application. Health Serv Res 2000 Oct;35(4):885-904 [FREE Full text] [Medline: 11055454]
- 40. Ware J, Kosinski M, Keller SD. A 12-Item Short-Form Health Survey: construction of scales and preliminary tests of reliability and validity. Med Care 1996 Mar;34(3):220-233. [Medline: 8628042]



- 41. Whitehead L. Methodological issues in Internet-mediated research: a randomized comparison of internet versus mailed questionnaires. J Med Internet Res 2011;13(4):e109 [FREE Full text] [doi: 10.2196/jmir.1593] [Medline: 22155721]
- 42. Saris-Baglama RN, Dewey CJ, Chisholm GB, Plumb E, King J, Kosinski M, et al. Qualitymetric. Lincon, RI: QualityMetric Incorporated; 2010. Quality metric health outcomes scoring software 4.0. Installation guide URL: http://www.qualitymetric.com/download/InstallationGuide ScoringSoftwareV4.pdf [accessed 2016-08-02] [WebCite Cache ID 6jTbXe8i3]
- 43. Lu K, Luo X, Chen P. Sample size estimation for repeated measures analysis in randomized clinical trials with missing data. Int J Biostat 2008;4(1):Article 9. [Medline: <u>22462117</u>]
- 44. Nes Andréa AG, van Dulmen SB, Eide E, Finset A, Kristjánsdóttir OB, Steen IS, et al. The development and feasibility of a web-based intervention with diaries and situational feedback via smartphone to support self-management in patients with diabetes type 2. Diabetes Res Clin Pract 2012 Sep;97(3):385-393. [doi: 10.1016/j.diabres.2012.04.019] [Medline: 22578890]
- 45. Mair F, Whitten P. Systematic review of studies of patient satisfaction with telemedicine. BMJ 2000 Jun 3;320(7248):1517-1520 [FREE Full text] [Medline: 10834899]
- 46. Spittaels H, De BI. Implementation of an online tailored physical activity intervention for adults in Belgium. Health Promot Int 2006 Dec;21(4):311-319 [FREE Full text] [doi: 10.1093/heapro/dal030] [Medline: 16963783]
- 47. Meyer C, Ulbricht S, Gross B, Kästel L, Wittrien S, Klein G, et al. Adoption, reach and effectiveness of computer-based, practitioner delivered and combined smoking interventions in general medical practices: a three-arm cluster randomized trial. Drug Alcohol Depend 2012 Feb 1;121(1-2):124-132. [doi: 10.1016/j.drugalcdep.2011.08.019] [Medline: 21924563]
- 48. Warburton DE, Nicol CW, Bredin SS. Health benefits of physical activity: the evidence. CMAJ 2006 Mar 14;174(6):801-809 [FREE Full text] [doi: 10.1503/cmaj.051351] [Medline: 16534088]
- 49. Hekler EB, Buman MP, Otten J, Castro CM, Grieco L, Marcus B, et al. Determining who responds better to a computer-vs. human-delivered physical activity intervention: results from the community health advice by telephone (CHAT) trial. Int J Behav Nutr Phys Act 2013;10:109 [FREE Full text] [doi: 10.1186/1479-5868-10-109] [Medline: 24053756]
- 50. Tate DF, Jackvony EH, Wing RR. A randomized trial comparing human e-mail counseling, computer-automated tailored counseling, and no counseling in an Internet weight loss program. Arch Intern Med 2006;166(15):1620-1625. [doi: 10.1001/archinte.166.15.1620] [Medline: 16908795]
- 51. Pilutti LA, Dlugonski D, Sandroff BM, Klaren RE, Motl RW. Internet-delivered lifestyle physical activity intervention improves body composition in multiple sclerosis: preliminary evidence from a randomized controlled trial. Arch Phys Med Rehabil 2014 Jul;95(7):1283-1288. [doi: 10.1016/j.apmr.2014.03.015] [Medline: 24699237]
- 52. Van HK, Boen F, Lefevre J. The Impact of Different Degrees of Feedback on Physical Activity Levels: A 4-Week Intervention Study. Int J Environ Res Public Health 2015 Jun;12(6):6561-6581 [FREE Full text] [doi: 10.3390/ijerph120606561] [Medline: 26067990]
- 53. Tate DF, Jackvony EH, Wing RR. Effects of Internet behavioral counseling on weight loss in adults at risk for type 2 diabetes: a randomized trial. JAMA 2003 Apr 9;289(14):1833-1836. [doi: 10.1001/jama.289.14.1833] [Medline: 12684363]
- 54. Fjeldsoe B, Neuhaus M, Winkler E, Eakin E. Systematic review of maintenance of behavior change following physical activity and dietary interventions. Health Psychol 2011 Jan;30(1):99-109. [doi: 10.1037/a0021974] [Medline: 21299298]
- 55. Bize R, Johnson JA, Plotnikoff RC. Physical activity level and health-related quality of life in the general adult population: a systematic review. Prev Med 2007 Dec;45(6):401-415. [doi: 10.1016/j.ypmed.2007.07.017] [Medline: 17707498]
- 56. Fong DY, Ho J, Hui BP, Lee AM, Macfarlane DJ, Leung SS, et al. Physical activity for cancer survivors: meta-analysis of randomised controlled trials. BMJ 2012;344:e70 [FREE Full text] [Medline: 22294757]
- 57. Australian Bureau of Statistics. Canberra: ABS Education and Work URL: http://www.abs.gov.au/ausstats/abs@.nsf/mf/6227.0 [accessed 2016-08-02] [WebCite Cache ID 6jTbhIO3W]
- 58. Vandelanotte C, Stanton R, Rebar AL, Van Itallie AK, Caperchione CM, Duncan MJ, et al. Physical activity screening to recruit inactive randomized controlled trial participants: how much is too much? Trials 2015;16:446 [FREE Full text] [doi: 10.1186/s13063-015-0976-7] [Medline: 26449210]
- 59. Carr LJ, Dunsiger SI, Lewis B, Ciccolo JT, Hartman S, Bock B, et al. Randomized controlled trial testing an internet physical activity intervention for sedentary adults. Health Psychol 2013 Mar;32(3):328-336. [doi: 10.1037/a0028962] [Medline: 22823069]
- 60. Skår S, Sniehotta FF, Molloy GJ, Prestwich A, Araújo-Soares V. Do brief online planning interventions increase physical activity amongst university students? A randomised controlled trial. Psychol Health 2011 Apr;26(4):399-417. [doi: 10.1080/08870440903456877] [Medline: 20830646]

Abbreviations

BMI: body mass index



Edited by G Eysenbach; submitted 29.02.16; peer-reviewed by L Whitehead, B Irwin, B Bock, J Torous; comments to author 19.04.16; revised version received 01.06.16; accepted 13.06.16; published 12.08.16

Please cite as:

Alley S, Jennings C, Plotnikoff RC, Vandelanotte C

Web-Based Video-Coaching to Assist an Automated Computer-Tailored Physical Activity Intervention for Inactive Adults: A Randomized Controlled Trial

J Med Internet Res 2016;18(8):e223 URL: <u>http://www.jmir.org/2016/8/e223/</u>

doi: <u>10.2196/jmir.5664</u> PMID: <u>27520283</u>

©Stephanie Alley, Cally Jennings, Ronald C Plotnikoff, Corneel Vandelanotte. Originally published in the Journal of Medical Internet Research (http://www.jmir.org), 12.08.2016. This is an open-access article distributed under the terms of the Creative Commons Attribution License (http://creativecommons.org/licenses/by/2.0/), which permits unrestricted use, distribution, and reproduction in any medium, provided the original work, first published in the Journal of Medical Internet Research, is properly cited. The complete bibliographic information, a link to the original publication on http://www.jmir.org/, as well as this copyright and license information must be included.

