Original Paper

The Effect of Guided Web-Based Cognitive Behavioral Therapy on Patients With Depressive Symptoms and Heart Failure: A Pilot Randomized Controlled Trial

Johan Gustav Lundgren^{1*}, MSc Nursing; Örjan Dahlström^{2*}, PhD; Gerhard Andersson^{3*}, PhD; Tiny Jaarsma^{1*}, PhD; Anita Kärner Köhler^{1*}, PhD; Peter Johansson^{4*}, PhD

Corresponding Author:

Johan Gustav Lundgren, MSc Nursing Division of Nursing Science Department of Social and Welfare Studies Linköping University Department of Social and Welfare Studies Linköping University Norrköping, SE 601 74 Sweden

Phone: 46 011363592 Fax: 46 011125448

Email: johan.lundgren@liu.se

Abstract

Background: Depressive symptoms, and the associated coexistence of symptoms of anxiety and decreased quality of life (QoL), are common in patients with heart failure (HF). However, treatment strategies for depressive symptoms in patients with HF still remain to be established. Internet-based cognitive behavioral therapy (ICBT), as guided self-help CBT programs, has shown good effects in the treatment of depression. Until now, ICBT has not been evaluated in patients with HF with depressive symptoms.

Objective: The aims of this study were to (1) evaluate the effect of a 9-week guided ICBT program on depressive symptoms in patients with HF; (2) investigate the effect of the ICBT program on cardiac anxiety and QoL; and (3) assess factors associated with the change in depressive symptoms.

Methods: Fifty participants were randomized into 2 treatment arms: ICBT or a Web-based moderated discussion forum (DF). The Patient Health Questionnaire-9 was used to measure depressive symptoms, the Cardiac Anxiety Questionnaire (CAQ) was used to measure cardiac-related anxiety, and the Minnesota Living with Heart Failure questionnaire was used to measure QoL. Data were collected at baseline and at follow-up at the end of the 9-week intervention. Intention-to-treat analysis was used, and missing data were imputed by the Expectation-Maximization method. Between-group differences were determined by analysis of covariance with control for baseline score and regression to the mean.

Results: No significant difference in depressive symptoms between the ICBT and the DF group at the follow-up was found, [F(1,47)=1.63, P=.21] and Cohen's d=0.26. Secondary within-group analysis of depressive symptoms showed that such symptoms decreased significantly in the ICBT group from baseline to the follow-up (baseline M=10.8, standard deviation [SD]=5.7 vs follow-up M=8.6, SD=4.6, t(24)=2.6, P=.02, Cohen's d=0.43), whereas in the DF group, there was no significant change (baseline M=10.6, SD=5.0, vs follow-up M=9.8, SD=4.3, t(24)=0.93, P=.36. Cohen's d=0.18). With regard to CAQ and QoL no significant differences were found between the groups (CAQ [d(1,47)=0.5, P=.48] and QoL [F(1,47)=2.87, P=.09]). In the ICBT group in the CAQ subscale of fear, a significant within-group decrease was shown (baseline M=1.55 vs follow-up M=1.35, P=.04). In the ICBT group, the number of logins to the Web portal correlated significantly with improvement in depressive symptoms (P=.02),



¹Division of Nursing Science, Department of Social and Welfare Studies, Linköping University, Norrköping, Sweden

²Disability Research Division, Department of Behavioural Sciences and Learning, Linköping University, Linköping, Sweden

³Psychology, Department of Behavioural Sciences and Learning, Linköping University, Linköping, Sweden

⁴Cardiovascular medicine, cardiology, Department of Medical and Health Sciences. Department of Social and Welfare Studies, Linköping University, Linköping, Sweden

^{*}all authors contributed equally

whereas higher age (P=.01) and male sex (P=.048) were associated with less change in depressive symptoms. This study is underpowered because of difficulties in the recruitment of patients.

Conclusions: Guided ICBT adapted for persons with HF and depressive symptoms was not statistically superior to participation in a Web-based DF. However, within the ICBT group, a statically significant improvement of depressive symptoms was detected.

ClinicalTrial: Clinicaltrials.gov NCT01681771; https://clinicaltrials.gov/ct2/show/NCT01681771 (Archived by WebCite at http://www.webcitation.org/6ikzbcuLN)

(J Med Internet Res 2016;18(8):e194) doi: 10.2196/jmir.5556

KEYWORDS

heart failure; depression; Internet-based cognitive behavioral therapy; cognitive behavioral therapy; Internet; eHealth

Introduction

Depressive symptoms are common in patients with heart failure (HF), affecting about 20%-40% of the HF population [1-3]. They lead to higher morbidity and mortality and diminish self-care and health-related quality of life (QoL) [3]. However, treatment strategies for depressive symptoms in patients with HF still remain to be established [3,4].

HF has an unpredictable trajectory with disturbing and limiting symptoms that frequently change, leading to a shift between good and bad days [5] and with a constant risk of hospitalization or death [6,7]. Patients with HF may therefore be prone to developing negative thoughts, rumination, and feelings of hopelessness about loss of health and independence and an uncertain future [8], and this can lead to the development of depression.[9,10]. A vast majority of patients with HF and depressive symptoms also have symptoms of anxiety [11]. Depressive symptoms have a strong negative impact on QoL in patients with HF [3,4]. Because anxiety and depression are closely related, an intervention focusing on decreasing depression may also improve symptoms of anxiety and increase QoL. In general, depressive symptoms can be treated, either by psychotherapy or by pharmacology [12]. However, the impact of pharmacological treatment of depression in HF is not clear [4] and may be complicated due to an already complex pharmacological treatment regime [2]. Furthermore, patients with heart disease seem to prefer talking therapies such as cognitive behavioral therapy (CBT) over pharmacological treatment [8].

In CBT, patients become active participants in their treatment and perform tasks to become aware of and to modify negative thoughts and unhelpful behaviors. By developing skills to cope with these negative thoughts and behaviors, CBT also contributes to a decrease of negative emotions [13]. In HF patients, Freedland et al [14] demonstrated that undergoing CBT for 6 months decreased depression and Gary et al [15] found CBT to be beneficial, especially when combined with physical exercise. In these studies, CBT was provided face-to-face. Due to the lack of CBT therapists to deliver such face-to-face CBT, combined with the large number of HF patients with depression, most HF patients with depressive symptoms might not get access to CBT. Internet-based cognitive behavioral therapy (ICBT) may be an alternative to face-to-face CBT. ICBT has been shown to be a good and time-efficient method for the treatment of depressive symptoms and also effective when delivered by

professionals other than psychotherapists. ICBT might, therefore, be considered as an attractive treatment strategy for depression in HF [16], but this is an area still waiting to be explored. Furthermore, since the frequency of participation in CBT treatment [17], level of depressive symptoms pre-intervention [18], age [19], sex, and New York Heart Association Class (NYHA class) [2] may impact changes in depressive symptoms, it is important to investigate these factors in intervention programs.

Recently our group showed that an ICBT program designed for HF patients was feasible [20], but the effect of ICBT on depressive symptoms in patients with HF has, to our knowledge, not been tested in a randomized controlled trial. The primary aim of this study was therefore to evaluate the short-term effect of ICBT on depressive symptoms in patients with HF. A second aim was to investigate the effect of the ICBT program on cardiac anxiety and QoL (secondary outcomes). A third aim was to assess these factors' associations with the change in depressive symptoms.

Methods

Design

An open label, randomized control design was used.

Recruitment Procedure and Inclusion

To recruit participants, an information letter was sent to all patients who had an outpatient appointment or who had been admitted to hospital with the main diagnosis of HF during 2013 and 2014 in 4 hospitals in the southeast of Sweden (Figure 1). Inclusion criteria were at least mild depressive symptoms (the Patient Health Questionnaire-9 (PHQ-9)≥5), regular access to a computer with an Internet connection, access to a cellphone, being motivated to participate in treatment of depressive symptoms, and being aged older than 18 years. Exclusion criteria were suffering from other severe disease or illness that hindered participation in the study, admission to hospital during the last month due to HF, other treatment planned during the intervention that had been assessed as likely to hinder participation (such as surgery or planned inpatient treatment), severe level of depressive symptoms assessed as needing inpatient treatment, and high level of suicide risk or other psychiatric disorder assessed as making the intervention unsuitable. Patients who had perceived themselves as depressed or feeling down during (at least) the last 2 weeks and felt motivated and ready to participate in the study were invited to

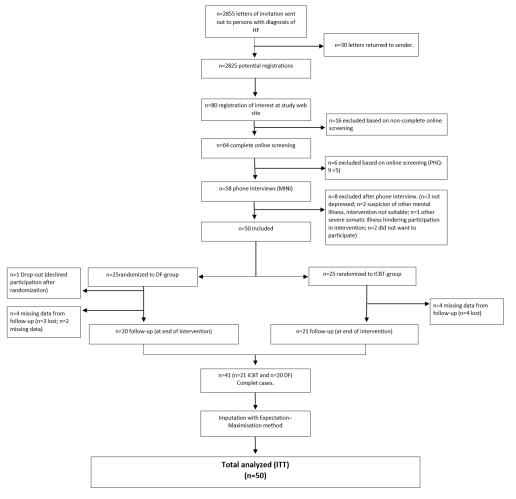


register their interest and perform a Web-based screening on the study website. Computer/Internet literacy was not a criterion for inclusion or exclusion. However, recipients interested in participation had to register on the study website and complete a Web-based screening form including an assessment of depressive symptoms by means of the PHQ-9, self-reported use of medication, comorbidities, NYHA class, and demographics.

A total of 64 patients completed the Web-based screening form and 58 were found to be possible candidates for inclusion. Candidates were contacted by telephone to check any uncertainties in the screening forms and to prevent multiple registrations. A structured phone assessment using the Mini International Neuropsychiatric Interview Swedish revised version 5.0.0 [21] was conducted to detect symptoms of other psychiatric health problems or suicidality that could hinder

participation in the intervention, as shown in Figure 1. Two candidates were excluded because of suspicion of other mental illness and 3 candidates were excluded because they reported no depressive symptoms during the phone interview despite a screening PHQ-9 >4. During the phone call, the participant received detailed information about the study procedures. The 50 patients remaining after the telephone interview underwent baseline assessment and were randomized to either the ICBT group or the discussion forum group (DF group). Randomization was performed by a person blinded to screening and baseline data using Stata v.13 proc Ralloc with a block size of two. All participants gave written informed consent. No financial compensation was given to the participants. The regional ethical review board in Linköping, Sweden approved the study (dnr 2011/166-31). The study is registered at clinicaltrials.gov (NCT01681771).

Figure 1. Flow diagram of participants. DF, discussion forum; HF, heart failure; ICBT, Internet-based cognitive behavioral therapy; PHQ-9, Patient Health Questionnaire-9.



Intervention Procedure

Each participant received a password and a user name. Login to the Web portal (to access the treatment program, feedback, secure email, and assessment forms) required a 2-factor authentication system (requiring both a user name and password login and a single use code sent to a preregistered mobile phone) to protect sensitive information. If technical problems occurred, both the therapist and the participants could get support from a computer technician.

The ICBT program has been described in detail elsewhere [20]. Compared with the ICBT program tested in the proof-of-concept study and based on the findings that many of the participants in proof-of-concept study reported that the intervention was quite demanding in some parts, a short nonmandatory relaxation exercise was added in module 3. No changes were made to the program during the trial. To summarize, the ICBT program consisted of 7 consecutive modules that were worked with over 9 weeks (Table 1). Each module contained texts to be read and assignments to be completed by the participants. Written



feedback was provided on each assignment. Participants could ask questions about the feedback or the content of the module using the secure email system. A mental health specialist nurse with experience of HF care provided feedback and answers within 24 hours during weekdays. The mental health nurse was supervised by a clinical psychologist and could consult a cardiologist and nurses specializing in HF care if needed. Participants who did not complete modules were reminded by personalized manually written emails, a maximum of 3 reminders were sent during a consecutive period of 2 weeks. Screenshots from different parts of the treatment platform are available (Multimedia Appendix 1), and a more comprehensive

tour of the platform is available (Multimedia Appendix 2). Patients who were randomized to the DF group participated in a moderated discussion Web-based forum where new discussion topics were presented each week over a 9-week period. The topic was introduced without any extended background in a presentation consisting of statements and questions (Table 1). The discussion was performed in writing. Participants made their posts in discussion threads for each topic. To minimize waiting time, the participants in the DF group were allocated to 2 groups (n=12 and n=13) based on the dates they were enrolled in the study. All participants in the DF group were offered ICBT after the completion of the study.

Table 1. Overview of the guided Internet-based cognitive behavioral therapy program and the discussion forum.

Module	ICBT ^a (content and CBT ^b component)	DF ^c (topic/question for discussion)	Week
1	Introduction (values and goals)	HF ^d : what do you know about HF?	1
2	Living with heart failure (psychoeducation)	The effect of HF on everyday life: do you have any tips you would like to share about handling HF?	2
3	Depression/depressive symptoms and heart failure (psychoeducation)	Self-care: do you have any methods that make self-care easier that you can share with the others in the DF?	3
	Nonmandatory relaxation exercise		
4	Behavior activation 1: to enable change	Physical activity: have you been recommended physical activity? What is good or bad about physical activity when suffering from HF?	4
		Health care contacts: do you prepare yourself before health care appointments? Do you have any tips you can share with the others?	5
5	Behavior activation 2: to implement change	Health literacy: if you do not get answers from the health care system, do you look for information in other ways? Do you have any tips on where one can find information about health and diseases such as HF and depression?	6
		The effect of HF and depression on significant others: do you think that your health affects your relationships with others? If so, in what ways?	7
6	Problem solving: a tool for dealing with problems	The effect of HF and depression on significant others: how do you handle situations where your health affects other? Do you have any good examples of how to handle this that you can share?	8
7	Consummation	Summarizing: are there questions/topics that have not been discussed that you would like to address? How did you perceive the DF?	9

^aICBT: Internet-based cognitive behavioral therapy.

Measurements

Self-assessed data were collected on the Web at baseline (before the start of the intervention) and after the end of week 9 in the intervention. The data collection system for the follow-up was accessible for the participants from the 63rd day after the start of the intervention and could be completed during a 3-week period. All data except activity in the program was self-reported. Participants who did not complete outcome measures were reminded to do so by email up to 3 times.

Depressive Symptoms (Primary Outcome Measurement)

Depressive symptoms were measured with the self-administered PHQ-9 [22]. The PHQ-9 is a 9-item instrument for measurement of depressive symptoms during the previous 2 weeks. Each item is answered on a 4-grade scale where zero means that the item does not affect the person, and scores 1 to 3 indicate that the item affects the person for periods ranging from several days to almost every day. The answers are summed to a total sum score in the range 0-27, with higher numbers representing a



^bCBT:cognitive behavioral therapy.

^cDF:discussion forum.

dHF:heart failure.

higher level of depressive symptoms. Proposed cutoff values are 0-4 for no depressive symptom, 5-9 for mild depression, 10-14 for moderate depression, 15-19 for moderately severe depression, and 20-27 for severe depression [23]. PHQ-9 has been tested for reliability and validity in patients with HF [24]. The Web-based version of PHQ-9 has demonstrated good interformat reliability [25]. Cronbach's alpha of the PHQ-9 in this study was .81 (baseline) and .82 (follow-up).

Cardiac Anxiety (Secondary Outcome Measurement)

The Cardiac Anxiety Questionnaire (CAQ) [26] was used to measure cardiac-related anxiety. CAQ is an 18-item self-rating instrument. Item scores range from 0 (never) to 4 (always). The total sum and mean total (range from 0 to 4) can be calculated for CAQ. The CAQ consists of 3 subscales: fear, avoidance, and heart-focused attention. CAQ has demonstrated good psychometric properties [26]. Cronbach's alpha of the CAQ in this study was total scale .87 (baseline) and .85 (follow-up); subscale of fear .83 and .80; subscale of avoidance .89 and .88; subscale of heart-focused attention .69 and .70.

QoL (Secondary Outcome Measurement)

QoL was measured with the disease-specific instrument Minnesota Living with Heart Failure questionnaire (MLHF) [27]. MLHF is a 21-item self-rating instrument. Each item is scored on a 6-point Likert scale (no, 0 to very much, 5). The total score is in the range 0-105, and a lower score indicates better QoL. The MLHF can be divided into physical and emotional factors. The reliability of MLHF has been reported as good [28,29]. A change of 5 points has been suggested as clinically important [30], Cronbach's alpha of the MLHF in this study was total score .93 (baseline) and .93 (follow-up); physical .91 and .90; emotional .93 and .92.

Activity in the ICBT Program

Activity in the program was calculated by the number of modules that the participants worked with (ie, the module had been assigned to the participant and the participant had done some activity related to the module, eg, handed in an assignment or posted messages regarding the module to the feedback provider; ICBT group only) as well as the number of logins to the Web portal during the 9-week period (both groups). Data concerning activity was aggregated from the Web portals log.

Statistical Methods and Power Analysis

Analysis of participants' characteristics was performed with descriptive statistics (mean, standard deviation, percent, and frequencies). For continuous variables, assumptions of normality were checked and primary outcome measurements were found suitable for parametric analysis. Analysis of covariance

(ANCOVA) adjusting for baseline scores and regression to the mean [31] was used for comparison between groups (ie, ICBT vs DF). Paired samples t tests were used for within-group comparisons. Effect size was calculated with Cohen's d. A small effect is considered to be between 0.2 and .0.5, a medium effect is considered between 0.5 and 0.8, and a value above 0.8 is considered to be a large effect. Pearson's r or Kendall's tau-b were used to analyze associations with change in the level of depressive symptoms. A chi-square test was used for nominal data, and if the expected number of observations was less than 5, Fisher's exact test was used. Subtracting the baseline sum from the follow-up sum gave a figure indicating the change in level of depressive symptoms. A negative value meant a decrease of depressive symptoms, whereas a positive value meant an increase of depressive symptoms at the follow-up compared with baseline. All analyses were performed according to the intention-to-treat principle, regardless of actual completion of the ICBT program or DF.

A total of 18% (n=9) of the participants had missing data at the follow-up measurement. Missing values analysis was performed and data missing completely at random was assumed because there were no significant differences between background variables for participants with complete data versus incomplete data, and Little's test for missing completely at random was not significant ($\chi^2(111, N=50)=82.07, P=.98$). Missing values were imputed using the Expectation-Maximization (EM) method. Based on observed values, EM imputes missing values based on maximum likelihood estimates in an iterative process [32]. Subgroup analysis was performed on participants with complete data. Power analysis showed that a total of 104 participants were needed (effect size=0.5, alpha=.05 (Z=1.96), power 0.80 (Z –0.84). Statistical analysis was performed using IBM SPSS, version 23 and Microsoft Excel 2013. P value <.05 was considered as significant.

Results

The characteristics of the participants are presented in (Table 2). Most (n=29, 59%) of the participants were men, and the mean age was 63 years (range 23-80). Participants in the DF group reported significantly more prescription of diuretics ($\chi^2(1, N=50)=4.67$, P=.03) and sleep medications ($\chi^2(1, N=50)=3.95$, P=.047). Participants who did not complete the follow-up assessment (n=9) did not significantly differ at baseline in level of depression (PHQ-9 t (48)=1.89, P=.07), cardiac-related anxiety (CAQ t (48)=-0.55, t (48)=0.69, t (50) from those who completed the assessment.



Table 2. Participants' characteristics.

		Total (n=50)	ICBT group (n=25)	DF group (n=25)
Demographics		-	·	·
	Age, M (SD)	62.9 (12.8)	63.6 (13.9)	62.3 (11.7)
	Men, n (%)	29 (59)	15 (60)	14 (58)
	Cohabitation ^a , n (%)	37 (76)	19 (76)	18 (75)
	Level of depression at screening PHQ-9, M (SD)	11.5 (4.8)	11.8 (4.4)	11.2 (5.2)
HF ^b symptoms an	d treatment			
	NYHA ^c class, n (%)			
	I	11 (22)	8 (32)	3 (12)
	П	20 (40)	12 (48)	8 (32)
	III	18 (36)	5 (20)	13 (52)
	IV	1 (2)	0 (0)	1 (4)
	Dyspnea ^d , n (%)	48 (96)	24 (96)	23 (92)
	Fatigue ^d , n (%)	49 (98)	25 (100)	24 (96)
	Swollen legs or feet ^d , n (%)	23 (46)	14 (56)	12 (48)
	Time with HF>6 month/<6 month, n (%)	45/5 (88/10)	22/3 (88/12)	23/2 (92/8)
	Previously hospitalized due to HF, n (%)	36 (72)	17 (68)	19 (76)
	Beta blocker, n (%)	44 (88)	22 (88)	22 (88)
	ACE-I ^e /ARB ^f , n (%)	47 (94)	22 (88)	25 (100)
	Diuretics, n (%)	34 (68)	14 (56)	20 (80) ^g
Comorbidities, n	(%)			
	Ischemic heart disease	18 (36)	8 (32)	10 (40)
	Hypertension	26 (52)	11 (44)	15 (60)
	Arrhythmia	26 (52)	14 (56)	12 (48)
	Diabetes	7 (14)	2 (8)	5 (20)
	Pulmonary disease	6 (12)	1 (4)	5 (20)
	Stroke or TIA	11 (22)	4 (16)	7 (28)
	Kidney disease	1 (2)	1 (4)	0 (0)
	Cancer	5 (10)	3 (12)	2 (8)
	Other psychiatric disorder ^h	2 (4)	2 (8)	0 (0)
Pharmacological	antidepressive, anxiolytic, or sleep medication			
	Antidepressives	9 (18)	9 (12)	6 (24)
	Anxiolytics	2 (4)	1 (4)	1 (4)
	Sleep medication	14 (28)	4 (16)	10 (40) ^g

^aCohabitation includes participants that live with someone in a long-term relationship (including married). Not living with partner includes participants who were divorced, with partner deceased or living alone.

 $^{^{\}rm g}$ Significant difference between CBT and discussion groups (P<.05).



^bHF, heart failure.

^cNYHA, New York Heart Association.

^dSymptoms reported to affect the participant very severely to little have been collapsed and reported as presence of symptoms.

^eACE-I, angiotensinogen-converting enzyme inhibitor.

^fARB, angiotensin receptor blocker.

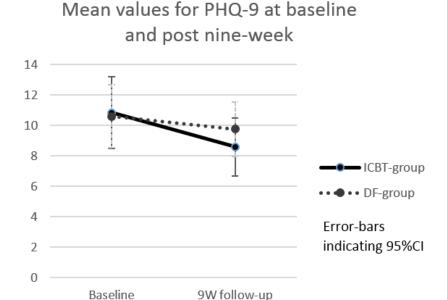
^hSelf-reported: anxiety disorder (n=1) and drug dependence (n=1).

Primary Outcome: Level of Depressive Symptoms

In the primary ANCOVA analysis, there was no significant difference in depressive symptoms between the ICBT and the DF group at the follow-up [F(1,47)=1.63, P=.21] Cohen's d=0.26. Secondary within-group analysis showed that depressive symptoms in patients in the ICBT group decreased significantly

from baseline to the follow-up (Figure 2) (baseline M = 10.8, SD=5.7 vs follow-up M=8.6, SD=4.6, t (24)=2.6, P=.02. Cohen's d=0.43). In the patients in the DF group, a small nonsignificant change in depressive symptoms was found (baseline M = 10.6, SD=5.0, vs follow-up M = 9.8, SD=4.3, t (24)=0.93, P=.36. Cohen's d= 0.18).

Figure 2. Mean values for PHQ-9 at baseline and follow-up in the 2 groups (n=25 ICBT and n=25 DF). DF, discussion forum; ICBT, Internet-based cognitive behavioral therapy; PHQ-9, Patient Health Questionnaire-9.



Secondary Outcomes: Cardiac-Related Anxiety and \mathbf{QoL}

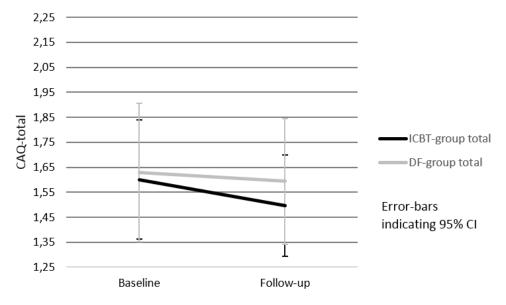
Between group comparison (ie, ANCOVA, ICBT vs DF) showed no statistically significant difference in the CAQ total score [F(1,47)=0.51, P=.48], Cohen's d= 0.18, subscale of fear [F(1,47)=1.57, P=.22], Cohen's d=0.43, subscale of avoidance [F(1,47)=0.11, P=.74], Cohen's d=0.17, and subscale of heart-focused attention [F(1,47)=0.39, P=.54], Cohen's d= 0.08. In the secondary within-group analysis, the ICBT group showed a decrease in the total CAQ score and in the subscale of fear. The decrease in the subscale of fear was statistically significant (baseline M=1.55, SD=0.73 vs follow-up M=1.35, SD=0.60, t (24)=2.18 P=.04. Cohen's d=0.30), see Figure 3, but the decrease in the total score was not significant (baseline M=1.60, SD=0.58 vs follow-up M=1.49, SD=0.49, t (24)=1.25, P=.22. Cohen's d=0.31). In the subscales of avoidance and heart-focused attention, no significant changes were found (Multimedia Appendix 3). In the DF group, no significant changes in any of the CAQ scales were found (total P=.86, fear P=.92, avoidance P=.82, heart-focused attention P=.83).

Between-group analysis (ie, ANCOVA, ICBT vs DF) of MLHF revealed no significant differences for the total score [F

(1,47)=2.87, P=.09], Cohen's d=0.51, the physical factor [F (1,47)=3.35, P=.07], Cohen's d=0.56, and the emotional factor [F(1,47)=0.20, P=.66], Cohen's d=0.37. The change in scores from baseline to the follow-up for the total score and the physical and emotional factors in the MLHF is shown in Multimedia Appendix 4. In the ICBT group, the mean total score decreased by 6.0 points, by 2.4 points in the physical factor and by 0.3 points in the emotional factor. None of the differences were statistically significant; total score baseline M=41.8, SD=20.5 vs follow-up M=35.8, SD=15.3, t(24)=1.79, P=.09, Cohen's d=0.33; the physical factor, baseline M=17.5, SD=8.7 vs follow-up M = 15.1, SD=7.5, t (24)=1.62, P=.12, Cohen's d=0.28; baseline M=10.8, SD = 7.2 vs follow-up M = 10.5, SD = 6.4, t (24)=0.31, P=.76, Cohen's d= 0.05. In the DF group, the mean total score decreased by 1.9 points, by 0.2 points in the physical factor, and by 0.8 points in the emotional factor. None of the differences were significant; baseline M=47.1, SD=24.0 vs follow-up M=45.3 SD=21.3, t (24)=0.64, P=.53, Cohen's d=0.08; the physical factor baseline M=20.0, SD=10.6 vs follow-up M = 19.8, SD=8.9, t(24)=0.14, P=.89, Cohen's d=0.02; the emotional factor baseline M=13.7, SD = 6.3 vs follow-up M = 12.9, SD = 5.6, t (24)=0.91, P=.37, Cohen's d = 0.14.



Figure 3. Change in cardiac anxiety—mean values for subscale of fear in the 2 groups (n=25 ICBT and n=25 DF). ANCOVA: [F(1,47)=1.57, *P*=.22], total scale range for CAQ (mean values): 0-4. ANCOVA, analysis of covariance; CAQ, Cardiac Anxiety Questionnaire; DF, discussion forum; ICBT, Internet-based cognitive behavioral therapy.



Relationship Between Factors and Changes in Depressive Symptoms

The median number of modules performed in the ICBT group was 4. Six (24%) of the participants in the ICBT group had worked with all 7 modules and 15 (60%) had worked with at least 4 modules (ie, 57% of the program). There was no significant relationship between the number of modules completed and the change in depressive symptoms (τ_b =.13, P=.46). In the ICBT group, the number of logins to the Web portal was significantly related to the change in depressive symptoms (ie, improvement in depressive symptoms) (r=-.50, P=.02) a similar relationship was found in the DF group although not as strong and not significant (r=-.32, P=.17). Age had a negative correlation with number of logins in the ICBT group (r=-.67, P<.001). In the DF group, this correlation was not so strong and not significant (r=-.24, P=.25).

The level of depressive symptoms at screening was not associated with the level of depressive symptoms at the follow-up. A separate analysis of participants with PHQ-9 \geq 10 at screening (ICBT n=18, DF n=15) showed no significant difference between groups in the level of depressive symptoms at the follow-up [F(1,29)=1.30, P=.26] nor of participants with PHQ-9 \leq 15 (ICBT n=19, DF n=19) [F(1,34)=0.82, P=.37]. Higher age correlated significantly with less change in depressive symptoms (r=.54, P=.01) in the ICBT group and women (n=8, complete cases) (M = -3.4, SD=4.6) had a significantly higher mean change in depressive symptoms compared with men (n=13, complete cases) (M=-0.08, SD=2.6) t(19)=2.12, P=.048. Cohen´s d=0.89. The severity of HF as assessed by NYHA class was not associated with a change in depressive symptoms.

Discussion

Principal Findings

To our knowledge, this is the first study evaluating an ICBT program aimed at decreasing depressive symptoms in patients with HF. The recruitment of participants was more difficult than expected. Based on a prevalence of depressive symptoms among HF patients at approximately 20% [1], we expected about 571 of the 2852 contacted the patients have a significant level of depressive symptoms. However, only 80 patients registered as interested and 50 were found to be eligible for inclusion. Other studies of CBT in HF also appear to have difficulty in achieving sample sizes corresponding to power analysis [14,15,33]. Due to practical and economic reasons, we chose to end the study without achieving the targeted sample size. Other recruitment strategies may be more effective. However, there may also be a structural problem in reaching out to patients with HF and depressive symptoms. This is depressive symptoms can reduce patients' decision-making process due to ambivalence and impaired cognitive functioning [34]. Our primary analysis could not detect any significant difference in the reduction of depressive symptoms between the ICBT and DF groups; this may be explained by the slight reduction of depressive symptoms in the DF group. Dekker et al [35] reported similar results where depressive symptoms decreased in HF patients who received a brief CBT intervention or received standard care before discharge from hospital. The within-group analysis of depressive symptoms showed a significant decrease in the ICBT group but not in the DF group. These findings are in line with previous studies reporting that CBT for depression is significantly superior compared with no treatment, but only nominally superior compared with psychological placebo [33,36] such as the DF in our study. Studies specifically on HF patients with depressive symptoms also suggest that an active intervention, such as CBT or placebo with attention control such as DF can



reduce depressive symptoms to a greater extent than standard care [14,15,37]. Designing a new ICBT program is a complex process [38]. Our program is to our knowledge one of the first ICBT programs for patients with HF and depressive symptoms. Furthermore, HF patients are often older compared with other patient groups treated with ICBT. Therefore, there is a need for more research to gain knowledge on how to design or redesign ICBT programs for the HF population. A possible future approach to achieve optimal results in treatment of depressive symptoms in HF could be a stepped care model [39] where patients could start with a type of DF or physical exercise, and if the depressive symptoms did not improve, ICBT could be added. However, such models have to be evaluated in further studies.

The secondary outcomes of CAQ and MLHF did not show any significant difference between the ICBT group and the DF group. However, in the ICBT group, a lower cardiac-related anxiety in the subscale of fear and an increased QoL was found in the within-group analysis. The increase in QoL of 6 points in the total MLHF score was not statistically significant; however, a change of 5 points in MLHF has been proposed as a measure of a clinically important change [30].

It is common for depressive symptoms in patients with HF to coexist with anxiety [11]. Anxiety CBT treatment can have a better effect on depressive symptoms than CBT for depression in patients with HF [40]. Thus, anxiety and worries may need special attention when designing or redesigning ICBT interventions for patients with HF and depressive symptoms.

We also found that the age and sex of the participant may need to be taken into account. Higher age and male sex correlated with less change in depressive symptoms in the ICBT group. Older people to some extent seem to benefit from CBT [20,41]; however, the evidence of benefit for them is greater in problem-solving therapy [42,43]. Our ICBT program relied to a large extent on behavioral activation and to a lesser extent on problem-solving therapy [20]. Most patients with HF are older and vulnerable, which raises an important question of whether problem-solving therapy should be used to a greater extent in future studies, as proposed by Alexopoulos et al [44]. Women showed more positive effects compared with men in the ICBT group. This is in line with the results of other ICBT studies [45,46]. However, sex as a predictor of outcome of CBT delivered by other modalities has shown inconsistent results; men have been reported to have a better response in telephone and face-to-face CBT [47]. More research is needed to determine whether CBT and ICBT should be adapted to the different sexes.

The cornerstone of CBT is to encourage participants and involve them in the treatment [48]. We found that activity in the program, as indicated by the number of logins, correlated significantly with a change in depressive symptoms. This suggests that helping participants in ICBT programs to be active is important for a positive outcome. In our program, participants who did not follow the pace of the program were reminded to do so by email. In contrast, others have used more intensive reminder techniques of both text messages and phone calls, and thereby achieved a higher adherence to ICBT treatment [49,50]. This indicates that more direct reminders can motivate less

active participants. The number of modules performed did not correlate with level of depression at follow-up. The reasons for this have not been investigated in this study. However, during the study, we experienced that some patients early in the program reported that they felt better and therefore did not proceed with the next module. This may have affected the result negatively, thus one may speculate that patients might have improved even more if they had completed the program. Our study has shown that ICBT for HF patients with depressive symptoms is feasible. However, further research is needed to develop effective ICBT programs for depressive symptoms in HF patients. Furthermore, this study only evaluated the effect directly after the intervention; thus, the long-term effects of ICBT on depression in patients with HF need to be evaluated in future studies.

The generalizability of the results is limited for several reasons. One major limitation of our study is that it is underpowered. Post hoc power calculation for this study showed a power of 16% and a need for 462 patients to be included to achieve a statistically significant result as regards depressive symptoms. A reason for the need for such a large sample could be floor effects, because patients with mild depression were also included (PHQ-9≥5). A reason for including these patients is that even mild depression has a strong negative impact on QoL in HF patients [51]. The mean age in the study sample was lower compared with the HF population in the community (approximately 78 years) [52]; thus, it is unclear how the program works in older HF patients. Furthermore, the study could only include patients with access to a computer and the Internet, and therefore, the results cannot be generalized to patients without such access. On the other hand, in Sweden, 42% (n=355 793) of the population aged older than 75 years use computers and the Internet at home. This figure is expected to rise to approximately 80% in the coming 5-10 years [53]. There is a potential limitation in relying on self-reported data. However, all patients were identified by diagnostic codes for HF from electronic hospital records and were contacted by telephone to verify their reported medication and comorbidities. There were twice as many participants taking an antidepressant medication in the DF group compared with the ICBT group. The reason for this not being statistically significant is probably due to low power in the study. Subgroup analysis in this study has to be interpreted with caution due to the limited sample size. Missing data were imputed using the EM method. Although Littles' test indicated that the missing data in our study appear to be missing at random, this can never be certain, and missing data and imputation can carry a risk of bias. Initially, all analysis was performed on both nonimputed data and imputed data, and we found no significant differences between the analysis with the exception of the ANCOVA on the physical factor of QoL, which presented a significant difference between the groups on nonimputed data but not on imputed data. There were more patients reporting use of antidepressive medication (nonsignificant) and sleep medication (significant) in the DF group. We do not think that this had any major impact on our result. For example, pharmacological antidepressive treatment in HF patients has shown a poor effect on depression [37]. The lack of power of this study may also have resulted in differences not being detected between participants completing the



intervention and dropouts. Nevertheless, we think that our study is important since interventions for patients with HF and depressive symptoms are not widely studied. To our knowledge, our study is one of the first to investigate the effect of ICBT in HF and depressive symptoms. Development of new interventions is an iterative process [38] and although clear-cut results may be desirable, the novelty of the research area makes this unlikely. With our study's limited sample size and its

recruitment difficulties, the results may best serve as a foundation for further research rather than as clinical recommendations.

Conclusion

Guided ICBT adapted for persons with HF and depressive symptoms was not statistically superior to participation in a Web-based DF. However, within the ICBT group, a statically significant improvement of depressive symptoms was detected.

Acknowledgments

The authors would like to thank the computer technicians George Vleascu and Alexander Alasjö for technical support during the intervention.

This study was funded by grants from the Swedish Heart and Lung Association (grant number E087/13 and E08/14), the Medical Research Council of Southeast Sweden (grant numbers FORSS-374721 and FORSS-470121) and the Region Östergötland (grant numbers LIO-355611, LIO-374831, LIO-443711 and LIO-470271). The funding sources had no influence on the design, procedure, analysis, or interpretation of the results in this study.

Conflicts of Interest

None declared.

Multimedia Appendix 1

Screenshots of the treatment platform.

[PPTX File, 299KB-Multimedia Appendix 1]

Multimedia Appendix 2

Video of treatment platform.

[PPTX File, 47MB-Multimedia Appendix 2]

Multimedia Appendix 3

Change in cardiac anxiety—mean values for total score and subscales of avoidance and heart-focused attention in the 2 groups (n=25 ICBT and n=25 DF).

[PPTX File, 49KB-Multimedia Appendix 3]

Multimedia Appendix 4

Change in Minnesota Living with Heart Failure (MLHF)—total score and factors in the 2 groups (n=25 ICBT and n=25 DF).

[PPTX File, 50KB-Multimedia Appendix 4]

Multimedia Appendix 5

CONSORT-EHEALTH Checklist V1.6.

[PDF File (Adobe PDF File), 1MB-Multimedia Appendix 5]

References

- 1. Johansson P, Dahlström U, Broström A. The measurement and prevalence of depression in patients with chronic heart failure. Prog Cardiovasc Nurs 2006;21(1):28-36. [Medline: 16522966]
- 2. Rutledge T, Reis VA, Linke SE, Greenberg BH, Mills PJ. Depression in heart failure a meta-analytic review of prevalence, intervention effects, and associations with clinical outcomes. J Am Coll Cardiol 2006 Oct 17;48(8):1527-1537 [FREE Full text] [doi: 10.1016/j.jacc.2006.06.055] [Medline: 17045884]
- 3. Rustad JK, Stern TA, Hebert KA, Musselman DL. Diagnosis and treatment of depression in patients with congestive heart failure: a review of the literature. Prim Care Companion CNS Disord 2013;15(4):- [FREE Full text] [doi: 10.4088/PCC.13r01511] [Medline: 24392265]



- 4. Hare DL, Toukhsati SR, Johansson P, Jaarsma T. Depression and cardiovascular disease: a clinical review. Eur Heart J 2014 Jun 1;35(21):1365-1372 [FREE Full text] [doi: 10.1093/eurheartj/eht462] [Medline: 24282187]
- 5. Pattenden JF, Roberts H, Lewin RJ. Living with heart failure; patient and carer perspectives. Eur J Cardiovasc Nurs 2007 Dec;6(4):273-279. [doi: 10.1016/j.ejcnurse.2007.01.097] [Medline: 17383236]
- 6. Muzzarelli S, Leibundgut G, Maeder MT, Rickli H, Handschin R, Gutmann M, et al. Predictors of early readmission or death in elderly patients with heart failure. Am Heart J 2010 Aug;160(2):308-314. [doi: 10.1016/j.ahj.2010.05.007] [Medline: 20691837]
- 7. Kheirbek RE, Alemi F, Citron BA, Afaq MA, Wu H, Fletcher RD. Trajectory of illness for patients with congestive heart failure. J Palliat Med 2013 May;16(5):478-484. [doi: 10.1089/jpm.2012.0510] [Medline: 23545095]
- 8. Simmonds RL, Tylee A, Walters P, Rose D. Patients' perceptions of depression and coronary heart disease: a qualitative UPBEAT-UK study. BMC Fam Pract 2013;14:38 [FREE Full text] [doi: 10.1186/1471-2296-14-38] [Medline: 23509869]
- 9. Shimizu Y, Suzuki M, Okumura H, Yamada S. Risk factors for onset of depression after heart failure hospitalization. J Cardiol 2014 Jul;64(1):37-42 [FREE Full text] [doi: 10.1016/j.jjcc.2013.11.003] [Medline: 24331765]
- 10. Alosco ML, Spitznagel MB, Miller L, Raz N, Cohen R, Sweet LH, et al. Depression is associated with reduced physical activity in persons with heart failure. Health Psychol 2012 Nov;31(6):754-762 [FREE Full text] [doi: 10.1037/a0028711] [Medline: 22924448]
- 11. Dekker RL, Lennie TA, Doering LV, Chung ML, Wu J, Moser DK. Coexisting anxiety and depressive symptoms in patients with heart failure. Eur J Cardiovasc Nurs 2014 Apr;13(2):168-176 [FREE Full text] [doi: 10.1177/1474515113519520] [Medline: 24408885]
- 12. Möller H, Bitter I, Bobes J, Fountoulakis K, Höschl C, Kasper S, et al. Position statement of the European Psychiatric Association (EPA) on the value of antidepressants in the treatment of unipolar depression. Eur Psychiatry 2012 Feb;27(2):114-128. [doi: 10.1016/j.eurpsy.2011.08.002] [Medline: 22119161]
- 13. Beck AT, Dozois DJ. Cognitive therapy: current status and future directions. Annu Rev Med 2011 Feb;62:397-409. [doi: 10.1146/annurev-med-052209-100032] [Medline: 20690827]
- 14. Freedland KE, Carney RM, Rich MW, Steinmeyer BC, Rubin EH. Cognitive Behavior Therapy for Depression and Self-Care in Heart Failure Patients: A Randomized Clinical Trial. JAMA Intern Med 2015 Nov 1;175(11):1773-1782. [doi: 10.1001/jamainternmed.2015.5220] [Medline: 26414759]
- 15. Gary RA, Dunbar SB, Higgins MK, Musselman DL, Smith AL. Combined exercise and cognitive behavioral therapy improves outcomes in patients with heart failure. J Psychosom Res 2010 Aug;69(2):119-131 [FREE Full text] [doi: 10.1016/j.jpsychores.2010.01.013] [Medline: 20624510]
- 16. Andrews G, Cuijpers P, Craske MG, McEvoy P, Titov N. Computer therapy for the anxiety and depressive disorders is effective, acceptable and practical health care: a meta-analysis. PLoS One 2010;5(10):e13196 [FREE Full text] [doi: 10.1371/journal.pone.0013196] [Medline: 20967242]
- 17. Flynn H. Setting the Stage for the Integration of Motivational Interviewing With Cognitive Behavioral Therapy in the Treatment of Depression. Cognitive and Behavioral Practice 2011 Feb;18(1):46-54. [doi: 10.1016/j.cbpra.2009.09.006]
- 18. Driessen E, Hollon S. Cognitive Behavioral Therapy for Mood Disordersfficacy, Moderators and Mediators. The Psychiatric clinics of North America 2010;33(3):537-555.
- 19. Serfaty MA, Haworth D, Blanchard M, Buszewicz M, Murad S, King M. Clinical effectiveness of individual cognitive behavioral therapy for depressed older people in primary care: a randomized controlled trial. Arch Gen Psychiatry 2009 Dec;66(12):1332-1340. [doi: 10.1001/archgenpsychiatry.2009.165] [Medline: 19996038]
- 20. Lundgren J, Andersson G, Dahlström Ö, Jaarsma T, Köhler A, Johansson P. Internet-based cognitive behavior therapy for patients with heart failure and depressive symptoms: A proof of concept study. Patient Education and Counseling 2015;98(8):935-942.
- 21. Sheehan DV, Lecrubier Y, Sheehan KH, Amorim P, Janavs J, Weiller E, et al. The Mini-International Neuropsychiatric Interview (M.I.N.I.): the development and validation of a structured diagnostic psychiatric interview for DSM-IV and ICD-10. J Clin Psychiatry 1998;59 Suppl 20:22-33;quiz 34. [Medline: 9881538]
- 22. Spitzer RL, Kroenke K, Williams JB. Validation and utility of a self-report version of PRIME-MD: the PHQ primary care study. Primary Care Evaluation of Mental Disorders. Patient Health Questionnaire. JAMA 1999 Nov 10;282(18):1737-1744. [Medline: 10568646]
- 23. Kroenke K, Spitzer RL, Williams JB. The PHQ-9: validity of a brief depression severity measure. J Gen Intern Med 2001 Sep;16(9):606-613 [FREE Full text] [Medline: 11556941]
- 24. Hammash MH, Hall LA, Lennie TA, Heo S, Chung ML, Lee KS, et al. Psychometrics of the PHQ-9 as a measure of depressive symptoms in patients with heart failure. Eur J Cardiovasc Nurs 2013 Oct;12(5):446-453. [doi: 10.1177/1474515112468068] [Medline: 23263270]
- 25. Alfonsson S, Maathz P, Hursti T. Interformat reliability of digital psychiatric self-report questionnaires: a systematic review. J Med Internet Res 2014;16(12):e268 [FREE Full text] [doi: 10.2196/jmir.3395] [Medline: 25472463]
- 26. Eifert GH, Thompson RN, Zvolensky MJ, Edwards K, Frazer NL, Haddad JW, et al. The cardiac anxiety questionnaire: development and preliminary validity. Behav Res Ther 2000 Oct;38(10):1039-1053. [Medline: 11004742]



- 27. Rector T, Kubo S, Cohn J. Patients?self-assessment of their congestive heart failure. Part 2: Content, reliability and validity of a new measure, the Minnesota Living with Heart Failure questionnaire. Heart Failure (Oct/Nov) 1987:198-209.
- 28. Middel B, Bouma J, de JM, van SE, Niemeijer MG, Crijns H, et al. Psychometric properties of the Minnesota Living with Heart Failure Questionnaire (MLHF-Q). Clin Rehabil 2001 Oct;15(5):489-500. [Medline: 11594639]
- 29. Garin O, Ferrer M, Pont A, Rué M, Kotzeva A, Wiklund I, et al. Disease-specific health-related quality of life questionnaires for heart failure: a systematic review with meta-analyses. Qual Life Res 2009 Feb;18(1):71-85. [doi: 10.1007/s11136-008-9416-4] [Medline: 19052916]
- 30. Rector TS, Tschumperlin LK, Kubo SH, Bank AJ, Francis GS, McDonald KM, et al. Use of the Living With Heart Failure questionnaire to ascertain patients' perspectives on improvement in quality of life versus risk of drug-induced death. J Card Fail 1995 Jun;1(3):201-206. [Medline: 9420652]
- 31. Vickers AJ, Altman DG. Statistics notes: Analysing controlled trials with baseline and follow up measurements. BMJ 2001 Nov 10;323(7321):1123-1124 [FREE Full text] [Medline: 11701584]
- 32. Blankers M, Koeter MW, Schippers GM. Missing data approaches in eHealth research: simulation study and a tutorial for nonmathematically inclined researchers. J Med Internet Res 2010;12(5):e54 [FREE Full text] [doi: 10.2196/jmir.1448] [Medline: 21169167]
- 33. Barth J, Munder T, Gerger H, Nüesch E, Trelle S, Znoj H, et al. Comparative efficacy of seven psychotherapeutic interventions for patients with depression: a network meta-analysis. PLoS Med 2013;10(5):e1001454 [FREE Full text] [doi: 10.1371/journal.pmed.1001454] [Medline: 23723742]
- 34. American Psychiatric Association. Diagnostic and Statistical Manual of Mental Disorder, 5th edition. Arlington, VA: American Psychiatric Association; 2013.
- 35. Dekker RL, Moser DK, Peden AR, Lennie TA. Cognitive therapy improves three-month outcomes in hospitalized patients with heart failure. J Card Fail 2012 Jan;18(1):10-20 [FREE Full text] [doi: 10.1016/j.cardfail.2011.09.008] [Medline: 22196836]
- 36. Honyashiki M, Furukawa T, Noma H, Tanaka S, Chen P, Ichikawa K, et al. Specificity of CBT for Depression: A Contribution from Multiple Treatments Meta-analyses. Cognitive Therapy & Research 2014;38(3):A.
- 37. O'Connor CM, Jiang W, Kuchibhatla M, Silva SG, Cuffe MS, Callwood DD, et al. Safety and efficacy of sertraline for depression in patients with heart failure: results of the SADHART-CHF (Sertraline Against Depression and Heart Disease in Chronic Heart Failure) trial. J Am Coll Cardiol 2010 Aug 24;56(9):692-699 [FREE Full text] [doi: 10.1016/j.jacc.2010.03.068] [Medline: 20723799]
- 38. Campbell M, Fitzpatrick R, Haines A, Kinmonth AL, Sandercock P, Spiegelhalter D, et al. Framework for design and evaluation of complex interventions to improve health. BMJ 2000 Sep 16;321(7262):694-696 [FREE Full text] [Medline: 10987780]
- 39. Rozanski A, Blumenthal JA, Davidson KW, Saab PG, Kubzansky L. The epidemiology, pathophysiology, and management of psychosocial risk factors in cardiac practice: the emerging field of behavioral cardiology. J Am Coll Cardiol 2005 Mar 1;45(5):637-651 [FREE Full text] [doi: 10.1016/j.jacc.2004.12.005] [Medline: 15734605]
- 40. Tully PJ, Selkow T, Bengel J, Rafanelli C. A dynamic view of comorbid depression and generalized anxiety disorder symptom change in chronic heart failure: the discrete effects of cognitive behavioral therapy, exercise, and psychotropic medication. Disabil Rehabil 2015;37(7):585-592. [doi: 10.3109/09638288.2014.935493] [Medline: 24981015]
- 41. Hyer L, Yeager CA, Hilton N, Sacks A. Group, individual, and staff therapy: an efficient and effective cognitive behavioral therapy in long-term care. Am J Alzheimers Dis Other Demen 2008;23(6):528-539. [doi: 10.1177/1533317508323571] [Medline: 19001352]
- 42. Gellis ZD, Bruce ML. Problem solving therapy for subthreshold depression in home healthcare patients with cardiovascular disease. Am J Geriatr Psychiatry 2010 Jun;18(6):464-474 [FREE Full text] [Medline: 20871804]
- 43. Gellis ZD, Kenaley BL, Ten HT. Integrated telehealth care for chronic illness and depression in geriatric home care patients: the Integrated Telehealth Education and Activation of Mood (I-TEAM) study. J Am Geriatr Soc 2014 May;62(5):889-895. [doi: 10.1111/jgs.12776] [Medline: 24655228]
- 44. Alexopoulos GS, Raue PJ, Sirey JA, Arean PA. Developing an intervention for depressed, chronically medically ill elders: a model from COPD. Int J Geriatr Psychiatry 2008 May;23(5):447-453. [doi: 10.1002/gps.1925] [Medline: 17932995]
- 45. Spek V, Nyklícek I, Cuijpers P, Pop V. Predictors of outcome of group and internet-based cognitive behavior therapy. J Affect Disord 2008 Jan;105(1-3):137-145. [doi: 10.1016/j.jad.2007.05.001] [Medline: 17543392]
- 46. Donker T, Batterham PJ, Warmerdam L, Bennett K, Bennett A, Cuijpers P, et al. Predictors and moderators of response to internet-delivered Interpersonal Psychotherapy and Cognitive Behavior Therapy for depression. J Affect Disord 2013 Oct;151(1):343-351. [doi: 10.1016/j.jad.2013.06.020] [Medline: 23953024]
- 47. Stiles-Shields C, Corden ME, Kwasny MJ, Schueller SM, Mohr DC. Predictors of outcome for telephone and face-to-face administered cognitive behavioral therapy for depression. Psychol Med 2015 Nov;45(15):3205-3215. [doi: 10.1017/S0033291715001208] [Medline: 26077620]
- 48. Lundgren J, Andersson G, Johansson P. Can cognitive behaviour therapy be beneficial for heart failure patients? Curr Heart Fail Rep 2015 Apr;12(2):166-172. [doi: 10.1007/s11897-014-0244-2] [Medline: 25475179]



- 49. Kaldo V, Jernelöv S, Blom K, Ljótsson B, Brodin M, Jörgensen M, et al. Guided internet cognitive behavioral therapy for insomnia compared to a control treatment A randomized trial. Behav Res Ther 2015 Aug;71:90-100 [FREE Full text] [doi: 10.1016/j.brat.2015.06.001] [Medline: 26091917]
- 50. Blom K, Tarkian TH, Wiklund T, Danlycke E, Forssén M, Söderström A, et al. Internet-vs. group-delivered cognitive behavior therapy for insomnia: A randomized controlled non-inferiority trial. Behav Res Ther 2015 Jul;70:47-55 [FREE Full text] [doi: 10.1016/j.brat.2015.05.002] [Medline: 25981329]
- 51. Faller H, Störk S, Schuler M, Schowalter M, Steinbüchel T, Ertl G, et al. Depression and disease severity as predictors of health-related quality of life in patients with chronic heart failure--a structural equation modeling approach. J Card Fail 2009 May;15(4):286-292.e2. [doi: 10.1016/j.cardfail.2008.10.022] [Medline: 19398075]
- 52. McMurray JJ, Adamopoulos S, Anker SD, Auricchio A, Böhm M, Dickstein K, ESC Committee for Practice Guidelines. ESC Guidelines for the diagnosis and treatment of acute and chronic heart failure 2012: The Task Force for the Diagnosis and Treatment of Acute and Chronic Heart Failure 2012 of the European Society of Cardiology. Developed in collaboration with the Heart Failure Association (HFA) of the ESC. Eur Heart J 2012 Jul;33(14):1787-1847 [FREE Full text] [doi: 10.1093/eurheartj/ehs104] [Medline: 22611136]
- 53. Findahl O, Davidsson P. The Swedes and the Internet. Sweden: The Internet Foundation; 2015. Svenskarna och internet 2015 URL: http://www.soi2015.se/ [accessed 2016-07-05] [WebCite Cache ID 6imJRIi3b]

Abbreviations

CAQ: Cardiac Anxiety Questionnaire. **CBT:** cognitive behavioral therapy.

DF: discussion forum.

EM: Expectation-Maximization.

HF: heart failure.

ICBT: Internet-based cognitive behavioral therapy.

MLHF: Minnesota Living with Heart Failure questionnaire.

PHQ-9: Patient Health Questionnaire-9.

QoL: quality of life.

Edited by G Eysenbach; submitted 26.01.16; peer-reviewed by C Nahlén Bose, S Alfonsson; comments to author 03.04.16; revised version received 12.06.16; accepted 17.06.16; published 03.08.16

Please cite as:

Lundgren JG, Dahlström Ö, Andersson G, Jaarsma T, Kärner Köhler A, Johansson P

The Effect of Guided Web-Based Cognitive Behavioral Therapy on Patients With Depressive Symptoms and Heart Failure: A Pilot Randomized Controlled Trial

J Med Internet Res 2016;18(8):e194 URL: http://www.jmir.org/2016/8/e194/

doi: <u>10.2196/jmir.5556</u> PMID: <u>27489077</u>

©Johan Gustav Lundgren, Örjan Dahlström, Gerhard Andersson, Tiny Jaarsma, Anita Kärner Köhler, Peter Johansson. Originally published in the Journal of Medical Internet Research (http://www.jmir.org), 03.08.2016. This is an open-access article distributed under the terms of the Creative Commons Attribution License (http://creativecommons.org/licenses/by/2.0/), which permits unrestricted use, distribution, and reproduction in any medium, provided the original work, first published in the Journal of Medical Internet Research, is properly cited. The complete bibliographic information, a link to the original publication on http://www.jmir.org/, as well as this copyright and license information must be included.

