Original Paper

Virtual Reality for Enhancing the Cognitive Behavioral Treatment of Obesity With Binge Eating Disorder: Randomized Controlled Study With One-Year Follow-up

Gian Luca Cesa^{1,2}, MSc, PsyD; Gian Mauro Manzoni^{3,4}, PsyD, PhD (Psych); Monica Bacchetta¹, PsyD, PhD (Psych); Gianluca Castelnuovo^{3,4}, PsyD, PhD (Psych); Sara Conti¹, MSc, PsyD; Andrea Gaggioli^{1,4}, MSc, PhD (Psych); Fabrizia Mantovani⁵, MSc, PhD (Psych); Enrico Molinari^{3,4}, MSc, PsyD; Georgina Cárdenas-López⁶, PhD; Giuseppe Riva^{1,4}, MSc, PhD (Psych)

⁶Laboratorio de Enseñanza Virtual y Ciberpsicología, Facultad de Psicología, Universidad Nacional Autónoma de México, México, Mexico

Corresponding Author:

Gian Mauro Manzoni, PsyD, PhD (Psych) Psychology Research Laboratory Ospedale San Giuseppe Istituto Auxologico Italiano Via Cadorna, 90 Piancavallo (VB) Verbania, 28824 Italy Phone: 39 323 514278 Fax: 39 323 514278 Email: gm.manzoni@auxologico.it

Abstract

Background: Recent research identifies unhealthful weight-control behaviors (fasting, vomiting, or laxative abuse) induced by a negative experience of the body, as the common antecedents of both obesity and eating disorders. In particular, according to the allocentric lock hypothesis, individuals with obesity may be locked to an allocentric (observer view) negative memory of the body that is no longer updated by contrasting egocentric representations driven by perception. In other words, these patients may be locked to an allocentric negative representation of their body that their sensory inputs are no longer able to update even after a demanding diet and a significant weight loss.

Objective: To test the brief and long-term clinical efficacy of an enhanced cognitive-behavioral therapy including a virtual reality protocol aimed at unlocking the negative memory of the body (ECT) in morbidly obese patients with binge eating disorders (BED) compared with standard cognitive behavior therapy (CBT) and an inpatient multimodal treatment (IP) on weight loss, weight loss maintenance, BED remission, and body satisfaction improvement, including psychonutritional groups, a low-calorie diet (1200 kcal/day), and physical training.

Methods: 90 obese (BMI>40) female patients with BED upon referral to an obesity rehabilitation center were randomly assigned to conditions (31 to ECT, 30 to CBT, and 29 to IP). Before treatment completion, 24 patients discharged themselves from hospital (4 in ECT, 10 in CBT, and 10 in IP). The remaining 66 inpatients received either 15 sessions of ECT, 15 sessions of CBT, or no additional treatment over a 5-week usual care inpatient regimen (IP). ECT and CBT treatments were administered by 3 licensed psychotherapists, and patients were blinded to conditions. At start, upon completion of the inpatient treatment, and at 1-year follow-up, patients' weight, number of binge eating episodes during the previous month, and body satisfaction were assessed by self-report questionnaires and compared across conditions. 22 patients who received all sessions did not provide follow-up data (9 in ECT, 6 in CBT, and 7 in IP).

¹Applied Technology for Neuro Psychology Lab, Istituto Auxologico Italiano, Verbania, Italy

²Centro Obesità e Nutrizione Clinica (CONC), Ospedale Privato Accreditato Villa Igea, Forlì (FC), Italy

³Psychology Research Laboratory, Ospedale San Giuseppe, Istituto Auxologico Italiano, Verbania, Italy

⁴Department of Psychology, Catholic University of Sacred Heart, Milan, Italy

⁵CESCOM-Centre for Research in Communication Sciences, University of Milan-Bicocca, Milan, Italy

Results: Only ECT was effective at improving weight loss at 1-year follow-up. Conversely, control participants regained on average most of the weight they had lost during the inpatient program. Binge eating episodes decreased to zero during the inpatient program but were reported again in all the three groups at 1-year follow-up. However, a substantial regain was observed only in the group who received the inpatient program alone, while both ECT and CBT were successful in maintaining a low rate of monthly binge eating episodes.

Conclusions: Despite study limitations, findings support the hypothesis that the integration of a VR-based treatment, aimed at both unlocking the negative memory of the body and at modifying its behavioral and emotional correlates, may improve the long-term outcome of a treatment for obese BED patients. As expected, the VR-based treatment, in comparison with the standard CBT approach, was able to better prevent weight regain but not to better manage binge eating episodes.

Trial Registration: International Standard Randomized Controlled Trial Number (ISRCTN): 59019572; http://www.controlled-trials.com/ISRCTN59019572 (Archived by WebCite at http://www.webcitation.org/6GxHxAR2G)

(J Med Internet Res 2013;15(6):e113) doi: 10.2196/jmir.2441

KEYWORDS

virtual reality; obesity; binge eating disorders; allocentric lock hypothesis

Introduction

Binge Eating Disorder (BED) is proposed in the Diagnostic and Statistical Manual of Mental Disorders (DSM IV-TR) as a new diagnostic category, requiring further research, within the spectrum of the category Eating Disorders Not Otherwise Specified (EDNOS). BED is characterized by eating a much larger amount of food than most people would consider normal in a discrete amount of time (2 hours). This is associated with a loss of control about what and how much is eaten, but without the compensatory behaviors (vomiting, use of laxatives) typical of bulimia nervosa [1]. On average, individuals suffering from BED have a high prevalence of psychiatric and medical comorbidities, as well as obesity [2]. In fact, BED may occur in up to 30% of extremely obese subjects seeking treatment at weight loss programs [3], and obesity may be observed in approximately 65-70% of people with BED [4]. Cognitive behavioral therapy (CBT) can be considered one of the better clinical approaches available to treat BED [5]. CBT has been shown to reduce binge days and episodes and to improve the psychological features of BED, such as measures of restraint, hunger, and disinhibition surrounding eating. However, CBT alone has not shown strong results in decreased weight and sustained weight reduction in the mid-term (3- and 6-month follow-ups) [2,5].

The rising prevalence of weight-related disorders and the lack of a clear solution are pushing eating disorder and obesity researchers to start collaborating across fields to address them. In particular, their effort is focused on the identification of risk factors that are shared between these weight-related disorders [6]. Apparently, unhealthful weight-control behaviors, such as fasting (going without eating for 24 hours for weight control), vomiting, or laxative abuse, are the common antecedents of both obesity and eating disorders [6-11]. For example, Neumark-Sztainer and colleagues [7] discussed the results of the Project EAT II (Eating Among Teens), a longitudinal study involving 2516 ethnically and socioeconomically diverse adolescents. They report that, 5 years later, the use of unhealthful weight-control behaviors increased the risk for binge eating with loss of control by a factor of six, for being overweight by a factor of three, and for extreme weight-control behaviors, such

http://www.jmir.org/2013/6/e113/

as the use of diet pills and self-induced vomiting by a factor between two and five. A similar result was found by Stice and colleagues [11]: in a different longitudinal study fasting was the best predictor for the future onset, 5 years later, of binge eating and bulimia nervosa. These data have an important clinical implication: the evidence that youths practicing unhealthful weight-control behaviors are at higher risk for obesity implies that prevention and treatment interventions should also focus on the causes of these behaviors. A study by Kostanski and Gullone [12] with a sample of 431 Australian pre-adolescent children (7-10 years) offers a possible interpretation: pre-adolescents as young as 7 years of age are unsatisfied with their body appearance and deliberately engage in restrictive eating behaviors. Moreover, a recent study [13] showed that in adolescents frequent self-weighing is associated with lower body satisfaction and higher rates of unhealthy and extreme weight control behaviors.

In particular, according to the allocentric lock hypothesis (ALH) [14,15], individuals with obesity and eating disorders may be locked to an allocentric (observer view) negative image schema [16] of their body that is no longer updated by contrasting egocentric representations driven by perception. In other words, these patients may be locked to a negative image of their body that perception is not able to update even after a demanding diet and a significant weight loss. In sum, they cannot win. Whatever they do to modify their real body, they will always be locked in a negative body perception that they hate. This situation usually has two effects: subjects either start more radical dietary restraint or, at the opposite end, decide to stop any form of food control and start "disinhibited" eating behaviors. The passage from a locked allocentric representation to eating or weight disorders may be explained by social influence: media and culture promote diet as the best way to improve body image satisfaction. However, the impossibility of improving body image, even after a demanding diet, locks the patient into an unsatisfying body experience.

Although the ALH is starting to be backed by research data with anorectic patients [17,18], we decided to include in a CBT approach a virtual reality (VR) protocol aimed both at unlocking the negative memory of the body [15] and at modifying its behavioral and emotional correlates within an inpatient,

XSL•FO RenderX

medically managed, intensive cognitive-behavioral BED treatment.

The purpose of this study is to evaluate the brief and long-term efficacy of the proposed approach (VR-enhanced CBT for obese inpatients with BED) in a randomized controlled trial. Outcome measures are weight, number of binge eating episodes during the previous month, and body satisfaction. We hypothesize that the VR-enhanced CBT (ECT) is more effective than standard CBT and a control condition in (1) maintaining and further improving weight loss, and (2) maintaining binge eating remission at 1-year follow-up after discharge from a multimodal medically managed inpatient program (IP). Furthermore, we hypothesize that ECT is more effective than standard CBT and a control condition in improving and maintaining body satisfaction.

The study was approved by the Ethical Committee of the Istituto Auxologico.

Methods

Participants and Procedures

Table 1. Baseline characteristics.

This study was a randomized controlled trial (ISRCTN 59019572). In total, 124 consecutive patients seeking treatment at the Eating Disorder Unit of the Istituto Auxologico Italiano, Verbania, Italy, were seen for screening interviews for admission to the study. Criteria for participation included the following: (1) women aged 18-50 years, (2) who met DSM-IV-TR criteria

for BED for at least 6 months prior to the beginning of the study, (3) no other concurrent severe psychiatric disturbance (psychosis, depression with suicidal risk, alcohol or drug abuse), (4) no concurrent involvement in other treatment for BED, including pharmacotherapy, (5) no concurrent medical condition not related to the disorder, and (6) written and informed consent to participate.

Of these, 34 either did not fulfill inclusion criteria or were excluded for other reasons (eg, time constraints). All patients meeting the inclusion criteria were then consecutively and randomly assigned to one of the three experimental conditions described below. The randomization scheme was generated by using a randomization website [19]. After allocation, 24 patients declined participation in the study (Figure 1). In total, 66 female patients (mean age 31.79±7.9 years, mean weight 106.6±17.7 kg, mean height 162±7 cm, mean BMI 40.5±5.2) entered the treatment phase (Figure 1; a detailed description of the inclusion criteria is included in the CONSORT-ehealth form available in Multimedia Appendix 1). The sample characteristics are shown in Table 1. Baseline comparisons among the three groups showed a difference only in marital status. Percentages of married patients were significantly higher in the IP group and, to a lesser extent, in the ECT group than in the CBT group.

The VR-enhanced CBT and traditional CBT (see below for treatment details) were administered by 2 licensed clinical psychologists and 1 licensed psychotherapist under the supervision of a senior licensed psychotherapist. The 3 therapists were randomized to the two treatment conditions.

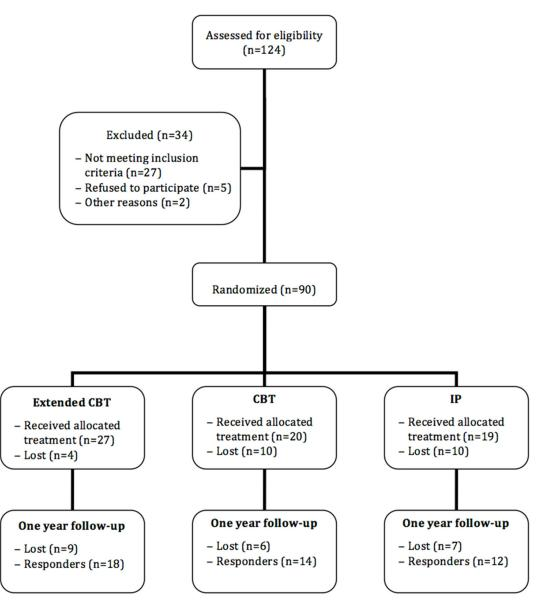
		ECT (n=27)	CBT (n=20)	IP (n=19)	Р
Age, mean (SD), years		32.9 (8.8)	29.9 (7.95)	32.2 (6.36)	.324 ^a
Weight, mean (SD), kg		103 (18.2)	106.6 (8.9)	111.6 (22.9)	.223 ^a
BMI, mean (SD), kg/m ²		39.2 (5.3)	41.1 (3.3)	41.8 (6.3)	.189 ^a
Education, n (%)					
	University	4 (14.8)	1 (5)	2 (10.5)	.481 ^b
	High school	14 (51.9)	12 (60)	14 (73.7)	
	Lower education	9 (33.3)	7 (35)	3 (15.8)	
Marital status, n (%)					
	Married	(44.4)	(25)	(68.4)	.026 ^b

^aKruskall-Wallis test with Monte Carlo *P* estimation.

^bChi-square test with Monte Carlo P estimation.



Figure 1. Clinical trial flowchart.



The Integrated Multimodal Medically Managed Inpatient Program

The integrated multimodal medically managed inpatient program (IP) was the common treatment condition for all the participants. It consisted of hospital-based living for a duration of 6 weeks. Inpatients received medical, nutritional, physical, and psychological care. In particular, they maintained a low-calorie diet (tailored to patients' needs), entered weekly nutritional groups held by dieticians, received psychological support both in individual and group settings, and undertook physical training. Participants who were allocated to this condition were considered "controls" and did not enter the following treatments.

Cognitive Behavior Therapy

During the inpatient program, participants allocated to this condition received 15 additional cognitive behavior therapy (CBT) sessions over 5 weeks. Therapists followed a detailed manual that outlined the contents of each session. This manual was based on the CBT approach described by Fairburn and

```
http://www.jmir.org/2013/6/e113/
```

RenderX

colleagues [20,21] and by Ricca and colleagues [22]. It was developed during a year of intensive pilot work and adapted to the inpatient setting. In particular, after the first inpatient week, participants entered 5 weekly group sessions and 10 biweekly individual sessions. The first 8 individual sessions were structured according to Stage 1 of the CBT manual for binge eating. They focused on an overview of the goals of the treatment program, the use of self-monitoring records to identify high-risk situations that might trigger binge eating, support in normalizing eating patterns, and the identification of behavioral strategies for coping with high-risk situations for binge eating. The final 2 individual sessions focused on the maintenance of improvement and on relapse prevention.

The group sessions were structured according to Stage 2 of the CBT manual for binge eating. They focused on problem-solving strategies and cognitive interventions targeting concerns about body weight and shape and problematic eating. After hospital discharge, continuity of care and support through telecommunication devices (email, chat, and telephone as

preferred) were offered to each patient. Contacts were not scheduled and were dependent on patients' needs.


VR-Enhanced Cognitive Behavior Therapy

Like the CBT condition, participants allocated to VR-enhanced cognitive behavior therapy (ECT) received 15 additional sessions over 5 weeks. After the inpatients' first week, participants entered 5 weekly group sessions similar to the CBT ones (focused on concerns about body weight and shape and problematic eating) and 10 biweekly VR sessions. ECT treatment was based on a detailed protocol describing the contents of each of the 15 sessions [23,24]. For the virtual reality sessions, NeuroVR open-source software was used [25-27]. NeuroVR includes 14 virtual environments used by the therapist during a 60-minute session with the patient (see Figure 2). The

environments present critical situations related to the maintaining/relapse mechanisms (Home, Supermarket, Pub, Restaurant, Swimming Pool, Beach, Gymnasium) and two body image comparison areas. Through the VR experience, patients practiced both eating/emotional/relational management and general decision-making and problem-solving skills. By directly practicing these skills within the VR environment, patients were helped in developing specific strategies for avoiding and/or coping with triggering situations.

The first session was used to assess any stimuli that could elicit abnormal eating behavior. Specifically, the attention was focused on a patient's concerns about food, eating, shape, and weight. The next 14 sessions were used to assess and modify the following.

Figure 2. A screenshot of the NeuroVR 2 open-source software.



Expectations and Emotions Related to Food and Weight (Functional Analysis)

The therapist helped patients to recognize why they eat and what they need to either avoid or cope with the specific emotional/behavioral triggers. This was achieved by integrating different cognitive-behavioral methods: Countering, Alternative Interpretation, Label Shifting, and Deactivating the Illness Belief.

Strategies Used to Cope With Difficult Interpersonal and Potential Maintenance Situations

The patient practiced old behaviors and tested new ones. This was achieved both by using the Temptation Exposure with Response Prevention [28,29] (skills training) and by working

XSL•FO

on these three empowering dimensions [30]: perceived control, perceived competence, and goal internalization (fostering the motivation).

Body Experience of the Subject

To do this, the virtual environment integrates the therapeutic methods used by Butter & Cash [31] and Wooley & Wooley [32] with the body image rescripting protocol based on ALH (see Table 2) [15,33].

In particular, we used the virtual environment in the same way as guided imagery [34] is used in the cognitive and visual/motorial approach.

After hospital discharge, continuity of care and support through telecommunication devices (email, chat, and telephone as

preferred) were offered also to patients allocated to this were not scheduled and were dependent on patients' needs. condition. As in the previously described condition, contacts

Table 2. The VR body image rescripting protocol (adapted from Riva, 2011).

Phase 1:	During a clinical interview, the patient is asked to relive the contents of the negative body image and the situation/s in
Interview	which it was created and/or reinforced (eg, "being teased by my boyfriend at home") in as much detail as possible. The meaning of the experience for the patient was also elicited.
Phase 2:	The clinician reproduces the setting of the identified situation (eg, "the corridor of the classroom where my boyfriend
Development of the VR scene	teased me") using one of the different scenes available in the free NeuroVR software.
Phase 3:	The patient is asked to re-experience the event in VR from a first person perspective (the patient does not see his/her body
Egocentric experience of the VR scene	in the scene) expressing and discussing his/her feelings. The patient is then asked what was needed to happen to change the feelings in a positive direction. The main cognitive techniques used in this phase, if needed, are:
	Countering: Once a list of distorted perceptions and cognitions is developed, the process of countering these thoughts and beliefs begins.
	Label Shifting: The patient first tries to identify the kinds of negative words she uses to interpret situations in her life, such as bad, terrible, obese, inferior, and hateful. The situations in which these labels are used are then listed. The patient and therapist replace each emotional label with two or more descriptive words.
Phase 4:	The patient is asked to re-experience the event in VR from a third person perspective (the patient sees his/her body in the
Allocentric experience of the VR scene	scene) intervening both to calm and reassure his/her virtual avatar and to counter any negative evaluation. The therapist follows the Socratic approach, for example, "What would need to happen for you to feel better? How does it look through the eyes of a third person? Is there anything you as a third person would like to do? How do the other people respond?" The main cognitive techniques used in this phase, if needed, are:
	Alternative Interpretation: The patient learns to stop and consider other interpretations of a situation before proceeding to the decision-making stage.
	Deactivating the Illness Belief: The therapist first helps the client list his/her beliefs concerning weight and eating.

Assessment

Assessments were obtained 1 week after the start of the inpatient program, at the last week, and at 1-year follow-up (by postal mail). Height was measured with a stadiometer, and weight was assessed with the participant in lightweight clothing with shoes removed, on a balance beam scale. A single question extracted from the EDI-Symptom Checklist [35] was administered at each time-point to assess the number of binge eating episodes (with binge eating defined as the consumption of unusually large amounts of food with a subjective sense of loss of control during the last month). Data at follow-up were self-reported. The following self-report questionnaires were also administered 1 week after the start of the inpatient program, at the last week, and at 1-year follow-up (by postal mail):

- *The Italian version* [36] *of the Body Satisfaction Scale (BSS)* [37]: The scale consists of a list of 16 body parts, half involving the head (above the neck) and the other half involving the body (below the head). The subjects rate their satisfaction with each of these body parts on a 7-point scale: the higher the rating, the more dissatisfied the individual.
- The Italian version [38] of the Body Image Avoidance Questionnaire (BIAQ) [39]: The BIAQ is a 19-item self-report questionnaire on avoidance of situations that provoke concern about physical appearance, such as avoidance of tight-fitting clothes, social outings, and physical intimacy. In particular, the questionnaire measures the avoidance behaviors and grooming habits associated with negative body image.
- Contour Drawing Rating Scale (CDRS) [40]: This is a set of 9 male and female figures with precisely graduated

```
http://www.jmir.org/2013/6/e113/
```

RenderX

increments between adjacent size. In this test, subjects rate the figures based on the following instructional protocol: (a) current size and (b) ideal size. The difference between the ratings is called the "self-ideal discrepancy score" and is considered to represent the individual's dissatisfaction.

Statistical Analysis

A power calculation was done to evaluate the possibility of detecting statistically significant differences both between the groups (independent measures) and within groups (repeated measures). Given the low/medium statistical power due to the relatively small number of participants, the non-normality of several distributions and the unbalanced groups, we decided to use the exact methods with Monte Carlo approximation: a series of nonparametric statistical algorithms that enable researchers to make reliable inferences when data are sparse, heavily tied or unbalanced, not normally distributed, or fail to meet any of the underlying assumptions necessary for reliable results using the standard asymptotic method [41]. The exact methods with Monte Carlo approximation used for comparisons are the Kruskal-Wallis test with post hoc analysis [42] for independent measures, the Wilcoxon rank-sum test for repeated measures, and Chi-square for categorical variables, with alpha=0.5, two-tailed. Weight data were analyzed with an intention-to-treat (ITT) analysis with nonresponders at follow-up assumed to have regained 0.3 kg per month-an assumption already used in previous studies [43,44]. Also, missing data in number of binge eating episodes during the previous month were replaced with baseline values carried forward (BCF), assuming that nonresponders had worsened. Differently, missing data at follow-up in the BSS, BIAQ, and CDRS questionnaires were not imputed because we had no assumption about the missing process. Odds ratios with confidence intervals were also

calculated with respect to the percentage maintaining or improving the weight loss at follow-up for ECT and CBT treatment conditions in comparison with the inpatient program alone. Data were analyzed using SPSS 16.0.

Results

Inpatient Treatment Analysis

Outcome data were available for all the participants at the end of treatment. Weight significantly decreased in all the three conditions (ECT: -6.17 kg, CI -7 to -5.3, P<.001; CBT: -7.1 kg, CI -7.9 to -6.2, P<.001; IP: -6.6 kg, CI -8.1 to -5.2, P<.001) without any significant differences between them (Table 3). This was an expected result because all the participants underwent the same 6-week medically managed inpatient treatment including a low-calorie diet and physical training (30 minutes of walking two times a week as a minimum). For the same reason, the number of binge eating episodes decreased to zero in all the three groups (Figure 3).

Body satisfaction (BSS and CDRS) significantly improved in all the groups too, with no difference across them, while body image concerns (BIAQ-Total) significantly improved only in the ECT condition. This result probably means that experiencing a medically managed inpatient treatment helped in accepting one's own body and in decreasing dissatisfaction towards it, but only the treatment enhanced by VR exposure was effective in improving body satisfaction in relation to typical avoidance situations (Table 3).

Follow-up Analysis

One year follow-up data were available for 66.6% (n=44) of the participants who initially entered and completed the treatment phase. Drop-out rates were similar for each group. Patients who did not respond to the follow-up call were not interviewed about their reasons for not attending the final assessments. Differences between those who did and did not respond were tested for all the variables at baseline and at the end of treatment. Statistically significant differences were found only in median numbers of baseline binge eating episodes (12 responders, 16 non-responders). With respect to the two treatment conditions, responders were only those patients who had at least one telepsychological session through telecommunication devices with the clinical psychologist or psychotherapist to whom they had been initially assigned for treatment.

ITT analysis of weight and BMI outcomes after 1-year follow-up show a different picture in comparison with the previous results (Table 3). First, statistically significant weight and BMI increases were observed in the IP group (from 105 kg to 109.3 kg; *P*<.001), while no statistically significant weight and BMI changes were found between the end of the inpatient treatment and the 1-year follow-up in CBT and ECT groups. In addition, statistically significant differences in weight and BMI median scores at follow-up were found across the three groups in favor of ECT (Table 4). In fact, only ECT was effective in further improving weight loss at 1-year follow-up.

		ECT (n=	=27 ^a)		CBT ^a	BT ^a		IP^{a}			P^{b}
		Mean	SD	Median	Mean	SD	Median	Mean	SD	Median	
BSS		· · · · · · · · · · · · · · · · · · ·			•	- ·			•		
	At entry	54.85	12.8	55	60.35	8.7	62	57	12.8	57	.281
	Upon completion	45	13.9	43	52	15.5	51	47.84	13	46	.353
CDRS											
	At entry	1.85	0.35	1.8	2.3	1.65	1.8	1.8	0.44	1.8	.886
	Upon completion	1.58	0.36	1.5	2.02	1.69	1.6	1.6	0.35	1.5	.711
BIAQ-Total											
	At entry	34.4	8.5	36	33.85	5.8	33	35.53	7.16	36	.681
	Upon completion	27.2	7.23	28	31.95	6.9	32	33.1	10.26	32	.031

Table 3. Means, standard deviations, and medians for BSS, CDRS, and BIAQ-Total at entry to the study and upon completion of the inpatient program.

^aNonresponders are assumed to have regained 3.6 kg, 0.3 per month.

^bKruskall-Wallis test with Monte Carlo P estimation across groups at each time point.



Figure 3. Monthly mean number of binge eating episodes at baseline, at the end of the inpatient treatment and at 1-year follow-up (dropouts at follow-up are assumed to have regained the baseline score).

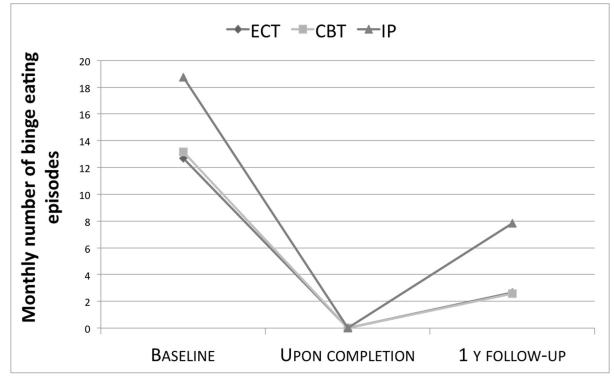


Table 4. Means, standard deviations, and medians for weight and BMI at entry of the study, upon completion of the inpatient program, and at 1-year follow-up by group.

		ECT (n=27 ^a)		CBT ^a			IP ^a			P ^b	
		Mean	SD	Median	Mean	SD	Median	Mean	SD	Median	
Weight (kg)	· · ·				·			-			-
	At entry	103	18.2	97.6	106.6	8.9	105.8	111.7	22.9	109	.223
	Upon completion	96.9	16.7	93.6	99.5	7.9	100	105	21.8	102	.251
	1-year follow-up	96	16.3	92	101	9.4	103.7	109.3	22.6	112	.032
BMI											
	At entry	39.2	5.3	38.1	41.1	3.3	40.8	41.8	6.3	42	.189
	Upon completion	36.9	5	36.5	38.3	3	38	39.3	5.9	40.3	.228
	1-year follow-up	36.6	5	36.2	39	3.6	39.1	40.9	6	41.5	.015

^aNonresponders are assumed to have regained 3.6 kg, 0.3 per month.

^bKruskall-Wallis test with Monte Carlo P estimation across groups at each time point.


With respect to percentages of weight and BMI reductions at 1-year follow-up from baseline, almost significant differences emerged between the three groups (P=.052 for both) in favor of ECT and CBT (Figure 4). Post hoc comparisons showed a significant difference between ECT and IP (P=.027). Furthermore, ECT was significantly better after 1-year follow-up in improving or maintaining weight loss after treatment than IP alone. The percentages of participants who succeeded in weight maintenance or in further loss was 44.4% in ECT versus 10.5% in IP (OR 6.8, 95% CI 1.3-35.4, P=.014). Also CBT was significantly better after 1-year follow-up in improving or maintaining weight loss than IP alone, with 40% of participants being successful (OR 5.7, 95% CI 1.09-31.5, P=.035). With

respect to the 5% weight loss criterion (from baseline), ITT analyses did not detect any statistically significant difference across groups, even if percentages show a trend in favor of ECT (ECT 55.6%, CBT 50%, and IP 31.6%).

Monthly number of binge eating episodes significantly increased from zero in all three groups at 1-year follow-up. ITT analysis with BCF found no statistically significant difference between the groups in follow-up median scores (Figure 3). This was largely due to the relatively great number of nonresponders we handled, assigning them the baseline scores. We decided to impute missing data in order to preserve statistical power, and we used BCF because we assumed that nonresponders had worsened.

Given that drop-out rates were not different among the three groups, we also ran a sensitivity analysis by excluding patients who did not answer the follow-up call. Results were not dissimilar and depicted the same picture we observed with imputed data. Follow-up analyses were not performed on BSS, BIAQ, and CDRS scores because missing data were not imputed and a responders-only analysis was unfeasible due to the critical lack of information. Statistical power would have been insufficient to detect even large differences across groups and the risk of type II error would have been quite inflated.

Figure 4. Median percent weight reduction at the end of the inpatient treatment and at 1-year follow-up (dropouts at follow-up are assumed to have regained 3.6 kg, 0.3 per month).



Discussion

We presented a randomized controlled clinical trial testing and comparing a new VR-enhanced CBT approach with standard CBT for the treatment of obese individuals with BED. Starting from the ALH [14]—suggesting that individuals with obesity may be locked to an allocentric (observer view) negative

http://www.jmir.org/2013/6/e113/

RenderX

memory of the body that is no longer updated by contrasting egocentric representations driven by perception—we decided to include in the standard CBT approach to BED patients a VR-based protocol aimed at both unlocking the negative memory of the body and modifying its behavioral and emotional correlates.

We tested the efficacy of the VR-enhanced CBT on 66 female obese (BMI>40) patients with BED referred to a 6-week medically managed inpatient program (IP). Participants were randomly divided in three groups: IP (control condition), IP+CBT (15 additional sessions of group and individual CBT sessions), and IP+ECT (15 additional sessions of CBT group and VR individual sessions). We found that the inpatient program was effective in reducing weight in a sample of obese patients with BED in a relatively brief period (6 weeks) and independently from the added CBT and ECT treatments. This was a largely expected result given the highly controlled environment in which patients attended the multimodal program. The VR-enhanced CBT (ECT) delivered during the inpatient program showed to be effective in the long term. In fact, ECT proved superior to the inpatient program alone in preventing weight regain and in further improving the weight loss after 1-year follow-up. Also, standard CBT was more effective than the inpatient program alone in preventing weight regain. However, follow-up scores with nonresponders assumed to have regained 3.6 kg (0.3 per month) show a significant difference in favor of ECT. Indeed, only ECT was effective in further improving weight loss at 1-year follow-up. On the contrary, control participants regained on average most of the weight they had lost during the inpatient program.

Binge eating episodes decreased to zero during the inpatient program (because of the same reasons explained for weight reduction) but were reported again in all three groups at 1-year follow-up. However, in the ITT analysis with BCF, a substantial regain was observed only in the group who received the inpatient program alone, while both ECT and CBT were successful in maintaining a low rate of monthly binge eating episodes (Figure 3).

Limitations

Some study limitations deserve attention. The first and most important one is the medium-high rate of nonresponders (33.4%); thus, our follow-up results have to be considered with caution. In order to preserve the ITT principle and statistical power, we handled missing data by imputation, assuming that patients who did not provide data at 1-year follow-up had worsened. With respect to weight, we imputed data according to a plausible empirical rule already used in previous studies [43,44], while missing data in a number of binge eating episodes were handled by an imputation method (BCF) that deserves more critical consideration [45]. Second, the CBT treatment used in this study is a reduced (6-week) version of the Oxford outpatient protocol [20,21]. Obviously, major changes have been made to the original 44-week format, so we cannot compare our results with ones obtained in studies that implemented the original protocol. Third, no other psychosocial variable was measured beyond body image satisfaction. As a reviewer suggested, measures of emotional and social functioning would have added further information on the efficacy of the ECT treatment. We agree and hope that future studies on this novel VR-enhanced treatment will include further measures of psychological, emotional, and social variables that can act as outcomes as well as mediators or moderators of treatment efficacy.

Conclusion

The rising prevalence of weight-related disorders and the lack of a clear solution are pushing eating disorder and obesity researchers to collaborate. In particular, their efforts have identified a critical risk factor: unhealthful weight-control behaviors, such as fasting, vomiting, or laxative abuse, are the common antecedents of both obesity and binge eating. But why do these subjects decide to start such radical weight-control behaviors? The answer underlined both by clinical practice and by research studies is simple: because subjects do not like their bodies.

Given the importance of body image satisfaction for the quality of life of these patients, these findings argue for the potential benefits of treatment strategies for improving body satisfaction. Unfortunately, this vision is not shared by the existing treatment protocols. As noted by Rosen 15 years ago, only a third of cognitive-behavioral treatments assessed in his review addressed body image specifically [46]. The situation still has not changed very much. And when it happens, the focus is more on shape concerns and over-evaluation than on the experience and perception of a fat body [47].

Recently the ALH [14,15] offered a clear link between a negative body image and the etiology of obesity and eating disorders, ie, patients may be locked to an allocentric (observer view) negative image schema of their body that is not updated by contrasting egocentric representations driven by perception. In other words, they cannot win: whatever they do to modify their real body, they will always be present in a virtual body that they hate. This situation has usually two effects: subjects either start more radical dietary restraint or, the opposite, they decide to stop any form of food control and start "disinhibited" eating behaviors.

In this study, we tested a modified CBT approach that included a VR-based treatment to target this issue. VR can be considered an "embodied technology" for its effects on body perceptions [48]. On one side, different authors showed that is possible to use VR both to induce illusory perceptions, eg, a fake limb [49], by altering the normal association between touch and its visual correlate. It is even possible to generate a body transfer illusion [50]: Slater and colleagues substituted the experience of male subjects' own bodies with a life-sized virtual human female body. On the other side, it is also possible to use VR to improve body image [51,52], even in patients with eating disorders [23,53,54] or obesity [55,56]

Despite the study limitations discussed above, findings support the hypothesis that the integration of a VR-based treatment, aimed at both unlocking the negative memory of the body and at modifying its behavioral and emotional correlates, may improve the long-term outcome of a treatment for obese BED patients. This result is in line with the recent review [57] about the use of VR for the treatment of body image in eating disorders. The authors concluded their paper with the following words: "VR-based therapies seem to be especially suitable for improving body image both in ED patients and in subclinical samples...All these studies showed significantly greater improvement in measures related with body image when the VR component was added." (p. 9). The ALH discussed in this

paper may be a possible explanation for this result. However, due to the integrated structure of the VR intervention and to the assessment tools used in the trial, we are not able to verify a possible direct effect of the proposed treatment on the allocentric lock (only indirect through a better body satisfaction). So, future studies are needed to further explore and verify this specific hypothesis.

As expected, the VR-based treatment, in comparison with the standard CBT approach, was able to better prevent weight regain but not to better manage binge eating episodes. This is because both CBT and ECT shared the same protocol on problem-solving

strategies and cognitive interventions targeting problematic eating.

Future research should focus on using meta-analysis techniques in order to test the real strength of effects found in the clinical studies, and on conducting more controlled studies comparing VR-based treatments with traditional ones. To reach this goal, the "Laboratorio de Enseñanza Virtual y Ciberpsicología" at the School of Psychology of the Universidad Nacional Autonoma de Mexico, in cooperation with the Obesity Unit of the Medica Sur Hospital in Mexico City, have recently started a controlled clinical trial [58,59].

Acknowledgments

The present work was supported by the Commission of the European Communities (CEC), through its IST program (Project VEPSY Updated and Project INTREPID) and by the Italian MIUR FIRB program (Project IVT2010).

Conflicts of Interest

None declared.

Multimedia Appendix 1

CONSORT-EHEALTH checklist V1.6.2 [59].

[PDF File (Adobe PDF File), 987KB-Multimedia Appendix 1]

References

- 1. APA. Diagnostic and Statistical Manual of Mental Disorders, 4th ed, Text Revision. Washington, DC: American Psychiatric Association; 2000.
- 2. Brownley KA, Berkman ND, Sedway JA, Lohr KN, Bulik CM. Binge eating disorder treatment: a systematic review of randomized controlled trials. Int J Eat Disord 2007 May;40(4):337-348. [doi: <u>10.1002/eat.20370</u>] [Medline: <u>17370289</u>]
- Hsu LK, Mulliken B, McDonagh B, Krupa Das S, Rand W, Fairburn CG, et al. Binge eating disorder in extreme obesity. Int J Obes Relat Metab Disord 2002 Oct;26(10):1398-1403 [FREE Full text] [doi: 10.1038/sj.ijo.0802081] [Medline: 12355338]
- 4. Grucza RA, Przybeck TR, Cloninger CR. Prevalence and correlates of binge eating disorder in a community sample. Compr Psychiatry 2007;48(2):124-131 [FREE Full text] [doi: 10.1016/j.comppsych.2006.08.002] [Medline: 17292702]
- Yager J. Binge eating disorder: the search for better treatments. Am J Psychiatry 2008 Jan;165(1):4-6. [doi: 10.1176/appi.ajp.2007.07101541] [Medline: 18178748]
- 6. Haines J, Neumark-Sztainer D. Prevention of obesity and eating disorders: a consideration of shared risk factors. Health Educ Res 2006 Dec;21(6):770-782 [FREE Full text] [doi: 10.1093/her/cyl094] [Medline: 16963727]
- Neumark-Sztainer D, Wall M, Guo J, Story M, Haines J, Eisenberg M. Obesity, disordered eating, and eating disorders in a longitudinal study of adolescents: how do dieters fare 5 years later? J Am Diet Assoc 2006 Apr;106(4):559-568. [doi: 10.1016/j.jada.2006.01.003] [Medline: 16567152]
- 8. Neumark-Sztainer D. Preventing obesity and eating disorders in adolescents: what can health care providers do? J Adolesc Health 2009 Mar;44(3):206-213. [doi: 10.1016/j.jadohealth.2008.11.005] [Medline: 19237105]
- 9. Johnston JM. Eating disorders and childhood obesity: who are the real gluttons? CMAJ 2004 Dec 7;171(12):1459-1460 [FREE Full text] [doi: 10.1503/cmaj.1041111] [Medline: 15583186]
- 10. Stice E, Presnell K, Shaw H, Rohde P. Psychological and behavioral risk factors for obesity onset in adolescent girls: a prospective study. J Consult Clin Psychol 2005 Apr;73(2):195-202. [doi: 10.1037/0022-006X.73.2.195] [Medline: 15796626]
- Stice E, Davis K, Miller NP, Marti CN. Fasting increases risk for onset of binge eating and bulimic pathology: a 5-year prospective study. J Abnorm Psychol 2008 Nov;117(4):941-946 [FREE Full text] [doi: 10.1037/a0013644] [Medline: 19025239]
- 12. Kostanski M, Gullone E. Dieting and body image in the child's world: conceptualization and behavior. J Genet Psychol 1999 Dec;160(4):488-499. [doi: 10.1080/00221329909595561] [Medline: 10584324]
- Friend S, Bauer KW, Madden TC, Neumark-Sztainer D. Self-weighing among adolescents: associations with body mass index, body satisfaction, weight control behaviors, and binge eating. J Acad Nutr Diet 2012 Jan;112(1):99-103 [FREE Full text] [doi: 10.1016/j.jada.2011.08.036] [Medline: 22717180]
- 14. Riva G. Neuroscience and eating disorders: the allocentric lock hypothesis. Med Hypotheses 2012 Feb;78(2):254-257. [doi: 10.1016/j.mehy.2011.10.039] [Medline: 22100628]

- 15. Riva G. The key to unlocking the virtual body: virtual reality in the treatment of obesity and eating disorders. J Diabetes Sci Technol 2011 Mar;5(2):283-292 [FREE Full text] [Medline: 21527095]
- 16. Dodge E, Lakoff G. Image schemas: From linguistic analysis to neural grounding. In: Hampe B, editor. From perception to meaning: image schemas in cognitive linguistics. Berlin: Walter de Gruyter; 2005:57-91.
- 17. Riva G, Gaudio S. Allocentric lock in anorexia nervosa: new evidences from neuroimaging studies. Med Hypotheses 2012 Jul;79(1):113-117. [doi: 10.1016/j.mehy.2012.03.036] [Medline: 22546757]
- 18. Gaudio S, Riva G. Body Image Disturbances in Anorexia: The link between functional connectivity alterations and reference frames. Biological Psychiatry 2013 May;73(9):e25-e21. [doi: 10.1016/j.biopsych.2012.1008.1028]
- 19. Randomization. URL: <u>http://randomization.com/</u> [accessed 2013-05-14] [WebCite Cache ID 6Gbi6xS5c]
- 20. Fairburn CG. Overcoming binge eating. New York: Guilford Press; 1995.
- 21. Fairburn CG, Wilson GT. Cognitive-behavioral therapy for binge eating and bulimia nervosa: A comprehensive treatment manual. In: Binge eating: nature, assessment, and treatment. New York: Guilford Press; 1993.
- 22. Ricca V, Mannucci E, Zucchi T, Rotella CM, Faravelli C. Cognitive-behavioural therapy for bulimia nervosa and binge eating disorder. A review. Psychother Psychosom 2000;69(6):287-295. [Medline: <u>11070440</u>]
- 23. Riva G, Bacchetta M, Baruffi M, Rinaldi S, Vincelli F, Molinari E. Virtual reality-based experiential cognitive treatment of obesity and binge-eating disorders. Clinical Psychology and Psychotherapy 2000;7:209-219.
- 24. Riva G, Bacchetta M, Cesa G, Conti S, Molinari E. Virtual Reality and Telemedicine Based Experiential Cognitive Therapy: Rationale and Clinical Protocol. In: Riva G, Galimberti C, editors. Towards CyberPsychology: Mind, Cognition and Society in the Internet Age. Amsterdam: IOS Press; 2001:273-308.
- 25. Riva G, Gaggioli A, Villani D, Preziosa A, Morganti F, Corsi R, et al. NeuroVR: an open source virtual reality platform for clinical psychology and behavioral neurosciences. Stud Health Technol Inform 2007;125:394-399. [Medline: <u>17377310</u>]
- 26. Riva G, Gaggioli A, Grassi A, Raspelli S, Cipresso P, Pallavicini F, et al. NeuroVR 2--a free virtual reality platform for the assessment and treatment in behavioral health care. Stud Health Technol Inform 2011;163:493-495. [Medline: 21335845]
- 27. Riva G, Carelli L, Gaggioli A, Gorini A, Vigna C, Corsi R, et al. NeuroVR 1.5 a free virtual reality platform for the assessment and treatment in clinical psychology and neuroscience. Stud Health Technol Inform 2009;142:268-270. [Medline: 19377165]
- 28. Schlundt DG, Johnson WG. Eating disorders: assessment and treatment. Boston: Allyn and Bacon; 1990.
- 29. Riva G. Virtual Reality vs. Virtual Body: The use of virtual environments in the treatment of body experience disturbances. CyberPsychology & Behavior 1998;1:129-137.
- 30. Menon ST. Psychological Empowerment: Definition, Measurement, and Validation. Canadian Journal of Behavioural Science 1999;31:161-164.
- Butters JW, Cash TF. Cognitive-behavioral treatment of women's body-image dissatisfaction. J Consult Clin Psychol 1987 Dec;55(6):889-897. [Medline: <u>2891736</u>]
- 32. Garner DM, Garfinkel PE. Intensive out-patient and residential treatment for bulimia. In: Handbook of treatment for eating disorders. New York: Guilford Press; 1997.
- 33. Smucker MR, Dancu C, Foa EB, Niederee JL. Imagery rescripting: A new treatment for survivors of childhood sexual abuse suffering from posttraumatic stress. Journal of Cognitive Psychotherapy 1995;9:3-17.
- Leuner H. Guided affective imagery (GAI). A method of intensive psychotherapy. Am J Psychother 1969 Jan;23(1):4-21. [Medline: <u>4180780</u>]
- 35. Garner DM. EDI-Symptom Checklist. Odessa, FL: PAR-Psychological Assessment Resources; 1991.
- 36. Riva G, Molinari E. Factor structure of the Italian version of the Body Satisfaction Scale: a multisample analysis. Percept Mot Skills 1998 Jun;86(3 Pt 1):1083-1088. [Medline: <u>9656310</u>]
- 37. Slade PD, Dewey ME, Newton T, Brodie D, Kiemle G. Development of the Body Satisfaction Scale (BSS). Psychology and Health 1990;4:213-226.
- Riva G, Molinari E. Replicated factor analysis of the Italian Version of the Body Image Avoidance Questionnaire. Percept Mot Skills 1998 Jun;86(3 Pt 1):1071-1074. [Medline: <u>9656309</u>]
- 39. Rosen JC, Srebnik D, Saltzberg E, Wendt S. Development of a Body Image Questionnaire. Psychological Assessment 1991;1:32-37.
- 40. Thompson MA, Gray JJ. Development and validation of a new body-image assessment scale. J Pers Assess 1995 Apr;64(2):258-269. [doi: 10.1207/s15327752jpa6402_6] [Medline: 7722852]
- 41. IBM. SPSS User Manual: Exact Tests. Chicago, IL: SPSS Inc; 2000.
- 42. Siegel S, Castellan NJ, Jr NJC. Nonparametric statistics for the behavioral sciences. New York: McGraw-Hill; 1988.
- 43. Wadden TA, Berkowitz RI, Womble LG, Sarwer DB, Phelan S, Cato RK, et al. Randomized trial of lifestyle modification and pharmacotherapy for obesity. N Engl J Med 2005 Nov 17;353(20):2111-2120. [doi: <u>10.1056/NEJMoa050156</u>] [Medline: <u>16291981</u>]
- 44. Wing RR, Tate DF, Gorin AA, Raynor HA, Fava JL. A self-regulation program for maintenance of weight loss. N Engl J Med 2006 Oct 12;355(15):1563-1571. [doi: <u>10.1056/NEJMoa061883</u>] [Medline: <u>17035649</u>]

- Salim A, Mackinnon A, Christensen H, Griffiths K. Comparison of data analysis strategies for intent-to-treat analysis in pre-test-post-test designs with substantial dropout rates. Psychiatry Res 2008 Sep 30;160(3):335-345. [doi: 10.1016/j.psychres.2007.08.005] [Medline: 18718673]
- 46. Rosen JC. Body image assessment and treatment in controlled studies of eating disorders. International Journal of Eating Disorders 1996;19:341-343.
- 47. Fairburn CG. Cognitive behavior therapy and eating disorders. New York: Guilford Press; 2008.
- 48. Spagnolli A, Gamberini L. A Place for Presence. Understanding the Human Involvement in Mediated Interactive Environments. PsychNology Journal 2005;3:6-15 [FREE Full text]
- Slater M, Perez-Marcos D, Ehrsson HH, Sanchez-Vives MV. Inducing illusory ownership of a virtual body. Front Neurosci 2009 Sep;3(2):214-220 [FREE Full text] [doi: 10.3389/neuro.01.029.2009] [Medline: 20011144]
- 50. Slater M, Spanlang B, Sanchez-Vives MV, Blanke O. First person experience of body transfer in virtual reality. PLoS One 2010;5(5):e10564 [FREE Full text] [doi: 10.1371/journal.pone.0010564] [Medline: 20485681]
- 51. Riva G. Modifications of body-image induced by virtual reality. Percept Mot Skills 1998 Feb;86(1):163-170. [Medline: 9530726]
- 52. Riva G. Virtual environment for body-image modification: Virtual reality system for the treatment of body image disturbances. Computers in Human Behavior 1998;14:477-490.
- Riva G, Bacchetta M, Cesa G, Conti S, Molinari E. Six-month follow-up of in-patient experiential cognitive therapy for binge eating disorders. Cyberpsychol Behav 2003 Jun;6(3):251-258. [doi: 10.1089/109493103322011533] [Medline: 12855080]
- 54. Riva G, Bacchetta M, Baruffi M, Rinaldi S, Molinari E. Virtual reality based experiential cognitive treatment of anorexia nervosa. J Behav Ther Exp Psychiatry 1999 Sep;30(3):221-230. [Medline: <u>10619546</u>]
- 55. Riva G, Bacchetta M, Cesa G, Conti S, Castelnuovo G, Mantovani F, et al. Is severe obesity a form of addiction? Rationale, clinical approach, and controlled clinical trial. Cyberpsychol Behav 2006 Aug;9(4):457-479. [doi: 10.1089/cpb.2006.9.457] [Medline: 16901250]
- 56. Riva G, Bacchetta M, Baruffi M, Rinaldi S, Vincelli F, Molinari E. Virtual reality based Experiential Cognitive Treatment of obesity and binge-eating disorders. Clinical Psychology and Psychotherapy 2000;7:209-219.
- 57. Ferrer-García M, Gutiérrez-Maldonado J. The use of virtual reality in the study, assessment, and treatment of body image in eating disorders and nonclinical samples: a review of the literature. Body Image 2012 Jan;9(1):1-11. [doi: 10.1016/j.bodyim.2011.10.001] [Medline: 22119329]
- 58. Riva G, Cárdenas-López G, Duran X, Torres-Villalobos GM, Gaggioli A. Virtual reality in the treatment of body image disturbances after bariatric surgery: a clinical case. Stud Health Technol Inform 2012;181:278-282. [Medline: 22954871]
- Eysenbach G, CONSORT-EHEALTH Group. CONSORT-EHEALTH: improving and standardizing evaluation reports of Web-based and mobile health interventions. J Med Internet Res 2011;13(4):e126 [FREE Full text] [doi: 10.2196/jmir.1923] [Medline: 22209829]

Abbreviations

ALH: allocentric lock hypothesis
BCF: baseline values carried forward
BED: binge eating disorders
BIAQ: Body Image Avoidance Questionnaire
BSS: Body Satisfaction Scale
CBT: cognitive behavioral therapy
CDRS: Contour Drawing Rating Scale
ECT: VR-enhanced cognitive behavior therapy
IP: integrated multimodal medically managed inpatient program
ITT: intention-to-treat
VR: virtual reality



Edited by G Eysenbach; submitted 15.11.12; peer-reviewed by V Cardi, J Guiterrez, P Bordnick, A Tal; comments to author 22.01.13; revised version received 13.03.13; accepted 12.04.13; published 12.06.13

<u>Please cite as:</u>

Cesa GL, Manzoni GM, Bacchetta M, Castelnuovo G, Conti S, Gaggioli A, Mantovani F, Molinari E, Cárdenas-López G, Riva G Virtual Reality for Enhancing the Cognitive Behavioral Treatment of Obesity With Binge Eating Disorder: Randomized Controlled Study With One-Year Follow-up J Med Internet Res 2013;15(6):e113 URL: http://www.jmir.org/2013/6/e113/ doi: 10.2196/jmir.2441 PMID: 23759286

©Gian Luca Cesa, Gian Mauro Manzoni, Monica Bacchetta, Gianluca Castelnuovo, Sara Conti, Andrea Gaggioli, Fabrizia Mantovani, Enrico Molinari, Georgina Cárdenas-López, Giuseppe Riva. Originally published in the Journal of Medical Internet Research (http://www.jmir.org), 12.06.2013. This is an open-access article distributed under the terms of the Creative Commons Attribution License (http://creativecommons.org/licenses/by/2.0/), which permits unrestricted use, distribution, and reproduction in any medium, provided the original work, first published in the Journal of Medical Internet Research, is properly cited. The complete bibliographic information, a link to the original publication on http://www.jmir.org/, as well as this copyright and license information must be included.

