Original Paper

Using Internet and Mobile Phone Technology to Deliver an Automated Physical Activity Program: Randomized Controlled Trial

Robert Hurling¹, PhD; Michael Catt¹, BSc; Marco De Boni¹, PhD; Bruce William Fairley², PhD; Tina Hurst¹, PhD; Peter Murray¹, CStat, MPhil; Alannah Richardson¹, PhD; Jaspreet Singh Sodhi², PhD

¹Unilever Corporate Research, Colworth, Bedford, UK

²Tessella Support Services PLC, Abingdon, Oxfordshire, UK

Corresponding Author: Robert Hurling, PhD Unilever Corporate Research Colworth, Bedford MK44 1LQ United Kingdom Tel: +44 1234 22 2992 Fax: +44 1234 24 8010 Email: bob.hurling@unilever.com

Abstract

Background: The Internet has potential as a medium for health behavior change programs, but no controlled studies have yet evaluated the impact of a fully automated physical activity intervention over several months with real-time objective feedback from a monitor.

Objective: The aim was to evaluate the impact of a physical activity program based on the Internet and mobile phone technology provided to individuals for 9 weeks.

Methods: A single-center, randomized, stratified controlled trial was conducted from September to December 2005 in Bedfordshire, United Kingdom, with 77 healthy adults whose mean age was 40.4 years (SD = 7.6) and mean body mass index was 26.3 (SD = 3.4). Participants were randomized to a test group that had access to an Internet and mobile phone–based physical activity program (n = 47) or to a control group (n = 30) that received no support. The test group received tailored solutions for perceived barriers, a schedule to plan weekly exercise sessions with mobile phone and email reminders, a message board to share their experiences with others, and feedback on their level of physical activity. Both groups were issued a wrist-worn accelerometer to monitor their level of physical activity; only the test group received real-time feedback via the Internet. The main outcome measures were accelerometer data and self-report of physical activity.

Results: At the end of the study period, the test group reported a significantly greater increase over baseline than did the control group for perceived control (P < .001) and intention/expectation to exercise (P < .001). Intent-to-treat analyses of both the accelerometer data (P = .02) and leisure time self-report data (P = .03) found a higher level of moderate physical activity in the test group. The average increase (over the control group) in accelerometer-measured moderate physical activity was 2 h 18 min per week. The test group also lost more percent body fat than the control group (test group: -2.18, SD = 0.59; control group: -0.17, SD = 0.81; P = .04).

Conclusions: A fully automated Internet and mobile phone–based motivation and action support system can significantly increase and maintain the level of physical activity in healthy adults.

(J Med Internet Res 2007;9(2):e7) doi: 10.2196/jmir.9.2.e7

KEYWORDS

Behavior change; Health behavior; Behavior therapy; Obesity prevention; Health promotion; Exercise; Cellular phone; Internet; Consumer health informatics; Randomized controlled trial

Introduction

Physical inactivity is a major concern for developed societies. It accounts for about 12% of all deaths [1] and is associated with debilitating conditions [2]. In contrast, physical activity has been linked to positive health outcomes [3] and general well-being [4].

Government organizations recognize physical activity, along with a healthy diet, as playing an important role in the prevention of obesity [5], with a recommended level of moderate physical activity for adults of at least 30 min on most days of the week [6,7], with high-risk individuals benefiting from tailored interventions [8]. Unfortunately, infrequent exercise participation is common [9], starting even within late adolescence [10].

Internet-based behavioral change interventions minimize face-to-face interaction, thereby increasing cost-effectiveness through greater accessibility [11]. Partially automated programs, in which advice from therapists is delivered via email, can help people change health behaviors [12,13], and fully automated telephone counseling systems have also increased self-reported physical activity [14]. However, no research has evaluated the effect of a fully automated Internet-based system, with real-time objective feedback, on physical activity over several months [15]. Longer term studies using pedometers often rely on self-report [16].

Internet-based physical activity websites differ in their level of interaction, from individually tailored assistance to general guidelines or advice [17]. While more interactive elements (such as emailing weekly lessons) improve the number of people achieving health-related behavior change goals [13], it is still the case that Internet- and email-based systems can fail to hold participant interest [18]. A comparison of similar systems with different levels of interactivity found that the more interactive system was better able to retain participants [19].

We have developed a fully automated Internet, email, and mobile phone system [19] based on a range of social psychological theories (Social Comparison [20], Decisional Balance [21], Elaboration Likelihood [22], and Goal [23]). We used a Bluetooth [24] connected wrist-worn accelerometer to measure physical activity and provide feedback to participants.

Our primary hypothesis was that a group provided with access to the Internet and a mobile phone–based physical activity program would maintain a higher level of physical activity over 9 weeks than a control group who wore physical activity monitors but received no feedback and had no access.

Methods

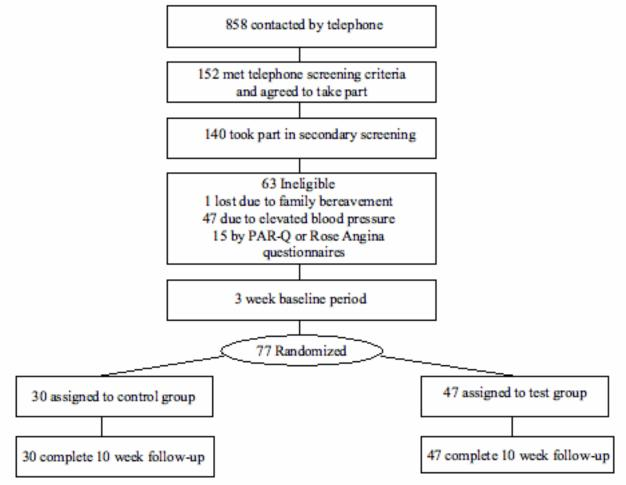
Participants

A total of 140 people were initially recruited via a market research recruitment agency and passed the telephone screening (Figure 1) with self-report eligibility criteria as follows: age 30 to 55 years; body mass index (BMI) 19 to 30 (calculated from reported height and weight); not vigorously active; not taking regular prescription medication; Internet and email access; mobile phone user; and not employed by Unilever.

All participants agreed not to take part in any other studies, were briefed on the study aims, and signed an informed consent form in accordance with the Declaration of Helsinki [25]. Participants scoring one or more items on the Physical Activity Readiness Questionnaire (PAR-Q) [26] or the Rose Angina Questionnaire [27] were not accepted into the study and were provided with a letter to seek medical advice from their general practice doctor. For example, exclusion criteria from these questionnaires included the following: a heart condition, pain in the chest when exercising, and a joint problem that might be aggravated by exercise. In total, 77 healthy adults (51 women, 26 men) between 30 and 55 years (mean = 40.4 years; SD = 7.6) with a mean BMI of 26.3 (SD = 3.4) took part in the study, all living within 50 km of the study center in Sharnbrook, Bedfordshire, United Kingdom.



Figure 1. Flow diagram of study participation



Design

The 77 participants came to the center and were issued a wrist-worn accelerometer and Bluetooth-compatible mobile phone (Nokia 6230, with their SIM card inserted). After 3 weeks of monitoring baseline physical activity, participants returned and were stratified by age, gender, and BMI and were randomly allocated to either the control (n = 30) or test group (n = 47). More participants were allocated to the test group in order to maximize information on use of the system. All participants received £30 for attending the initial screening at the center, £140 to cover mobile phone costs, and £290 at closeout.

Physical Activity Monitor

Although pedometers are low cost, they are typically attached to a waist band and therefore primarily record walking, making 24-hour monitoring more difficult. In contrast, accelerometry tools record a wider range of movement and have greater flexibility for body positioning, allowing for sustained monitoring even during sleep. Accelerometers have been widely used to monitor physical activity [28-30], both for school-age children [31] and adults [32].

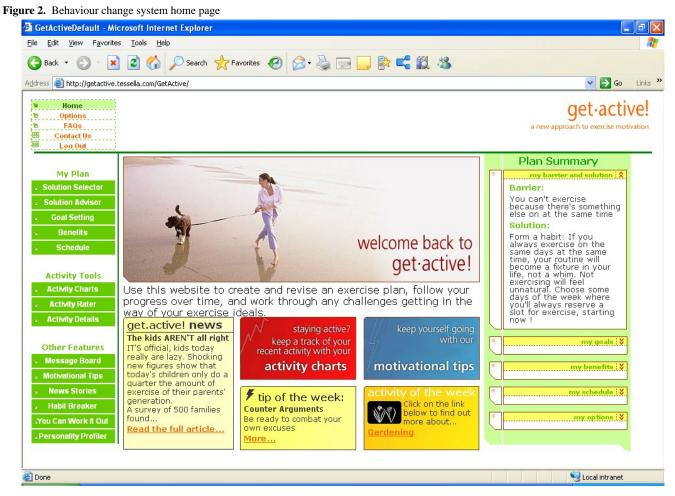
Together with a technology company [33], we developed a Bluetooth wrist-worn device (Bluetooth Actiwatch) containing a miniature uniaxial accelerometer unit recording all movement

over 0.05 g, excluding readings outside 3 to 11 Hz to eliminate gravitational artifacts. The signal was measured 32 times per second and digitally processed to integrate both the amount and duration of movement. Data were recorded with an epoch resolution of 2 min. The typical battery life was 6 months.

Behavior Change System

The Internet, email, and mobile phone behavior change system (Figure 2) was similar to that used in previous studies [19]. An introductory series of screens (Multimedia Appendix) helped test participants identify their perceived barriers to physical activity, offered solutions, and advised on appropriate wording for a commitment [34]. A weekly series of screens (see the Multimedia Appendix) asked the participants to report their exercise level during the last week, before providing constructive feedback on performance relative to their own target and the test group. The system included a weekly schedule (or diary) for planning physical activity sessions over the next 7 days (see the Multimedia Appendix), for which participants could choose to receive email and/or mobile phone reminders, an approach that has been effective in combination with implementation intentions [35]. The schedule included an automated "assessor" that provided feedback on the amount and type of physical activity being planned, advising a reduction in the case of participants planning to make very large increases compared with previous weeks.

Hurling et al

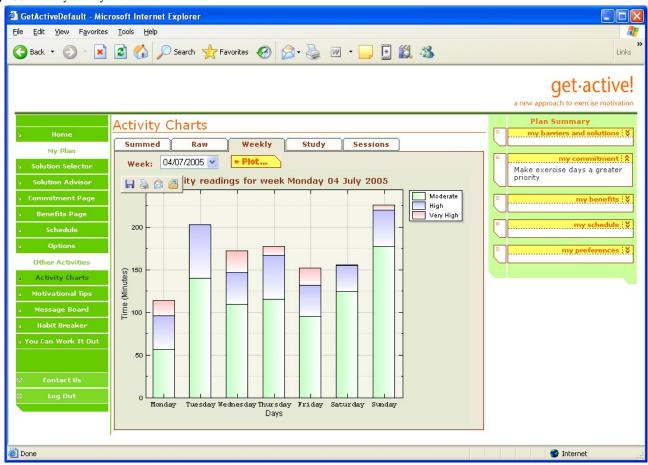


A text-based automated dialogue module helped participants identify their perceived barriers and offered tailored solutions (see the Multimedia Appendix). For example, for the barrier "You can't exercise because there's something else on at the same time," one of the solutions offered could be "Form a habit: If you always exercise on the same days at the same time, your routine will become a fixture in your life, not a whim. Not exercising will feel unnatural. Choose some days of the week where you'll always reserve a slot for exercise, starting now!" Solutions were tailored to the individual via an underlying matrix that contained a strength of association between each barrier and solution. The strength of association between solutions and barriers increased in line with the increase in the level of physical activity of participants who had previously selected them.

Participants were also encouraged to select three motivating benefits, for which email and/or mobile phone text messages were optional. There was a library of information on a range of different physical activities, from household duties to team sports, and a chat-room style message board. Charts displayed real-time output from their physical activity monitor in three bands, moderate, high, and very high, with summaries for that day, the week (Figure 3), and the total study period, including the test group average. Low-level activity was excluded from the charts to reduce background noise. The system provided motivational tips matched to each participant's current physical activity level. An automated dialogue therapy module helped people transform their rigid beliefs about exercise into more flexible, helpful beliefs [34,36]. The automated dialogue therapy module guided the participants through a series of steps, identifying a situation when a planned exercise was not carried out, identifying a "reason" the exercise was not carried out, explaining that this reason is actually a belief, and describing the difference between flexible and rigid (inflexible) beliefs, helping the participant create a more flexible belief to use next time he or she is in the same situation.



Figure 3. Weekly activity charts



Procedures

At the study center, participants received a full explanation about all procedures and were given an opportunity to ask questions. They were instructed to wear the Bluetooth Actiwatch on the wrist of their nondominant arm continuously for the following 12 weeks (3 weeks baseline and 9 weeks intervention). As the accelerometer was not fully waterproof, participants were asked to remove it when washing, bathing, or swimming. Following collection of 3 weeks of baseline data, the test group participants received a short demonstration of the Internet-based behavior change system; the control group also came to the center but only received verbal advice on recommended physical activity levels. The test group then had access to the Internet-based behavior change system for 9 weeks, whereas the control group had no access and received no feedback.

Dependent Measures

The primary dependent measure was change in moderate physical activity recorded by the longer version of the International Physical Activity Questionnaire (IPAQ) [37] and the wrist-worn accelerometer. Changes in weight, percent body fat (as measured by bioelectrical impedance scales [38]), height [39], and resting blood pressure [40,41] were secondary measures. All measures were taken before and after the 9-week intervention period in September and December 2005, respectively.

A set of cognitive items was developed specifically for the study, each scored against a 7-point numbered scale ranging

```
http://www.jmir.org/2007/2/e7/
```

RenderX

from "Strongly Disagree" to "Strongly Agree." The items to measure motivation were as follows: "I am very satisfied with my level of fitness," "I am very satisfied with my current level of motivation to exercise," "I consider myself to be very healthy," and "I am very happy about my general level of well-being" (Cronbach alpha = .89). The items to measure perceived control were "Exercise is too much effort" and "I feel in control of how much exercise I get" (Cronbach alpha = .63), and those measuring intention/expectation to exercise were "I intend to exercise for 30 minutes at least 3 times in the next week" and "I realistically expect that I will actually exercise for 30 minutes at least 3 times in the next week" (Cronbach alpha = .92). One item measured participant interest in using an Internet-based behavior change system: "I think an Internet-based motivation program could help people to take more exercise."

Participants also completed an exercise Skills and Knowledge Questionnaire that asked about skills used to increase physical activity [42]. Factor analysis indicated that participant responses fell into those related to their external environment (an external factor) and those related to internal motivation and confidence (an internal factor) [43]. The external factor items were "How confident are you that you know how to use prompts (reminders) to increase your physical activity," "How confident are you that you know how to use rewards to increase your physical activity," "How confident are you that you know how to get support from your family to increase your physical activity," and "How confident are you that you know how to get support from your

friends or colleagues to increase your physical activity" (Cronbach alpha = .89). The internal factor items were "How confident are you that you know how to set yourself achievable goals to increase your physical activity" and "How confident are you that you know how to make an action plan to increase your physical activity" (Cronbach alpha = .91).

Statistical Analyses

Three participants were found to have faulty Actiwatches and so were removed from all statistical analyses. IPAQ data were processed according to the Guidelines for Data Processing and Analysis of the International Physical Activity Questionnaire [44]. We used an analysis of covariance model for the posttreatment data with pretreatment as a baseline covariate. A square-root transformation was applied to the data to protect against non-normality.

Actiwatch data for contiguous periods of zero extending longer than 30 min were omitted, as were data for periods with > 5000 counts for longer than 10 min since both these conditions indicated temporary malfunctioning of the accelerometer. Only days that had at least 10 h of recorded data following these corrections were retained for analysis [45]; of the 6634 eligible days of data, 177 were dropped (less than 3%).

A Generalized Estimating Equation Model with log link and Poisson distribution was used to calculate the number of 2-min epochs spent within three metabolic equivalent (MET) ranges [46], corresponding to moderate intensity (MET level over 3 and up to 6), high intensity (MET level over 6 and up to 9), and very high intensity (MET level over 9) (personal communication, S Brage, MRC Epidemiology Unit, Strangeways Research Laboratories, Cambridge, UK, 2005), during each individual's waking day (identified from the 24-h Actiwatch data). Data points were only counted if they were part of a continuous bout of exercise of at least 10 min within the MET range. We corrected for baseline activity levels and week of study, but not for the length of day, as we were encouraging people to be more active, irrespective of the length of time they were awake. In order to represent the underlying signal, the data were smoothed using a moving average filter of width \pm 1 point. Modifying the width of the filter had little effect on the results of the analysis.

We focused on the difference in total time of nonsedentary physical activity between the two groups rather than the absolute amount of physical activity within each group, as estimates of the latter can vary by a factor of 10 depending on the threshold point used [47].

Participants were instructed to remove the accelerometer for swimming—an activity selected by 36% of the test group who logged on. Therefore, our accelerometer-based estimate of physical activity did not fully account for all exercise undertaken, potentially attenuating any differences observed between the test and control groups. Anthropometric measures at the end of the study were analyzed using normal analysis of covariance models with baseline prestudy values as covariate. All analysis was carried out using SAS, version 9.1.3 [48].

Results

A preliminary analysis showed that there were no differences between groups for baseline measures of age, weight, BMI, percent body fat, blood pressure, or initial level of physical activity, whether measured by the Actiwatch or IPAQ (Table 1).

 Table 1. Baseline characteristics of participants

Variable	Test Group [*] $(n = 47)$	Control Group [*] (n = 30)	P value [†]
Women (%)	64	70	.63
White ethnicity (%)	100	97	.39
Household broadband access (%)	29	22	.43
Age (years)	40.5 (7.1)	40.1 (7.7)	.97
Weight (kg)	75.1 (11.7)	73.9 (10.2)	.60
Height (cm)	166.3 (6.6)	165.2 (7.7)	.38
BMI	26.2 (2.8)	26.5 (4.1)	.68
Percent body fat (%)	30.2 (6.5)	31.0 (10.1)	.52
Blood pressure (mmHg) Systolic	119.8 (7.7)	118.2 (8.4)	.40
Blood pressure (mmHg) Diastolic	78.3 (5.7)	77.9 (6.1)	.82
Actiwatch accelerometer-measured time (epochs) spent above 3 and up to 6 METs during 3-week initiation period	228.0 (52.1)	214 .2 (53.1)	.11
Initial IPAQ self-report level of physical activity (MET mins)	4350 (3200)	3868 (2257)	.44

*Values are expressed as mean (SD) except for the first three variables.

[†]*P* value is the probability that the two groups differ.

Website Usage (Test Group Only)

More than 85% (mean = 86.4%, SD = 2.1) of test participants logged on each week during the first 4 weeks, decreasing to a plateau around 75% (mean = 76.1%, SD = 5.1) for the last 5 weeks. This level is lower than for partially automated behavior change systems [12] but higher than for other minimal-contact interventions [49,50].

The average number of log-ons per week was 2.9 (SD = 0.5), with short average duration of 7.5 min (SD = 0.9). The most frequently used components of the system were the activity charts (showing the accelerometer feedback data), the schedule (weekly exercise planner), and chat-room style message board. All components of the system were accessed by at least 33% of the participants during the intervention period. Typically, participants quickly formed an idiosyncratic preference for a few components of the system and then repeatedly used these throughout the intervention.

Comments on the message board indicated that participants found the system both educational and motivational, for example, "I am amazed looking at the graphs sometimes — I took my little fella to Bezerks in Northampton on Thursday

Table 2. Self-reported physical activity in test and control groups

morning and the graph went crazy with all the running around I did!"

The most popular (frequent) benefits of exercise were "Exercise will help me with weight loss" (n = 19), "I will have more energy" (n = 13), and "I will improve my muscle tone" (n = 11). The most commonly selected barriers to physical activity were time conflicts (n = 27), low motivation (n = 11), and procrastinating (n = 6).

Self-Reported Changes in Physical Activity

As shown in Table 2, an intent-to-treat analysis of (the square-root transformed) MET minutes per week found no significant difference, after adjusting for the baseline covariate, between the test group (mean = 12.0, SE = 3.1) and the control (mean = 4.0, SE = 4.1), with P = .12 (95% CI for the difference = -2.3-18.3). When considering only MET minutes per week within leisure time, the increase in the test group was significantly higher than the control. The reduction in weekly hours spent sitting in the test group was significantly different from the control. There was a similar trend when breaking the data down into weekday sitting and weekend sitting (Table 2).

Self-Reported Physical Activity Variable	Test Group [*] $(n = 47)$	Control Group [*] (n = 30)	P value [†]	95% CI for Difference
MET min/week				
Overall	12.0 (3.1)	4.0 (4.1)	.12	-2.3 to 18.3
Leisure time	4.1 (2.6)	-5.5 (3.5)	.03	0.8 to 18.3
Change in weekly hours spent sitting	Ş			
Overall	-5.9 (2.0)	1.4 (2.7)	.03	-14.0 to -0.5
Weekday	-5.2 (1.7)	-0.2 (2.3)	.08	-10.8 to 0.7
Weekend	-0.9 (0.6)	1.2 (0.8)	.04	-4.2 to -0.1

*Values expressed as mean (SD).

[†]*P* value is the probability that the two groups differ.

Accelerometer Data

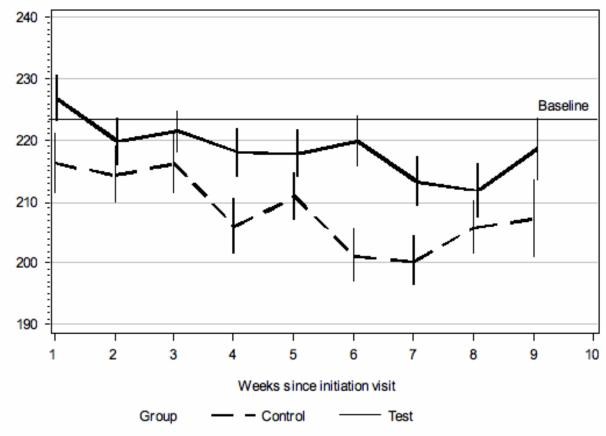
We collected 4811124 data points from study participants, which represented 94.1% of the total expected based on the first and last recorded points for each individual (5114431).

Average sleep times for the two groups were not significantly different (test group: 467 min, SD = 40; control group: 468 min, SD = 38; P = .92). There was a significant trend over the whole study period indicating more time spent in the 3 to 6 MET range (moderate physical activity, eg, brisk walking) for the test group (log scale mean = 5.39, SE = 0.01) versus the control group (log

scale mean = 5.34, SE = 0.01) with P = .02 (95% CI for the difference = 0.01-0.08). In the original units, this represents 218.5 epochs for the test group and 208.7 epochs for the control group, a difference of 19.7 min/day on average. The test group was consistently higher than the control group (in the moderate activity range) across all weeks of the study (Figure 4). Hence, the accelerometer data corroborated the significantly greater increase in physical activity self-reported by the test group. There was no significant difference between the groups in the ranges above 6 METs (log scale mean test group = 3.87, SE = 0.05; log scale mean control = 3.86, SE = 0.06; P = .94).



Figure 4. Accelerometer-measured mean number of 2-min epochs spent in moderate intensity MET range (above 3 and up to 6); error bars represent SE; baseline is 3-week average before start of intervention



Cognitive Measures

At the end of the study period, the test group reported a significantly greater increase over baseline than did the control group for the perceived control factor (mean change test group = +0.57; mean change control = -0.37; P < .001) and intention/expectation to exercise factor (mean change test group = +0.45; mean change control = -0.01; P < .001), but there was no significant difference in the motivational change factor (mean change test group = +0.11; mean change control = -0.02; P = .56). However, there were differences at the level of individual items within the factor. The test group rated themselves as more satisfied with their fitness (test mean = 3.94; control mean = 3.25; P = .047; final ratings corrected for baseline) and well-being (test mean = 5.04; control mean = 4.01; P = .007), a noteworthy result as changes in self-related measures of health have been related to objective health outcomes [51].

The Skills and Knowledge Questionnaire indicated that, after adjusting for baseline, the test group had a significantly higher sense of internal control (test mean = 7.24; control mean = 5.85; P = .003) and external control (test mean = 6.38; control mean = 5.33; P = .01) over exercise than did the control group at the end of the study period.

After the study period, the test group had a significantly greater interest in using an Internet-based behavior change system than the control group (test group = 4.92; control = 3.85; P < .001), indicating that test group participants had a positive experience.

http://www.jmir.org/2007/2/e7/

RenderX

Anthropometry

The difference between the change in the test group's BMI (mean change = -0.24, SE = 0.11) over the study period and that for the control group (mean change = 0.10, SE = 0.14) approached significance (P = .06; 95% CI = -0.02-0.70). The difference between the change in the test group's percent body fat (mean change = -2.18%, SE = 0.59) over the study period and that for the control group (mean change = -0.17%, SE = 0.81) was statistically significant (P = .04; 95% CI = 0.06-3.94). There was no significant change in either diastolic (mean change test = 0.69, SE = 1.14; control = 0.73, SE = 1.49; P = .98) or systolic (mean change test = 0.13, SE = 1.33; control = 0.41, SE = 1.71; P = .90) blood pressure.

Discussion

Increasing physical activity in the general population has an important role in the prevention of obesity and associated health problems [15,52]. We have shown that physical activity can be increased via a fully automated Internet-based behavior change system. The capture of real-time accelerometer data over 9 weeks while participants went about their everyday lives is in itself advancement for the field. Due to the use of Bluetooth technology, we were able to promptly detect and resolve most malfunctions in the accelerometers, resulting in extremely low data loss (< 10%). Access to the system was encouraging, with more than 70% of participants continuing to log on at least twice a week for all 9 weeks of the study. We attribute this to the interactive nature of the system we have developed [19]. It is

essential that automated systems engage people in order for the behavior change program to have an impact [53]. As we only compared our system with a control group who received verbal advice, we cannot conclude that it would be superior to other interventions [54].

Although we observed an increase in accelerometer-measured physical activity for the test group over the control group, our analysis was limited by its uniaxial nature; future studies could employ a triaxial accelerometer so that greater differentiation of physical activity types can be achieved [55]. Also, since our accelerometers were only splash-proof, we were not able to capture physical activity for water sports.

The difference between the test and control group accelerometer-measured physical activity was apparent for most of the 9-week intervention (see Figure 4). The control group began at the same level as the test group but then decreased to a greater extent. It is likely that both test and control groups had initially higher levels of physical activity than their norm, due to awareness of being monitored and/or completing the questionnaires [56]. This suggests that the Internet-based behavior change system enabled the test group to maintain their elevated level of physical activity. The size of the difference in physical activity between the two groups is considerable; an increase of 2 h 18 min per week represents 92% of the recommended [6] 2 h 30 min, although further work is required to clarify how absolute continuous accelerometry measurements relate to the 30 min/day government recommendation.

In line with the Theory of Planned Behavior [57], which has been widely applied to a range of health behaviors [58], we found that the more physically active test group also reported a greater perceived control over their exercise behavior and greater intention/expectation to exercise. The test group level of motivation was not significantly different from the control, indicating that the intervention primarily influenced volitional aspects of behavior [23]. Unmotivated groups may require additional modules encouraging them to engage in the target behavior [59,60].

It was clear from the verbatim comments posted by participants on the message board that the accelerometer-based activity charts acted as educational information, allowing them to link periods of high physical activity to events in their everyday life. Indeed, everyday physical activities such as walking are considered to have the greatest potential for increasing overall activity levels of a sedentary population [61], and greater awareness of personal activity levels may lead to more positive intentions [62,63]. Unfortunately, a deficiency of our study is that we did not collect sufficient qualitative data to make a thorough analysis of how participants perceived the system.

In line with other research [64,65], we found BMI a less sensitive measure for physical activity interventions. However, the test group lost significantly more percent body fat in comparison to the control group, indicating that the increased physical activity may have led to greater muscle mass. An Internet-based behavior change system that improved diet as well as increasing physical activity may lead to more substantial losses of body fat and reduced BMI [66].

Most participants selected from a relatively small set of barriers and were motivated by similar benefits, as has been reported by other researchers [67]. Further work is required to explore how other groups of potential users react to the system and whether greater personalization is required [68].

Based on a range of behavior change principles taken from the literature [20,23,69], we included many different processes within our system, and so it is hard to determine which where the most effective in helping participants to change their behavior. The most popular parts of the system were the activity charts (showing the accelerometer feedback), schedule (weekly exercise planner), and chat-room style message board. The activity charts provided participants with feedback on their performance, which may have increased awareness and acted as a motivational spur for change, in line with Goal Theory [23]. The schedule can be considered a tool for making highly specific implementation intentions, which other research has shown to be an effective intervention for behavior change [59]. The message board could be considered a modern day representation of subjective norm (social pressure), as described within the Theory of Planned Behavior [57]. However, popularity (in terms of frequency of use) does not necessarily imply greater efficacy for behavior change. It is also notable that all parts of the system were used by at least one third of participants; it may be the case that each individual requires an idiosyncratic selection of support tools to achieve behavior change such that no one tool can be universally considered the most influential. Further work is required to determine how parts of the system interact to impact individual behavior change and how to optimize the exposure period; 9 weeks may not be necessary [70].

In summary, we found that participants with access to a fully automated behavior change system engaged in, on average, 2 h 18 min more physical activity per week than those with no access.

Acknowledgments

Jaspreet Singh Sodhi had full access to all of the data and takes responsibility for the integrity of the data and the accuracy of the data analysis.

Conflicts of Interest

None declared.

Multimedia Appendix

Screenshots of the behaviour change system (ppt) [PPT file (MS Powerpoint), 980 KB-]

```
http://www.jmir.org/2007/2/e7/
```

References

- Murray CJ, Lopez AD. Evidence-based health policy--lessons from the Global Burden of Disease Study. Science 1996 Nov 1;274(5288):740-743. [Medline: <u>8966556</u>] [doi: <u>10.1126/science.274.5288.740</u>]
- 2. Kristensen T, Kornitzer M, Alfredsson L. Social factors, work, stress and cardiovascular disease prevention in the European Union. Brussels, Belgium: European Heart Network; 1998.
- 3. Dytell RS, Trent LK, Conway TL. A causal analysis of interrelationships among exercise, physical fitness, and well-being in the U.S. Navy personnel. Report No. 91-27. San Diego, CA: US Naval Health Research Center; 1991.
- Wielenga RP, Erdman RA, Huisveld IA, Bol E, Dunselman PH, Baselier MR, et al. Effect of exercise training on quality of life in patients with chronic heart failure. J Psychosom Res 1998 Nov;45(5):459-464. [Medline: <u>9835240</u>] [doi: <u>10.1016/S0022-3999(97)00309-7</u>]
- 5. ; National Center for Health Statistics. Health, 2005, United States, with chart book on trends in the health of Americans. Hyattsville, MD: National Center for Health Statistics; 2006.
- 6. ; US Department of Health and Human Services, Centers for Disease Control and Prevention. Physical activity and health: a report of the Surgeon General . CDC. Atlanta, GA; 1996. URL: <u>http://www.cdc.gov/nccdphp/sgr/pdf/sgrfull.pdf</u> [accessed 2007 Apr 27] [WebCite Cache ID 50QYBuKvC]
- ; US Department of Health and Human Services and US Department of Agriculture. Dietary Guidelines for Americans 2005. HealthierUS.gov. URL: <u>http://www.healthierus.gov/dietaryguidelines/dga2005/document/pdf/DGA2005.pdf</u> [accessed 2005 Mar 3] [WebCite Cache ID 5OAdK29Ez]
- Sallis JF, Bauman A, Pratt M. Environmental and policy interventions to promote physical activity. Am J Prev Med 1998 Nov;15(4):379-397. [Medline: <u>9838979</u>] [doi: <u>10.1016/S0749-3797(98)00076-2</u>]
- Crespo CJ, Keteyian SJ, Heath GW, Sempos CT. Leisure-time physical activity among US adults. Results from the Third National Health and Nutrition Examination Survey. Arch Intern Med 1996 Jan 8;156(1):93-98. [Medline: <u>8526703</u>] [doi: <u>10.1001/archinte.156.1.93</u>]
- Pate RR, Baranowski T, Dowda M, Trost SG. Tracking of physical activity in children. Med Sci Sport Exerc 1996;28(1):92-96. [doi: <u>10.1097/00005768-199601000-00019</u>]
- Atkinson NL, Gold RS. The promise and challenge of eHealth interventions. Am J Health Behav 2002;26(6):494-503. [Medline: <u>12437024</u>]
- 12. Tate DF, Wing RR, Winett RA. Using Internet technology to deliver a behavioral weight loss program. JAMA 2001 Mar 7;285(9):1172-1177 [FREE Full text] [Medline: <u>11231746</u>] [doi: <u>10.1001/jama.285.9.1172</u>]
- Tate DF, Jackvony EH, Wing RR. Effects of Internet behavioral counseling on weight loss in adults at risk for type 2 diabetes: a randomized trial. JAMA 2003 Apr 9;289(14):1833-1836 [FREE Full text] [Medline: <u>12684363</u>] [doi: <u>10.1001/jama.289.14.1833</u>]
- Pinto BM, Friedman R, Marcus BH, Kelley H, Tennstedt S, Gillman MW. Effects of a computer-based, telephone-counseling system on physical activity. Am J Prev Med 2002 Aug;23(2):113-120. [Medline: <u>12121799</u>] [doi: <u>10.1016/S0749-3797(02)00441-5</u>]
- Yoshioka M, Ayabe M, Yahiro T, Higuchi H, Higaki Y, St-Amand J, et al. Long-period accelerometer monitoring shows the role of physical activity in overweight and obesity. Int J Obes (Lond) 2005 May;29(5):502-508. [Medline: <u>15672105</u>] [doi: <u>10.1038/sj.ijo.0802891</u>]
- 16. Tudor-Locke C, Bassett DR, Swartz AM, Strath SJ, Parr BB, Reis JP, et al. A preliminary study of one year of pedometer self-monitoring. Ann Behav Med 2004 Dec;28(3):158-162. [Medline: <u>15576253</u>] [doi: <u>10.1207/s15324796abm2803_3</u>]
- Doshi A, Patrick K, Sallis JF, Calfas K. Evaluation of physical activity web sites for use of behavior change theories. Ann Behav Med 2003;25(2):105-111. [Medline: <u>12704012</u>] [doi: <u>10.1207/S15324796ABM2502_06</u>]
- Lenert L, Muñoz RF, Stoddard J, Delucchi K, Bansod A, Skoczen S, et al. Design and pilot evaluation of an internet smoking cessation program. J Am Med Inform Assoc 2003;10(1):16-20 [FREE Full text] [Medline: <u>12509354</u>] [doi: <u>10.1197/jamia.M1128</u>]
- 19. Hurling R, Fairley BW, Dias MB. Internet-based exercise interventions: are more interactive designs better? Psychol Health 2006;21(6):757-772. [doi: 10.1080/14768320600603257]
- 20. Festinger L. A theory of social comparison processes. Human Relat 1954;7(2):117-140. [doi: 10.1177/001872675400700202]
- 21. Janis I, Mann L. Decision making: a psychological analysis of conflict, choice and commitment. New York: Free Press; 1977.
- 22. Petty RE, Cacioppo JT. The Elaboration Likelihood Model of Persuasion. New York: Academic Press; 1986.
- 23. Gollwitzer PM. Goal achievement: the role of intentions. Eur Rev of Soc Psychol 1993;4:141-185.
- 24. Bluetooth.com. URL: http://www.bluetooth.com/bluetooth/ [accessed 2006 Jun 20] [WebCite Cache ID 5OAdOQQC7]
- 25. ; World Medical Association. Declaration of Helsinki: Ethical principles for medical research involving human subjects. World Medical Association. 1996. URL: <u>http://www.wma.net/e/policy/pdf/17c.pdf</u>
- 26. ; Canadian Society for Exercise Physiology. PAR-Q & you. CSEP. Ottawa, Ontario: Minister of Public Works and Government Services; 2002. URL: <u>http://www.csep.ca/communities/c574/files/hidden/pdfs/par-q.pdf</u>

- 27. Cook DG, Shaper AG, MacFarlane PW. Using the WHO (Rose) angina questionnaire in cardiovascular epidemiology. Int J Epidemiol 1989 Sep;18(3):607-613. [Medline: <u>2807664</u>] [doi: <u>10.1093/ije/18.3.607</u>]
- Mathie MJ, Celler BG, Lovell NH, Coster ACF. Classification of basic daily movements using a triaxial accelerometer. Med Biol Eng Comput 2004 Sep;42(5):679-687. [Medline: <u>15503970</u>] [doi: <u>10.1007/BF02347551</u>]
- 29. Bouten CV, Koekkoek KT, Verduin M, Kodde R, Janssen JD. A triaxial accelerometer and portable data processing unit for the assessment of daily physical activity. IEEE Trans Biomed Eng 1997 Mar;44(3):136-147. [Medline: 9216127] [doi: 10.1109/10.554760]
- 30. Chen KY, Bassett DR. The technology of accelerometry-based activity monitors: current and future. Med Sci Sports Exerc 2005 Nov;37(11 Suppl):S490-S500. [Medline: <u>16294112</u>]
- 31. Puyau MR, Adolph AL, Vohra FA, Zakeri I, Butte NF. Prediction of activity energy expenditure using accelerometers in children. Med Sci Sports Exerc 2004 Sep;36(9):1625-1631. [Medline: <u>15354047</u>]
- 32. Kumahara H, Schutz Y, Ayabe M, Yoshioka M, Yoshitake Y, Shindo M, et al. The use of uniaxial accelerometry for the assessment of physical-activity-related energy expenditure: a validation study against whole-body indirect calorimetry. Br J Nutr 2004 Feb;91(2):235-243. [Medline: <u>14756909</u>] [doi: <u>10.1079/BJN20031033</u>]
- 33. Cambridge Neurotechnology Ltd home page. URL: <u>http://www.camntech.com/bibl.html</u> [accessed 2007 Apr 3] [WebCite Cache ID 5OAdTTSHs]
- 34. De Boni M, Hurling R, Hunt DL. Recognizing well-formed implementation intentions in a computer-based health improvement system. In: Proceedings of the IADIS International Conference on Applied Computing. San Sebastian, Spain: IADIS; 2006.
- 35. Prestwich A, Perugini M, Hurling R. Can text messages strengthen the effects of implementation intentions on exercise? In: BPS Division of Health Psychology Annual Conference; September 13-15. University of Essex, UK: BPS; 2006.
- De Boni M, Hurling R, Dryden W. A rational-emotive behavior therapy-based automated dialogue system for exercise behavior change. In: Proceedings of the IADIS International Conference WWW/Internet; October 19-22. Lisbon, Portugal: IADIS; 2005.
- Craig CL, Marshall AL, Sjöström M, Bauman AE, Booth ML, Ainsworth BE, et al. International physical activity questionnaire: 12-country reliability and validity. Med Sci Sports Exerc 2003 Aug;35(8):1381-1395. [Medline: <u>12900694</u>] [doi: <u>10.1249/01.MSS.0000078924.61453.FB</u>]
- 38. Body Composition Analyzer Model BF-350. Tanita Ltd, UK. Tanita Ltd, UK. URL: <u>http://www.tanita.com/</u> ProfessionalManuals/BF-350%20manual.pdf[WebCite Cache ID 50WGizYSf]
- 39. Leicester Height Measure. Seca Ltd, UK. URL: <u>http://www.medisave.co.uk/seca-leicester-portable-height-measure-p-1368.</u> <u>html[WebCite Cache ID 50WQQrrls]</u>
- 40. Boso Medicus Prestige. Bosch & Sohn, Germany. URL: <u>http://www.boso.de/uploads/media/medic_prest.pdf[WebCite</u> Cache ID 50WHSP9g3]
- 41. Whitworth JA, Chalmers J. World health organisation-international society of hypertension (WHO/ISH) hypertension guidelines. Clin Exp Hypertens 2004;26(7-8):747-752. [Medline: <u>15702630</u>] [doi: <u>10.1081/CEH-200032152</u>]
- 42. Williams K, Prevost AT, Griffin S, Hardeman W, Hollingworth W, Spiegelhalter D, et al. The ProActive trial protocol a randomised controlled trial of the efficacy of a family-based, domiciliary intervention programme to increase physical activity among individuals at high risk of diabetes [ISRCTN61323766]. BMC Public Health 2004 Oct 18;4(1):48 [FREE Full text] [Medline: 15491494] [doi: 10.1186/1471-2458-4-48]
- 43. Markland D, Tobin V. A Modification to the Behavioural Regulation in Exercise Questionnaire to Include an Assessment of Amotivation. J Sport Exer Psychol 2004;26:191-196.
- 44. International Physical Activity Questionnaire. Karolinska Institute. URL: <u>http://www.ipaq.ki.se</u> [accessed 2007 Apr 3]
- 45. Ekelund U, Sardinha LB, Anderssen SA, Harro M, Franks PW, Brage S, et al. Associations between objectively assessed physical activity and indicators of body fatness in 9- to 10-y-old European children: a population-based study from 4 distinct regions in Europe (the European Youth Heart Study). Am J Clin Nutr 2004 Sep;80(3):584-590 [FREE Full text] [Medline: 15321796]
- 46. Ainsworth BE, Haskell WL, Leon AS, Jacobs DR, Montoye HJ, Sallis JF, et al. Compendium of physical activities: classification of energy costs of human physical activities. Med Sci Sports Exerc 1993 Jan;25(1):71-80. [Medline: <u>8292105</u>] [doi: <u>10.1249/00005768-199301000-00011</u>]
- 47. Ainsworth BE, Strath SJ, Swartz AM, O'Brien WL, Thompson RW, Jones DA, et al; Bassett DRJr. Comparison of three methods for measuring the time spent in physical activity. Med Sci Sports Exerc 2000;32(9).
- 48. SAS version 9.1.3. SAS Institute. Cary, NC, USA. .
- 49. Miller WC, Eggert KE, Wallace JP, Lindeman AK, Jastremski C. Successful weight loss in a self-taught, self-administered program. Int J Sports Med 1993 Oct;14(7):401-405. [Medline: <u>8244607</u>]
- 50. Klem ML, Klesges RC. Competition in a minimum-contact weight loss program. J Consult Clin Psychol 1998;56:142-144.
- 51. Franks P, Gold MR, Fiscella K. Sociodemographics, self-rated health, and mortality in the US. Soc Sci Med 2003 Jun;56(12):2505-2514. [Medline: <u>12742613</u>] [doi: <u>10.1016/S0277-9536(02)00281-2</u>]

- 52. Brown DW, Balluz LS, Heath GW, Moriarty DG, Ford ES, Giles WH, et al. Associations between recommended levels of physical activity and health-related quality of life. Findings from the 2001 Behavioral Risk Factor Surveillance System (BRFSS) survey. Prev Med 2003 Nov;37(5):520-528. [Medline: <u>14572437</u>] [doi: <u>10.1016/S0091-7435(03)00179-8</u>]
- 53. Fogg BJ. Persuasive Technology. San Francisco: Morgan Kaufmann; 2002.
- 54. Womble LG, Wadden TA, Mcguckin BG, Sargent SL, Rothman RA, Krauthamer-ewing ES. A randomized controlled trial of a commercial internet weight loss program. Obes Res 2004 Jun;12(6):1011-1018 [FREE Full text] [Medline: 15229342]
- 55. Plasqui G, Joosen AMCP, Kester AD, Goris AHC, Westerterp KR. Measuring free-living energy expenditure and physical activity with triaxial accelerometry. Obes Res 2005 Aug;13(8):1363-1369 [FREE Full text] [Medline: <u>16129718</u>]
- 56. Williams P, Fitzsimons GJ, Block G. When consumers do not recognize benign intention questions as persuasion attempts. J Consum Res 2004;31(3):540-550. [doi: <u>10.1086/425088</u>]
- 57. Ajzen I. The theory of planned behavior. Organ Behav Human Decis Process 1991;50(2):179-211. [doi: 10.1016/0749-5978(91)90020-T]
- 58. Conner M, Sparks P. Theory of planned behavior and health behavior. In: Conner M, Norman P, editors. Predicting Health Behavior, p. 121-162. Buckingham, UK: Open University Press; 1996.
- 59. Prestwich AJ, Lawton RJ, Conner MT. The use of implementation intentions and the decision balance sheet in promoting exercise behaviour. Psychol Health 2003;18(6):707-721. [doi: 10.1080/08870440310001594493]
- 60. Prestwich AJ. Motivational and volitional interventions in exercise promotion: is two better than one? Health Psychol Update 2003;12(2):13-15.
- 61. Hillsdon M, Thorogood M. A systematic review of physical activity promotion strategies. Br J Sports Med 1996 Jun;30(2):84-89. [Medline: <u>8799589</u>]
- Ronda G, Van Assema P, Brug J. Stages of change, psychological factors and awareness of physical activity levels in The Netherlands. Health Promot Int 2001 Dec;16(4):305-314 [FREE Full text] [Medline: <u>11733449</u>] [doi: <u>10.1093/heapro/16.4.305</u>]
- 63. Conn VS, Valentine JC, Cooper HM. Interventions to increase physical activity among aging adults: a meta-analysis. Ann Behav Med 2002;24(3):190-200. [Medline: <u>12173676</u>] [doi: <u>10.1207/S15324796ABM2403_04</u>]
- 64. Blair SN. Methods for voluntary weight loss and control: national institutes of health technology assessment conference: evidence for success of exercise in weight loss and control. Ann Intern Med 1993;119:702-706.
- 65. Ross R, Janssen I, Dawson J, Kungl AM, Kuk JL, Wong SL, et al. Exercise-induced reduction in obesity and insulin resistance in women: a randomized controlled trial. Obes Res 2004 May;12(5):789-798 [FREE Full text] [Medline: 15166299]
- 66. Garrow JS, Summerbell CD. Meta-analysis: effect of exercise, with or without dieting, on the body composition of overweight subjects. Eur J Clin Nutr 1995 Jan;49(1):1-10. [Medline: 7713045]
- 67. Sechrist KR, Walker SN, Pender NJ. Development and psychometric evaluation of the exercise benefits/barriers scale. Res Nurs Health 1987 Dec;10(6):357-365. [Medline: <u>3423307</u>] [doi: <u>10.1002/nur.4770100603</u>]
- Cassell MM, Jackson C, Cheuvront B. Health communication on the Internet: an effective channel for health behavior change? J Health Commun 1998;3(1):71-79. [Medline: <u>10947375</u>] [doi: <u>10.1080/108107398127517</u>]
- 69. Skinner BF. Contingencies of reinforcement: a theoretical analysis. New York: Appleton-Century-Crofts; 1969.
- Dishman RK, Buckworth J. Increasing physical activity: a quantitative synthesis. Med Sci Sports Exerc 1996 Jun;28(6):706-719. [Medline: <u>8784759</u>]

Abbreviations

BMI: body mass index **IPAQ:** International Physical Activity Questionnaire **MET:** metabolic equivalent

submitted 18.02.07; peer-reviewed by A Dey, S Johnston, L Barkhuus; comments to author 25.02.07; revised version received 16.03.07; accepted 30.03.07; published 27.04.07

<u>Please cite as:</u> Hurling R, Catt M, De Boni M, Fairley BW, Hurst T, Murray P, Richardson A, Sodhi JS Using Internet and Mobile Phone Technology to Deliver an Automated Physical Activity Program: Randomized Controlled Trial J Med Internet Res 2007;9(2):e7 URL: <u>http://www.jmir.org/2007/2/e7/</u> doi: <u>10.2196/jmir.9.2.e7</u> PMID: <u>17478409</u>



© Robert Hurling, Michael Catt, Marco De Boni, Bruce William Fairley, Tina Hurst, Peter Murray, Alannah Richardson, Jaspreet Singh Sodhi. Originally published in the Journal of Medical Internet Research (http://www.jmir.org, 27.04.2007). Except where otherwise noted, articles published in the Journal of Medical Internet Research are distributed under the terms of the Creative Commons Attribution License (http://www.creativecommons.org/licenses/by/2.0/), which permits unrestricted use, distribution, and reproduction in any medium, provided the original work is properly cited, including full bibliographic details and the URL (see "please cite as" above), and this statement is included.